()

# **UNITED STATES** SECURITIES AND EXCHANGE COMMISSION

**WASHINGTON, DC 20549** 

# Form 10-K

ANNUAL REPORT PURSUANT TO SECTION 13 OR 15(d) OF THE SECURITIES EXCHANGE ACT OF 1934 (X) For the fiscal year ended December 31, 2017

TRANSITION REPORT PURSUANT TO SECTION 13 OR 15(d) OF THE SECURITIES EXCHANGE ACT OF 1934

Commission file number: 1-13105



(Exact name of registrant as specified in its charter)

<u>Delaware</u> (State or other jurisdiction of incorporation or organization)

43-0921172 (I.R.S. Employer Identification Number)

63141

(Zip code)

One CityPlace Drive, Ste. 300, St. Louis, Missouri

(Address of principal executive offices)

Registrant's telephone number, including area code: (314) 994-2700

Securities registered pursuant to Section 12(b) of the Act:

Title of Each Class Common Stock, \$.01 par value Name of Each Exchange on Which Registered

New York Stock Exchange

Securities registered pursuant to Section 12(g) of the Act: None

Indicate by check mark if the registrant is a well-known seasoned issuer, as defined in Rule 405 of the Securities Act. Yes x No  $\Box$ 

Indicate by check mark if the registrant is not required to file reports pursuant to Section 13 or Section 15(d) of the Act. Yes □ No x

Indicate by check mark whether the registrant: (1) has filed all reports required to be filed by Section 13 or 15(d) of the Securities Exchange Act of 1934 during the preceding 12 months (or for such shorter period that the registrant was required to file such reports), and (2) has been subject to such filing requirements for the past 90 days. Yes x No 🗆

Indicate by check mark whether the registrant has submitted electronically and posted on its corporate Web site, if any, every Interactive Data File required to be submitted and posted pursuant to Rule 405 of Regulation S-T (232.405 of this chapter) during the preceding 12 months (or for such shorter period that the registrant was required to submit and post such filed). Yes x No $\square$ 

Indicate by check mark if disclosure of delinquent filers pursuant to Item 405 of Regulation S-K (229.405 of this chapter) is not contained herein, and will not be contained, to the best of registrant's knowledge, in definitive proxy or information statements incorporated by reference in Part III of this Form 10-K or any amendment to this Form 10-K. x

# **Table of Contents** Indicate by check mark whether the registrant is a large accelerated filer, an accelerated filer, a non-accelerated filer, smaller reporting company, or an emerging growth company. See the definitions of "large accelerated filer," "accelerated filer," "smaller reporting company," and "emerging growth company" in Rule 12b-2 of the Exchange Non-accelerated filer $\square$ Large accelerated filer x Accelerated filer $\square$ (Do not check if a smaller reporting company) Smaller reporting company $\square$ Emerging growth company $\square$ If an emerging growth company, indicate by check mark if the registrant has elected not to use the extended transition period for complying with any new or revised financial accounting standards provided pursuant to Section 13(a) of the Securities Act. $\Box$ Indicate by check mark whether the registrant is a shell company (as defined in Rule 12b-2 of the Exchange Act). Yes $\square$ No x The aggregate market value of the voting stock held by non-affiliates of the registrant (excluding outstanding shares beneficially owned by directors, officers, other affiliates and treasury shares) as of **June 30, 2017** was approximately \$1.7 billion. Indicate by check mark whether the registrant has filed all documents and reports required to be filed by Section 12, 13 or 15(d) of the Securities Exchange Act of 1934 subsequent to the distribution of securities under a plan confirmed by a court. Yes x No $\Box$ At February 16, 2018 there were 20,986,812 shares of the registrant's common stock outstanding.

# DOCUMENTS INCORPORATED BY REFERENCE

Portions of the registrant's definitive proxy statement to be filed with the Securities and Exchange Commission in connection with the 2018 annual stockholders' meeting are incorporated by reference into Part III of this Form 10-K.

# TABLE OF CONTENTS

		Page
PART I		
<u>ITEM 1.</u>	<u>Business</u>	<u>6</u>
ITEM 1A.	Risk Factors	<u>33</u>
ITEM 1B.	<u>Unresolved Staff Comments</u>	<u>44</u>
<u>ITEM 2.</u>	<u>Properties</u>	<u>45</u>
<u>ITEM 3.</u>	<u>Legal Proceedings</u>	<u>48</u>
<u>ITEM 4.</u>	Mine Safety Disclosures	<u>48</u>
PART II		
<u>ITEM 5.</u>	Market for Registrant's Common Equity, Related Stockholder Matters and Issuer Purchases of Equity Securities	<u>49</u>
<u>ITEM 6.</u>	Selected Financial Data	<u>52</u>
<u>ITEM 7.</u>	Management's Discussion and Analysis of Financial Condition and Results of Operations	<u>53</u>
<u>ITEM 7A.</u>	Quantitative and Qualitative Disclosures About Market Risk	<u>76</u>
<u>ITEM 8.</u>	Financial Statements and Supplementary Data	<u>77</u>
<u>ITEM 9.</u>	Changes In and Disagreements with Accountants on Accounting and Financial Disclosure	<u>77</u>
<u>ITEM 9A.</u>	Controls and Procedures	<u>77</u>
ITEM 9B.	Other Information	<u>77</u>
PART III		
<u>ITEM 10.</u>	<u>Directors, Executive Officers and Corporate Governance</u>	<u>78</u>
<u>ITEM 11.</u>	Executive Compensation	<u>78</u>
<u>ITEM 12.</u>	Security Ownership of Certain Beneficial Owners and Management and Related Stockholder Matter	<u>78</u>
<u>ITEM 13.</u>	Certain Relationships and Related Transactions, and Director Independence	<u>78</u>
<u>ITEM 14.</u>	Principal Accounting Fees and Services	<u>78</u>
PART IV		
<u>ITEM 15.</u>	Exhibits and Financial Statement Schedules	<u>79</u>
<u>ITEM 16.</u>	Form 10-K Summary	<u>79</u>

3

If you are not familiar with any of the mining terms used in this report, we have provided explanations of many of them under the caption "Glossary of Selected Mining Terms" on page 31 of this report. Unless the context otherwise requires, all references in this report to "Arch," "we," "us," or "our" are to Arch Coal, Inc. and its subsidiaries.

# CAUTIONARY STATEMENTS REGARDING FORWARD-LOOKING INFORMATION

This report contains forward-looking statements, within the meaning of Section 27A of the Securities Act of 1933, as amended, and Section 21E of the Securities Exchange Act of 1934, as amended, such as our expected future business and financial performance, and are intended to come within the safe harbor protections provided by those sections. The words "anticipates," "believes," "could," "estimates," "expects," "intends," "may," "plans," "predicts," "projects," "seeks," "should," "will" or other comparable words and phrases identify forward-looking statements, which speak only as of the date of this report. Forward-looking statements by their nature address matters that are, to different degrees, uncertain. Actual results may vary significantly from those anticipated due to many factors, including:

- our recent emergence from Chapter 11 bankruptcy protection;
- market demand for coal and electricity;
- · geologic conditions, weather and other inherent risks of coal mining that are beyond our control;
- · competition, both within our industry and with producers of competing energy sources;
- excess production and production capacity;
- our ability to acquire or develop coal reserves in an economically feasible manner;
- inaccuracies in our estimates of our coal reserves;
- availability and price of mining and other industrial supplies;
- availability of skilled employees and other workforce factors;
- disruptions in the quantities of coal produced by our contract mine operators;
- our ability to collect payments from our customers;
- · defects in title or the loss of a leasehold interest;
- railroad, barge, truck and other transportation performance and costs;
- our ability to successfully integrate the operations that we acquire;
- our ability to secure new coal supply arrangements or to renew existing coal supply arrangements;
- our relationships with, and other conditions affecting our customers;
- the deferral of contracted shipments of coal by our customers;
- our ability to service our outstanding indebtedness;
- our ability to comply with the restrictions imposed by our Term Loan Agreement, our Securitization Facility, Inventory-Based Revolving Credit Facility, other financing arrangements or any subsequent financing or credit facilities;
- · the availability and cost of surety bonds;
- · our ability to manage the market and other risks associated with certain trading and other asset optimization strategies;

- the effects of foreign and domestic trade policies, actions or disputes on the level of trade among the countries and regions in which we operate, the competitiveness of our exports, or our ability to export;
- terrorist attacks, military action or war;
- · our ability to obtain and renew various permits, including permits authorizing the disposition of certain mining waste;
- existing and future legislation and regulations affecting both our coal mining operations and our customers' coal usage, governmental policies
  and taxes, including those aimed at reducing emissions of elements such as mercury, sulfur dioxides, nitrogen oxides, particulate matter or
  greenhouse gases;
- the accuracy of our estimates of reclamation and other mine closure obligations;
- · the existence of hazardous substances or other environmental contamination on property owned or used by us;
- · our ability to continue as a going concern; and
- other factors, including those discussed in "Legal Proceedings", set forth in Item 3 of this report and "Risk Factors," set forth in Item 1A of this report.

All forward-looking statements in this report, as well as all other written and oral forward-looking statements attributable to us or persons acting on our behalf, are expressly qualified in their entirety by the cautionary statements contained in this section and elsewhere in this report. These factors are not necessarily all of the important factors that could affect us. These risks and uncertainties, as well as other risks of which we are not aware or which we currently do not believe to be material, may cause our actual future results to be materially different than those expressed in our forward-looking statements. These forward-looking statements speak only as of the date on which such statements were made, and we do not undertake to update our forward-looking statements, whether as a result of new information, future events or otherwise, except as may be required by the federal securities laws.

#### PART I

#### **ITEM 1. BUSINESS**

#### Introduction

We are one of the world's largest coal producers. For the year ended December 31, 2017, we sold approximately 98 million tons of coal, including approximately 1.5 million tons of coal we purchased from third parties. We sell substantially all of our coal to power plants, steel mills and industrial facilities. At December 31, 2017, we operated 9 active mines located in each of the major coal-producing regions of the United States. The locations of our mines and access to export facilities enable us to ship coal worldwide. We incorporate by reference the information about the geographical breakdown of our coal sales for the respective periods covered within this Form 10-K contained in Note 24 to the Consolidated Financial Statements.

#### **Our History**

We were organized in Delaware in 1969 as Arch Mineral Corporation. In July 1997, we merged with Ashland Coal, Inc., a subsidiary of Ashland Inc. that was formed in 1975. As a result of the merger, we became one of the largest producers of low-sulfur coal in the eastern United States.

In June 1998, we expanded into the western United States when we acquired the coal assets of Atlantic Richfield Company. This acquisition included the Black Thunder and Coal Creek mines in the Powder River Basin of Wyoming, the West Elk mine in Colorado and a 65% interest in Canyon Fuel Company, which operated three mines in Utah. In October 1998, we acquired a leasehold interest in the Thundercloud reserve, a 412-million-ton federal reserve tract adjacent to the Black Thunder mine.

In July 2004, we acquired the remaining 35% interest in Canyon Fuel Company. In August 2004, we acquired Triton Coal Company's North Rochelle mine adjacent to our Black Thunder operation. In September 2004, we acquired a leasehold interest in the Little Thunder reserve, a 719-million-ton federal reserve tract adjacent to the Black Thunder mine.

In December 2005, we sold the stock of Hobet Mining, Inc., Apogee Coal Company and Catenary Coal Company and their four associated mining complexes (Hobet 21, Arch of West Virginia, Samples and Campbells Creek) and approximately 455 million tons of coal reserves in Central Appalachia to Magnum Coal Company, which was subsequently acquired by Patriot Coal Corporation.

In October 2009, we acquired Rio Tinto's Jacobs Ranch mine complex in the Powder River Basin of Wyoming, which included 345 million tons of low-cost, low-sulfur coal reserves, and integrated it into the Black Thunder mine.

In June 2011, we acquired International Coal Group, Inc., which owned and operated mines primarily in the Appalachian Region of the United States.

In August 2013, we sold the equity interests of Canyon Fuel Company, LLC ("Canyon Fuel"), which owned and operated our Utah operations.

# Restructuring Under Chapter 11 of the United States Bankruptcy Code

On January 11, 2016 (the "Petition Date"), Arch and substantially all of its wholly owned domestic subsidiaries (the "Filing Subsidiaries" and, together with Arch, the "Debtors") filed voluntary petitions for reorganization (collectively, the "Bankruptcy Petitions") under Chapter 11 of Title 11 of the U.S. Code (the "Bankruptcy Code") in the United States Bankruptcy Court for the Eastern District of Missouri (the "Court"). The Debtor's Chapter 11 Cases (collectively, the "Chapter 11 Cases") were jointly administered under the caption *In re Arch Coal*, *Inc.*, *et al.* Case No. 16-40120 (lead case). During the bankruptcy proceedings, each Debtor operated its business as a "debtor in possession" under the jurisdiction of the Court and in accordance with the applicable provisions of the Bankruptcy Code and the orders of the Court.

On September 13, 2016, the Bankruptcy Court entered an order, Docket No. 1324, confirming the Debtors' Fourth Amended Joint Plan of Reorganization under Chapter 11 of the Bankruptcy Code dated as of September 11, 2016 (the "Plan"), which order was amended on September 15, 2016, Docket No. 1334.

On October 5, 2016, Arch Coal emerged from Chapter 11 and the Plan became effective on such date (the "Effective Date").

On the Plan Effective Date, we applied fresh start accounting which required us to allocate our reorganization value to the fair value of assets and liabilities in conformity with the guidance for the acquisition method of accounting for business combinations. In addition to fresh start accounting, our consolidated financial statements reflect all impacts of the transactions contemplated by the Plan. Under the provisions of fresh start accounting, a new entity has been created for financial reporting purposes. We selected an accounting convenience date of October 1, 2016 for purposes of applying fresh start accounting as the activity between the convenience date and the Effective Date does not result in a material difference in the results. References to "Successor" in the financial statements and accompanying footnotes are in reference to reporting dates on or after October 2, 2016; references to "Predecessor" in the financial statements and accompanying footnotes are in reference to reporting dates through October 1, 2016 which includes the impact of the Plan provisions and the application of fresh start accounting. As such, our financial statements for the Successor will not be comparable in many respects to its financial statements for periods prior to the adoption of fresh start accounting and prior to the accounting for the effects of the Plan.

For additional information, see Note 1, "Basis of Presentation" and Note 3, "Emergence from Bankruptcy and Fresh Start Accounting" to our Consolidated Financial Statements included within this Form 10-K.

#### **Coal Characteristics**

End users generally characterize coal as thermal coal or metallurgical coal. Heat value, sulfur, ash, moisture content, and volatility, in the case of metallurgical coal, are important variables in the marketing and transportation of coal. These characteristics help producers determine the best end use of a particular type of coal. The following is a description of these general coal characteristics:

Heat Value. In general, the carbon content of coal supplies most of its heating value, but other factors also influence the amount of energy it contains per unit of weight. The heat value of coal is commonly measured in Btus. Coal is generally classified into four categories, lignite, subbituminous, bituminous and anthracite, reflecting the progressive response of individual deposits of coal to increasing heat and pressure. Anthracite is coal with the highest carbon content and, therefore, the highest heat value, nearing 15,000 Btus per pound. Bituminous coal, used primarily to generate electricity and to make coke for the steel industry, has a heat value ranging between 10,500 and 15,500 Btus per pound. Subbituminous coal ranges from 8,300 to 13,000 Btus per pound and is generally used for electric power generation. Lignite coal is a geologically young coal which has the lowest carbon content and a heat value ranging between 4,000 and 8,300 Btus per pound.

Sulfur Content. Federal and state environmental regulations, including regulations that limit the amount of sulfur dioxide that may be emitted as a result of combustion, have affected and may continue to affect the demand for certain types of coal. The sulfur content of coal can vary from seam to seam and within a single seam. The chemical composition and concentration of sulfur in coal affects the amount of sulfur dioxide produced in combustion. Coal-fueled power plants can comply with sulfur dioxide emission regulations by burning coal with low sulfur content, blending coals with various sulfur contents, purchasing emission allowances on the open market and/or using sulfur dioxide emission reduction technology.

Ash. Ash is the inorganic residue remaining after the combustion of coal. As with sulfur, ash content varies from seam to seam. Ash content is an important characteristic of coal because it impacts boiler performance and electric generating plants must handle and dispose of ash following combustion. The composition of the ash, including the proportion of sodium oxide and fusion temperature, is also an important characteristic of coal, as it helps to determine the suitability of the coal to end users. The absence of ash is also important to the process by which metallurgical coal is transformed into coke for use in steel production.

*Moisture.* Moisture content of coal varies by the type of coal, the region where it is mined and the location of the coal within a seam. In general, high moisture content decreases the heat value and increases the weight of the coal, thereby making it more expensive to transport. Moisture content in coal, on an as-sold basis, can range from approximately 2% to over 30% of the coal's weight.

*Other.* Users of metallurgical coal measure certain other characteristics, including fluidity, swelling capacity and volatility to assess the strength of coke produced from a given coal or the amount of coke that certain types of coal will yield. These characteristics may be important elements in determining the value of the metallurgical coal we produce and market.

#### The Coal Industry

*Background*. Coal is mined globally using various methods of surface and underground recovery. Coal is used primarily for the production of electric power and steel but is also used for chemical, food and cement processing. Coal is traded globally and can be transported to demand centers by ship, rail, barge, truck or conveyor belt.

Total world coal production exceeds 7.0 billion metric tons in 2017 according to the International Energy Agency (IEA). China is the largest producer of coal in the world, producing over 3.5 billion metric tons in 2017 according to the Chinese Bureau of Statistics. The United States and India follow China with total coal production of over 650 million metric tons each in 2017 based on preliminary data.

The primary nations that are supplying coal to the global power and steel markets are Australia and Indonesia, as well as Russia, the United States, Canada, Colombia and South Africa.

We produce coal used for electric power generation (thermal) and coal used in the production of steel (metallurgical). All of our thermal coal production occurs in the United States at mines located in Wyoming, Colorado, Illinois, and West Virginia. Subsequent to the sale of our Lone Mountain operation in the third quarter of 2017, our metallurgical coal is produced at operations in West Virginia. Heat value and sulfur content are the most important variables in the economic marketing and transportation of thermal coal. Carbon content, the composition of the non-carbon volatiles and other chemical constituents are critical characteristics for metallurgical coal.

The majority of our coal is sold at the mine where title and risk of loss transfer to the customer as coal is loaded into the railcar or truck. Customers are responsible for transportation - typically using third party carriers. There are some agreements where we retain responsibility for the coal during delivery to the customer site or intermediate terminal. Our international coal usually changes title and risk of loss as coal is loaded on an ocean vessel. We or our agent contracts for transportation services to the ocean loading port. On rare occasion, we might retain title to the coal to the ocean delivery port.

We seek to establish long-term relationships with customers through exemplary customer service while operating safe and environmentally responsible mines. We shipped to 35 states and 23 countries. During the year, we supplied coal to 93 domestic and 33 foreign customers. In 2017, approximately 93% of our coal sales volume was sold as a thermal product with the remaining 7% as metallurgical.

Coal was used to produce approximately 30% of the electric power generated in the U.S. in 2017 based on preliminary data from the Energy Information Administration (EIA.) The coal we produced fueled approximately 4% of the electricity produced in the U.S. in 2017. We also exported 8% of our production to customers outside the U.S. in 2017.

We rank among the largest metallurgical coal producers in the U.S. Based on internal estimates, we produced close to 10% of total U.S. metallurgical coal in 2017. Our metallurgical coal was sold to 6 domestic customers and shipped to 18 international destinations in 2017.

We operate in a very competitive environment. We compete with domestic and international coal producers, traders or brokers as well as producers of other energy sources including natural gas, renewables and nuclear, as well as other non-coal based forms of steel production. We compete with other coal producers and traders/brokers using price, coal quality, transportation, optionality, customer administration, reputation and reliability.

Coal demand and coal prices are tied to coal consumption patterns which are influenced by many uncontrollable factors. For power generation, the price of coal is affected by the relative supply and demand of competitive coal, transportation, availability and price of other non-coal forms of power production (particularly, natural gas), regulatory limits on using coal, taxes, the weather and economic conditions. For metallurgical coal, the price of coal is affected by the supply, demand and price of competitive coal, transportation, the price of steel, demand for steel, as well as regulations, taxes, and economic conditions.

We have an experienced and knowledgeable sales and marketing group. This group is dedicated to meeting customer needs, coordinating transportation, providing accounting services and managing risk.

*U.S. Coal Production.* The United States is among the top three largest coal producers in the world, exceeded only by China and roughly equivalent to India based on preliminary data. According to the EIA, there are over 250 billion short tons of recoverable coal in the United States. The U.S. Department of Energy estimates that current domestic recoverable coal reserves could supply enough electricity to satisfy domestic demand for over 300 years.

Coal is mined from coal fields throughout the United States, with the major production centers located in the western United States, the Appalachian region and the Interior. According to the EIA and Mine Safety and Health Administration (MSHA), U.S. coal production increased by an estimated 45 million tons in 2017, to 773 million tons.

The EIA subdivides United States coal production into three major areas: Western, Appalachia and Interior.

The Western area includes the Powder River Basin and the Western Bituminous region. According to the EIA, coal produced in the western United States increased from an estimated 404 million short tons in 2016 to 432 million short tons in 2017. The Powder River Basin is located in northeastern Wyoming and southeastern Montana and is the largest producing region in the United States. Coal from this region is sub-bituminous coal with low sulfur content ranging from 0.2% to 0.9% and heating values ranging from 8,300 to 9,500 Btu. The price of Powder River Basin coal is generally less than that of coal produced in other regions because Powder River Basin coal has a lower heat content, however it is produced from thick seams using surface recovery methods thus, has a lower cost of production. The Western Bituminous region includes Colorado, Utah and southern Wyoming. Coal from this region typically has low sulfur content ranging from 0.4% to 0.8% and heating values ranging from 10,000 to 12,200 Btu. Western bituminous coal has certain quality characteristics, especially its high heat content and low sulfur, that make this a desirable coal for domestic and international power producers.

The Appalachia region is divided into north, central and southern regions. According to the EIA, coal produced in the Appalachian region increased from 180 million short tons in 2016 to 196 million short tons in 2017. Appalachian coal is located near the prolific eastern shale-gas producing regions. Central Appalachian thermal coal is disadvantaged for power generation because of the depletion of economically attractive reserves, permitting issues and increasing costs of production. However, virtually all U.S. metallurgical coal is produced in Appalachia and the relative scarcity and high-quality of this coal allows for a pricing premium over thermal coal. Appalachia, while still a major producer of thermal coal, is undergoing a shift towards heavier reliance on metallurgical coal production for both domestic and international use. This is especially the case in Central Appalachia.

Northern Appalachia includes Maryland, Ohio, Pennsylvania and northern West Virginia. Coal from this region generally has a high heat value ranging from 10,300 to 13,500 Btu and a sulfur content ranging from 0.8% to 4.0%. Central Appalachia includes eastern Kentucky, Tennessee, Virginia and Southern West Virginia. Coal mined from this region generally has a high heat value ranging from 11,400 to 13,200 Btu and low sulfur content ranging from 0.2% to 2.0%. Southern Appalachia primarily covers Alabama and generally has a heat content ranging from 11,300 to 12,300 Btu and a sulfur content ranging from 0.7% to 3.0%.

The Interior region includes the Illinois Basin, Gulf Lignite production in Texas and Louisiana, and a small producing area in Kansas, Oklahoma, Missouri and Arkansas. The Illinois Basin is the largest producing region in the Interior and consists of Illinois, Indiana and western Kentucky. According to the EIA, coal produced in the Interior region increased from 144 million short tons in 2016 to approximately 145 million short tons in 2017. Coal from the Illinois Basin generally has a heat value ranging from 10,100 to 12,600 Btu and has a sulfur content ranging from 1.0% to 4.3%. Despite its high sulfur content, coal from the Illinois Basin can generally be used by electric power generation facilities that have installed emissions control devices, such as scrubbers.

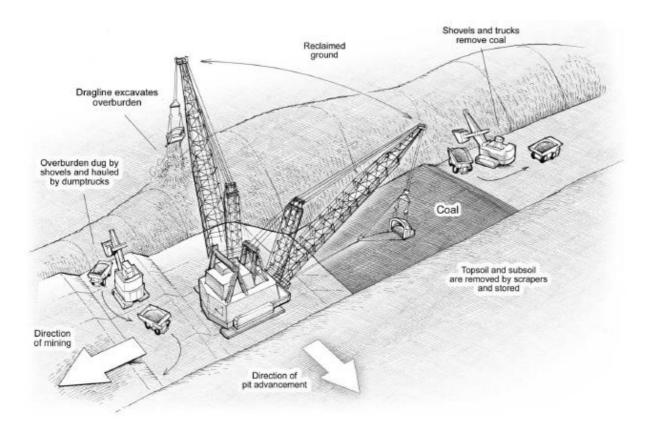
#### **Coal Mining Methods**

The geological characteristics of our coal reserves largely determine the coal mining method we employ. We use two primary methods of mining coal: surface mining and underground mining.

**Surface Mining.** We use surface mining when coal is found close to the surface. We have included the identity and location of our surface mining operations below under "Our Mining Operations-General." The majority of the coal we produce comes from surface mining operations.

Surface mining involves removing the topsoil then drilling and blasting the overburden (earth and rock covering the coal) with explosives. We then remove the overburden with heavy earth-moving equipment, such as draglines, power shovels, excavators and loaders. Once exposed, we drill, fracture and systematically remove the coal using haul trucks or conveyors to transport the coal to a preparation plant or to a loadout facility. We reclaim disturbed areas as part of our normal mining activities. After final coal removal, we use draglines, power shovels, excavators or loaders to backfill the remaining pits with the overburden removed at the beginning of the process. Once we have replaced the overburden and topsoil, we reestablish vegetation and plant life into the natural habitat and make other improvements that have local community and environmental benefits.

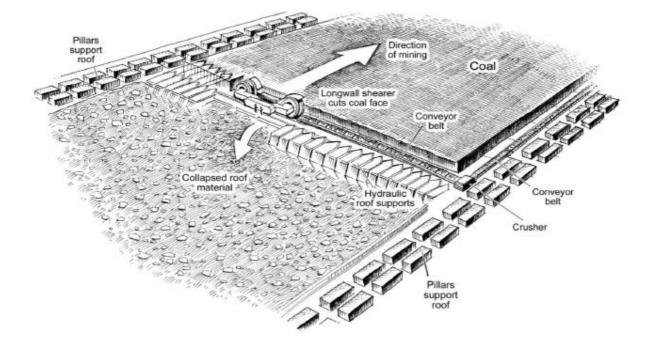
The following diagram illustrates a typical dragline surface mining operation:



*Underground Mining.* We use underground mining methods when coal is located deep beneath the surface. We have included the identity and location of our underground mining operations below under "Our Mining Operations-General."

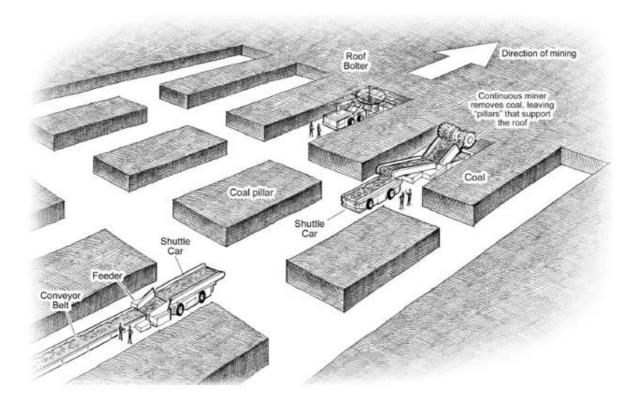
Our underground mines are typically operated using one or both of two different mining techniques: longwall mining and room-and-pillar mining.

Longwall Mining. Longwall mining involves using a mechanical shearer to extract coal from long rectangular blocks of medium to thick seams. Ultimate seam recovery using longwall mining techniques can exceed 75%. In longwall mining, continuous miners are used to develop access to these long rectangular coal blocks. Hydraulically powered supports temporarily hold up the roof of the mine while a rotating drum mechanically advances across the face of the coal seam, cutting the coal from the face. Chain conveyors then move the loosened coal to an underground mine conveyor system for delivery to the surface. Once coal is extracted from an area, the roof is allowed to collapse in a controlled fashion. The following diagram illustrates a typical underground mining operation using longwall mining techniques:



Room-and-Pillar Mining. Room-and-pillar mining is effective for small blocks of thin coal seams. In room-and-pillar mining, a network of rooms is cut into the coal seam, leaving a series of pillars of coal to support the roof of the mine. Continuous miners are used to cut the coal and shuttle cars are used to transport the coal to a conveyor belt for further transportation to the surface. The pillars generated as part of this mining method can constitute up to 40% of the total coal in a seam. Higher seam recovery rates can be achieved if retreat mining is used. In retreat mining, coal is mined from the pillars as workers retreat. As retreat mining occurs, the roof is allowed to collapse in a controlled fashion.

The following diagram illustrates our typical underground mining operation using room-and-pillar mining techniques:



Coal Preparation and Blending. We crush the coal mined from our Powder River Basin mining complexes and ship it directly from our mines to the customer. Typically, no additional preparation is required for a saleable product. Coal extracted from some of our underground mining operations contains impurities, such as rock, shale and clay occupying a wide range of particle sizes. All of our mining operations in the Appalachia region use a coal preparation plant located near the mine or connected to the mine by a conveyor. These coal preparation plants allow us to treat the coal we extract from those mines to ensure a consistent quality and to enhance its suitability for particular end-users. In addition, depending on coal quality and customer requirements, we may blend coal mined from different locations, including coal produced by third parties, in order to achieve a more suitable product.

The treatments we employ at our preparation plants depend on the size of the raw coal. For coarse material, the separation process relies on the difference in the density between coal and waste rock and, for the very fine fractions, the separation process relies on the difference in surface chemical properties between coal and the waste minerals. To remove impurities, we crush raw coal and classify it into various sizes. For the largest size fractions, we use dense media vessel separation techniques in which we float coal in a tank containing a liquid of a pre-determined specific gravity. Since coal is lighter than its impurities, it floats, and we can separate it from rock and shale. We treat intermediate sized particles with dense medium cyclones, in which a liquid is spun at high speeds to separate coal from rock. Fine coal is treated in spirals, in which the differences in density between coal and rock allow them, when suspended in water, to be separated. Ultra fine coal is recovered in column flotation cells utilizing the differences in surface chemistry between coal and rock. By injecting stable air bubbles through a suspension of ultra fine coal and rock, the coal particles adhere to the bubbles and rise to the surface of the column where they are removed. To minimize the moisture content in coal, we process most coal sizes through centrifuges. A centrifuge spins coal very quickly, causing water accompanying the coal to separate.

For more information about the locations of our preparation plants, you should see the section entitled "Our Mining Operations".

#### **Our Mining Operations**

General. At December 31, 2017, we operated 9 active mines in the United States. The Company's reportable business segments are based on two distinct lines of business, metallurgical coal and thermal coal, and may include a number of mine complexes. The Company manages its coal sales by market, not by individual mining complex. Geology, coal transportation routes to customers, and regulatory environments also have a significant impact on our marketing and operations management. Our mining operations are evaluated based on Adjusted EBITDAR, per-ton cash operating costs (defined as including all mining costs except depreciation, depletion, amortization, accretion on asset retirements obligations, and pass-through transportation expenses), and on other non-financial measures, such as safety and environmental performance. Adjusted EBITDAR is defined as net income attributable to the Company before the effect of net interest expense, income taxes, depreciation, depletion and amortization, the amortization of sales contracts, the accretion on asset retirement obligations, and reorganization items, net. Adjusted EBITDAR may also be adjusted for items that may not reflect the trend of future results by excluding transactions that are not indicative of our core operating performance. We use Adjusted EBITDAR to measure the operating performance of our segments and allocate resources to our segments. Adjusted EBITDAR is not a measure of financial performance in accordance with generally accepted accounting principles, and items excluded from Adjusted EBITDAR are significant in understanding and assessing our financial condition. Therefore, Adjusted EBITDAR should not be considered in isolation, nor as an alternative to net income, income from operations, cash flows from operations or as a measure of our profitability, liquidity or performance under generally accepted accounting principles. Furthermore, analogous measures are used by industry analysts to evaluate the Company's operating performance. Investors should be aware that our presentation of Adjusted EBITDAR may not be comparable to similarly titled measures used by other companies. The Company's reportable segments are the Powder River Basin (PRB) segment containing the Company's primary thermal operations in Wyoming; the Metallurgical (MET) segment, containing the Company's metallurgical operations in West Virginia and the Other Thermal segment containing the Company's supplementary thermal operations in Colorado, Illinois, and the Coal Mac thermal operation in West Virginia. For additional information about the operating results of each of our segments for the year ended December 31, 2017, the periods October 2 through December 31, 2016, January 1 through October 1, 2016 and the year ended December 31, 2015, see Note 27 of the Consolidated Financial Statements.

In general, we have developed our mining complexes and preparation plants at strategic locations in close proximity to rail or barge shipping facilities. Coal is transported from our mining complexes to customers by means of railroads, trucks, barge lines, and ocean-going vessels from terminal facilities. We currently own or lease under long-term arrangements all of the equipment utilized in our mining operations. We employ sophisticated preventative maintenance and rebuild programs and upgrade our equipment to ensure that it is productive, well-maintained and cost-competitive.

The following table provides a summary of information regarding our active mining complexes as of December 31, 2017, including the total sales associated with these complexes for the year ended December 31, 2017, the periods October 2 through December 31, 2016, January 1 through October 1, 2016 and the year ended December 31, 2015 and the total reserves associated with these complexes at December 31, 2017. The amount disclosed below for the total cost of property, plant and equipment of each mining complex does not include the costs of the coal reserves that we have assigned to an individual complex.

				Tons Sold <sup>(1)</sup>					
				Prede	ecessor		Successor		
Mining Complex	Captive Mines	Mining Equipment	Railroad	2015	Jan1-Oct1, 2016	Oct2- Dec31, 2016	2017	Total Cost of Property, Plant and Equipment at December 31, 2017	Total Assigned Recoverable Reserves
					(Millio	n tons)		(\$ millions)	(Million tons)
Powder River Basin:									
Black Thunder	S	D, S	UP/BN	99.5	49.0	18.9	70.5	\$ 266.7	896.4
Coal Creek	S	D, S	UP/BN	7.8	5.5	2.7	9.0	43.5	128.4
Metallurgical:									
Mountain Laurel	U	LW, CM	CSX	2.0	1.2	0.4	1.5	25.2	21.1
Beckley	U	CM	CSX	0.9	0.7	0.3	1.0	38.7	25.4
Sentinel	U	CM	CSX	0.9	8.0	0.3	1.5	37.5	4.7
Leer	U	LW, CM	CSX	2.9	3.1	1.0	3.2	217.0	30.8
Other Thermal:									
West Elk	U	LW, CM	UP	5.1	2.4	1.6	4.9	38.6	53.1
Viper	U	CM	_	2.1	1.3	0.3	1.7	25.0	34.6
Coal-Mac	S	L, E	NS/CSX	2.4	1.5	0.5	2.4	30.8	22.7
Totals				123.6	65.5	26.0	95.7	\$ 723.0	1,217.2

 $S = Surface \ mine \\ U = Underground \ mine \\ U = Underground \ mine \\ S = Shovel/truck \\ E = Excavator/truck \\ LW = Longwall \\ UP = Union Pacific Railroad \\ CSX = CSX \ Transportation \\ BN = Burlington \ Northern-Santa \ Fe \ Railway \\ NS = Norfolk \ Southern \ Railroad \\ NS = Norfolk \ Southern \ Railr$ 

CM = Continuous miner HW = Highwall miner

(1) Tons of coal we purchased from third parties that were not processed through our loadout facilities are not included in the amounts shown in the table above.

#### **Powder River Basin**

*Black Thunder.* Black Thunder is a surface mining complex located on approximately 35,800 acres in Campbell County, Wyoming. The Black Thunder complex extracts thermal coal from the Upper Wyodak and Main Wyodak seams.

We control a significant portion of the coal reserves through federal and state leases. The Black Thunder mining complex had approximately 896.4 million tons of proven and probable reserves at December 31, 2017. The air quality permit for the Black Thunder mine allows for the mining of coal at a rate of 190 million tons per year. Several large tracts of coal adjacent to the Black Thunder mining complex have been nominated for lease, and other potential large areas of unleased coal remain available for nomination by us or other mining operations. The U.S. Department of Interior Bureau of Land Management, which we refer to as the BLM, will determine if the tracts will be leased and, if so, the final boundaries of, and the coal tonnage for, these tracts.

The Black Thunder mining complex currently consists of four active pit areas and three loadout facilities. We ship all of the coal raw to our customers via the Burlington Northern Santa Fe and Union Pacific railroads. We do not process the coal mined at this complex. Each of the loadout facilities can load a 15.000-ton train in less than two hours.

*Coal Creek*. Coal Creek is a surface mining complex located on approximately 7,400 acres in Campbell County, Wyoming. The Coal Creek mining complex extracts thermal coal from the Wyodak-R1 and Wyodak-R3 seams.

We control a significant portion of the coal reserves through federal and state leases. The Coal Creek mining complex had approximately 128.4 million tons of proven and probable reserves at December 31, 2017. The air quality permit for the Coal Creek mine allows for the mining of coal at a rate of 50 million tons per year.

The Coal Creek complex currently consists of one active pit area and a loadout facility. We ship all of the coal raw to our customers via the Burlington Northern Santa Fe and Union Pacific railroads. We do not process the coal mined at this complex. The loadout facility can load a 15,000-ton train in less than three hours.

#### Metallurgical

*Mountain Laurel*. Mountain Laurel is an underground mining complex located on approximately 38,200 acres in Logan County and Boone County, West Virginia. Underground mining operations at the Mountain Laurel mining complex extract High-vol B metallurgical coal from the Cedar Grove and Alma seams. The Mountain Laurel mining complex has approximately 21.1 million tons of proven and probable reserves at December 31, 2017.

We process all of the coal through a 1,400-ton-per-hour preparation plant before shipping the coal to our customers via the CSX railroad. The loadout facility can load a 15,000-ton train in less than four hours.

*Beckley.* The Beckley mining complex is located on approximately 19,700 acres in Raleigh County, West Virginia. Beckley is extracting high quality, low-volatile metallurgical coal in the Pocahontas No. 3 seam. The Beckley mining complex had approximately 25.4 million tons of proven and probable reserves at December 31, 2017.

Coal is belted from the mine to a 600-ton-per-hour preparation plant before shipping the coal via the CSX railroad. The loadout facility can load a 10,000-ton train in less than four hours.

Sentinel. The Sentinel mining complex consists of one underground mine, a preparation plant and a loadout facility located on approximately 25,700 acres in Barbour County, West Virginia. Mining operations currently extract High-vol A metallurgical coal from the Clarion coal seam. Coal from the Sentinel mining complex is processed through the preparation plant and shipped by CSX rail to customers. The Sentinel mining complex had approximately 4.7 million tons of proven and probable reserves at December 31, 2017.

*Leer.* The Leer Complex, located in Taylor County, West Virginia, includes approximately 30.8 million tons of coal reserves as of December 31, 2017 and has primarily High-vol A metallurgical quality coal in the Lower Kittanning seam, and is part of approximately 82,300 acres that is considered our Tygart Valley area. Substantially all of the reserves at Leer are owned rather than leased from third parties.

All the production is processed through a 1,400 ton-per-hour preparation plant and loaded on the CSX railroad. A 15,000-ton train can be loaded in less than four hours.

#### Other Thermal

West Elk. West Elk is an underground mining complex located on approximately 19,500 acres in Gunnison County, Colorado. The West Elk mining complex extracts thermal coal from the E seam.

We control a significant portion of the coal reserves through federal and state leases. The West Elk mining complex had approximately 53.1 million tons of proven and probable reserves at December 31, 2017.

The West Elk complex currently consists of a longwall, continuous miner sections and a loadout facility. We ship most of the coal raw to our customers via the Union Pacific railroad. The loadout facility can load an 11,000-ton train in less than three hours.

*Viper.* The Viper mining complex consists of one underground coal mine and a preparation plant located on approximately 39,700 acres in central Illinois near the city of Springfield. Mining operations extract thermal coal from the Illinois No. 5 seam, also referred to as the Springfield seam. All coal is processed through an 800 ton-per-hour preparation plant and shipped to customers by on-highway trucks.

We control a significant portion of the coal reserves through private leases. As of December 31, 2017, we had approximately 34.6 million tons of proven and probable reserves.

*Coal-Mac.* The surface mining complex is located on approximately 46,000 acres in Logan and Mingo Counties, West Virginia. Surface mining operations at the Coal-Mac mining complex extract thermal coal primarily from the Coalburg and Stockton seams.

We control a significant portion of the coal reserves through private leases. The Coal-Mac mining complex had approximately 22.7 million tons of proven and probable reserves at December 31, 2017.

The complex currently consists of one captive surface mine, a preparation plant and two loadout facilities, which we refer to as Holden 22 and Ragland. We ship coal trucked to the Ragland loadout facility directly to our customers via the Norfolk Southern railroad. The Ragland loadout facility can load a 10,000-ton train in less than four hours. We ship coal trucked to the Holden 22 loadout facility directly to our customers via the CSX railroad. We wash all of the coal transported to the Holden 22 loadout facility at an adjacent 600-ton-per-hour preparation plant. The Holden 22 loadout facility can load a 10,000-ton train in about four hours.

# Sales, Marketing and Trading

Overview. Coal prices are influenced by a number of factors and can vary materially by region. The price of coal within a region is influenced by market conditions, coal quality, transportation costs involved in moving coal from the mine to the point of use and mine operating costs. For example, higher heat and lower ash content generally result in higher prices, and higher sulfur and higher ash content generally result in lower prices within a given geographic region.

The cost of coal at the mine is also influenced by geologic characteristics such as seam thickness, overburden ratios and depth of underground reserves. It is generally less expensive to mine coal seams that are thick and located close to the surface than to mine thin underground seams. Within a particular geographic region, underground mining, which is the primary mining method we use in certain of our Appalachian mines, is generally more expensive than surface mining, which is the mining method we use in the Powder River Basin, and for one of our Appalachian mines. This is the case because of the higher capital costs, including costs for construction of extensive ventilation systems, and higher per unit labor costs due to lower productivity associated with underground mining.

Our sales, marketing and trading functions are principally based in St. Louis, Missouri and consist of sales and trading, transportation and distribution, quality control and contract administration personnel as well as revenue management. We also have sales representatives in our Singapore and London offices. In addition to selling coal produced from our mining complexes, from time to time we purchase and sell coal mined by others, some of which we blend with coal produced from our mines. We focus on meeting the needs and specifications of our customers rather than just selling our coal production.

*Customers*. The Company markets its thermal and metallurgical coal to steel producers, domestic and foreign power generators, and other industrial facilities. For the year ended December 31, 2017, we derived approximately 17% of our total coal revenues from sales to our three largest customers, United States Steel Corporation, ArcelorMittal and Southern Company and approximately 41% of our total coal revenues from sales to our 10 largest customers.

In 2017, we sold coal to domestic customers located in 35 different states. The locations of our mines enable us to ship coal to most of the major coal-fueled power plants in the United States.

In addition, in 2017 we also exported coal to Europe, Asia, North America (outside the United States), Central and South America and Africa. Exports to foreign countries were \$0.8 billion, \$0.5 billion and \$0.4 billion for the years ended December 31, 2017, 2016 and 2015, respectively. As of December 31, 2017 and 2016, trade receivables related to metallurgical-quality coal sales totaled \$99.4 million and \$88.0 million, respectively, or 58% and 48% of total trade receivables, respectively. We do not have foreign currency exposure for our international sales as all sales are denominated and settled in U.S. dollars.

The Company's foreign revenues by coal shipment destination for the year ended December 31, 2017, were as follows:

(In thousands)	
Europe	\$ 388,926
Asia	264,503
North America	88,145
Central and South America	30,982
Africa	14,901
Brokered Sales	6,137
Total	\$ 793,594

#### **Long-Term Coal Supply Arrangements**

As is customary in the coal industry, we enter into fixed price, fixed volume long-term supply contracts, the terms of which are more than one year, with many of our customers. Multiple year contracts usually have specific and possibly different volume and pricing arrangements for each year of the contract. Long-term contracts allow customers to secure a supply for their future needs and provide us with greater predictability of sales volume and sales prices. In 2017, we sold approximately 66% of our coal under long-term supply arrangements. The majority of our supply contracts include a fixed price for the term of the agreement or a pre-determined escalation in price for each year. Some of our long-term supply agreements may include a variable pricing system. While most of our sales contracts are for terms of one to five years, some are as short as one month and other contracts have terms exceeding five years. At December 31, 2017, the average volume-weighted remaining term of our long-term contracts was approximately 2.3 years, with remaining terms ranging from one to four years. At December 31, 2017, remaining tons under long-term supply agreements, including those subject to price re-opener or extension provisions, were approximately 108 million tons.

We typically sell coal to North American customers under long-term arrangements through a "request-for-proposal" process. The terms of our coal sales agreements result from competitive bidding and negotiations with customers. Consequently, the terms of these contracts vary by customer, including base price adjustment features, price re-opener terms, coal quality requirements, quantity parameters, permitted sources of supply, future regulatory changes, extension options, *force majeure*, termination, damages and assignment provisions. Our long-term supply contracts typically contain provisions to adjust the base price due to new statutes, ordinances or regulations. We typically sell our metallurgical coal to non-North American customers based on various indices or agreements to mutually negotiate the price. These agreements generally are for one year and can reset pricing with each shipment. Additionally, some of our contracts contain provisions that allow for the recovery of costs affected by modifications or changes in the interpretations or application of any applicable statute by local, state or federal government authorities. These provisions only apply to the base price of coal contained in these supply contracts. In some circumstances, a significant adjustment in base price can lead to termination of the contract.

Certain of our contracts contain index provisions that change the price based on changes in market based indices or changes in economic indices or both. Certain of our contracts contain price re-opener provisions that may allow a party to commence a renegotiation of the contract price at a pre-determined time. Price re-opener provisions may automatically set a new price based on prevailing market price or, in some instances, require us to negotiate a new price, sometimes within a specified range of prices. In a limited number of agreements, if the parties do not agree on a new price, either party has an option to suspend the agreement for the pricing period not agreed to. In addition, certain of our contracts contain clauses that may allow customers to terminate the contract in the event of certain changes in environmental laws and regulations that impact their operations.

Coal quality and volumes are stipulated in coal sales agreements. In most cases, the annual pricing and volume obligations are fixed, although in some cases the volume specified may vary depending on the customer consumption requirements. Most of our coal sales agreements contain provisions requiring us to deliver coal within certain ranges for specific coal characteristics such as heat content (for thermal coal contracts), volatile matter (for metallurgical coal contracts), and for both types of contracts, sulfur, ash and moisture content. Failure to meet these specifications can result in economic penalties, suspension or cancellation of shipments or termination of the contracts.

Our coal sales agreements also typically contain *force majeure* provisions allowing temporary suspension of performance by us or our customers, during the duration of events beyond the control of the affected party, including events such as strikes, adverse mining conditions, mine closures or serious transportation problems that affect us or unanticipated plant outages that may affect the buyer. Our contracts also generally provide that in the event a *force majeure* circumstance exceeds a certain time period, the unaffected party may have the option to terminate the purchase or sale in whole or in part. Some contracts stipulate that this tonnage can be made up by mutual agreement or at the discretion of the buyer. Agreements between our customers and the railroads servicing our mines may also contain *force majeure* provisions.

In most of our thermal coal contracts, we have a right of substitution (unilateral or subject to counterparty approval), allowing us to provide coal from different mines, including third-party mines, as long as the replacement coal meets quality specifications and will be sold at the same equivalent delivered cost.

In some of our coal supply contracts, we agree to indemnify or reimburse our customers for damage to their or their rail carrier's equipment while on our property, which result from our or our agents' negligence, and for damage to our customer's equipment due to non-coal materials being included with our coal while on our property.

Trading. In addition to marketing and selling coal to customers through traditional coal supply arrangements, we seek to optimize our coal production and leverage our knowledge of the coal industry through a variety of other marketing, trading and asset optimization strategies. From time to time, we may employ strategies to use coal and coal-related commodities and contracts for those commodities in order to manage and hedge volumes and/or prices associated with our coal sales or purchase commitments, reduce our exposure to the volatility of market prices or augment the value of our portfolio of traditional assets. These strategies may include physical coal contracts, as well as a variety of forward, futures or options contracts, swap agreements or other financial instruments.

We maintain a system of complementary processes and controls designed to monitor and manage our exposure to market and other risks that may arise as a consequence of these strategies. These processes and controls seek to preserve our ability to profit from certain marketing, trading and asset optimization strategies while mitigating our exposure to potential losses. You should see Item 7A, entitled "Quantitative and Qualitative Disclosures About Market Risk" for more information about the market risks associated with these strategies at December 31, 2017.

*Transportation.* We ship our coal to domestic customers by means of railcars, barges, or trucks, or a combination of these means of transportation. We generally sell coal used for domestic consumption free on board (f.o.b.) at the mine or nearest loading facility. Our domestic customers normally bear the costs of transporting coal by rail, barge or truck.

Historically, most domestic electricity generators have arranged long-term shipping contracts with rail, trucking or barge companies to assure stable delivery costs. Transportation can be a large component of a purchaser's total cost. Although the purchaser pays the freight, transportation costs still are important to coal mining companies because the purchaser may choose a supplier largely based on cost of transportation. Transportation costs borne by the customer vary greatly based on each customer's proximity to the mine and our proximity to the loadout facilities. Trucks and overland conveyors haul coal over shorter distances, while barges, Great Lake carriers and ocean vessels move coal to export markets and domestic markets requiring shipment over the Great Lakes and several river systems.

Most coal mines are served by a single rail company, but much of the Powder River Basin is served by two rail carriers: the Burlington Northern-Santa Fe railroad and the Union Pacific railroad; and our Coal Mac mine is served by both the CSX and Norfolk Souther railroads.. We generally transport coal produced at our Appalachian mining complexes via the CSX railroad or the Norfolk Southern railroad. Besides rail deliveries, some customers in the eastern United States rely on a river barge system.

We generally sell coal to international customers at an export terminal, and we are usually responsible for the cost of transporting coal to the export terminals. We transport our coal to Atlantic coast terminals, Pacific cost terminals or terminals along the Gulf of Mexico for transportation to international customers. Our international customers are generally responsible for paying the cost of ocean freight. We may also sell coal to international customers delivered to an unloading facility at the destination country.

We own a 35% interest in Dominion Terminal Associates, a partnership that operates a ground storage-to-vessel coal transloading facility in Newport News, Virginia. The facility has a rated throughput capacity of 20 million tons of coal per year and ground storage capacity of approximately 1.7 million tons. The facility primarily serves international customers, as well as domestic coal users located along the Atlantic coast of the United States. From time-to-time, we may lease a portion of our port capacity to third parties.

#### Competition

The coal industry is intensely competitive. The most important factors on which we compete are coal quality, delivered costs to the customer and reliability of supply. Our principal domestic competitors include Blackhawk Mining LLC, Blackjewel LLC, Contura Energy, Coronado Coal LLC, Corsa Coal Corp., Cloud Peak Energy, Peabody Energy Corp. and Ramaco Resources. Some of these coal producers are larger than we are and have greater financial resources and larger reserve bases than we do. We also compete directly with a number of smaller producers in each of the geographic regions in which we operate, as well as companies that produce coal from one or more foreign countries, such as Australia, Colombia, Indonesia and South Africa.

Additionally, coal competes with other fuels, such as natural gas, nuclear energy, hydropower, wind, solar and petroleum, for steam and electrical power generation. Costs and other factors relating to these alternative fuels, such as safety and environmental considerations, affect the overall demand for coal as a fuel.

#### **Suppliers**

Principal supplies used in our business include petroleum-based fuels, explosives, tires, steel and other raw materials as well as spare parts and other consumables used in the mining process. We use third-party suppliers for a significant portion of our equipment rebuilds and repairs, drilling services and construction. We use sole source suppliers for certain parts of our business such as explosives and fuel, and preferred suppliers for other parts of our business such as dragline and shovel parts and related services. We believe adequate substitute suppliers are available. For more information about our suppliers, you should see Item 1A, "Risk Factors-Increases in the costs of mining and other industrial supplies, including steel-based supplies, diesel fuel and rubber tires, or the inability to obtain a sufficient quantity of those supplies, could negatively affect our operating costs or disrupt or delay our production."

#### **Environmental and Other Regulatory Matters**

Federal, state and local authorities regulate the U.S. coal mining industry with respect to matters such as employee health and safety and the environment, including the protection of air quality, water quality, wetlands, special status species of plants and animals, land uses, cultural and historic properties and other environmental resources identified during the permitting process. Reclamation is required during production and after mining has been completed. Materials used and generated by mining operations must also be managed according to applicable regulations and law. These laws have, and will continue to have, a significant effect on our production costs and our competitive position.

We endeavor to conduct our mining operations in compliance with applicable federal, state and local laws and regulations. However, due in part to the extensive, comprehensive and changing regulatory requirements, violations during mining operations occur from time to time. We cannot assure you that we have been or will be at all times in complete compliance with such laws and regulations. Expenditures we incur to maintain compliance with all applicable federal and state laws have been and are expected to continue to be significant. Federal and state mining laws and regulations require us to obtain surety bonds to guarantee performance or payment of certain long-term obligations, including mine closure and reclamation costs, federal and state workers' compensation benefits, coal leases and other miscellaneous obligations. Compliance with these laws has substantially increased the cost of coal mining for domestic coal producers.

Future laws, regulations or orders, as well as future interpretations and more rigorous enforcement of existing laws, regulations or orders, may require substantial increases in equipment and operating costs and delays, interruptions or a termination of operations, the extent to which we cannot predict. Future laws, regulations or orders may also cause coal to become a less attractive fuel source, thereby reducing coal's share of the market for fuels and other energy sources used to generate electricity. As a result, future laws, regulations or orders may adversely affect our mining operations, cost structure or our customers' demand for coal.

The following is a summary of the various federal and state environmental and similar regulations that have a material impact on our business:

Mining Permits and Approvals. Numerous governmental permits or approvals are required for mining operations. When we apply for these permits and approvals, we may be required to prepare and present to federal, state or local authorities data pertaining to the effect or impact that any proposed production or processing of coal may have upon the environment. For example, in order to obtain a federal coal lease, an environmental impact statement must be prepared to assist the BLM in determining the potential environmental impact of lease issuance, including any collateral effects from the mining, transportation and burning of coal, which may in some cases include a review of impacts on climate change. The authorization, permitting and implementation requirements imposed by federal, state and local authorities may be costly and time consuming and may delay commencement or continuation of mining operations. In the states where we operate, the applicable laws and regulations also provide that a mining permit or modification can be delayed, refused or revoked if officers, directors, shareholders with specified interests or certain other affiliated entities with specified interests in the applicant or permittee have, or are affiliated with another entity that has, outstanding permit violations. Thus, past or ongoing violations of applicable laws and regulations could provide a basis to revoke existing permits and to deny the issuance of additional permits.

In order to obtain mining permits and approvals from federal and state regulatory authorities, mine operators must submit a reclamation plan for restoring, upon the completion of mining operations, the mined property to its prior condition or other authorized use. Typically, we submit the necessary permit applications several months or even years before we plan to begin mining a new area. Some of our required permits are becoming increasingly more difficult and expensive to obtain, and the application review processes are taking longer to complete and becoming increasingly subject to challenge, even after a permit has been issued.

Under some circumstances, substantial fines and penalties, including revocation or suspension of mining permits, may be imposed under the laws described above. Monetary sanctions and, in severe circumstances, criminal sanctions may be imposed for failure to comply with these laws.

Surface Mining Control and Reclamation Act. The Surface Mining Control and Reclamation Act, which we refer to as SMCRA, establishes mining, environmental protection, reclamation and closure standards for all aspects of surface mining as well as many aspects of underground mining. Mining operators must obtain SMCRA permits and permit renewals from the Office of Surface Mining, which we refer to as OSM, or from the applicable state agency if the state agency has obtained regulatory primacy. A state agency may achieve primacy if the state regulatory agency develops a mining regulatory program that is no less stringent than the federal mining regulatory program under SMCRA. All states in which we conduct mining operations have achieved primacy and issue permits in lieu of OSM.

In 1999, a federal court in West Virginia ruled that the stream buffer zone rule issued under SMCRA prohibited most excess spoil fills. While the decision was later reversed on jurisdictional grounds, the extent to which the rule applied to fills was left unaddressed. On December 12, 2008, OSM finalized a rulemaking regarding the interpretation of the stream buffer zone provisions of SMCRA which confirmed that excess spoil from mining and refuse from coal preparation could be placed in permitted areas of a mine site that constitute waters of the United States. That rule, however, was subject to a challenge in federal court. In addition, on November 30, 2009, OSM announced that it would re-examine and reinterpret the regulations finalized eleven months earlier. On February 20, 2014, the federal court vacated the 2008 rule. On December 22, 2014, OSM published the final revisions to the stream buffer zone rule in the Federal Register. The revisions reinstated the previous version of the rule, but did not announce a new interpretation of the rule regarding the ability to construct excess spoil fills. On December 19, 2016, OSM finalized the "Stream Protection Rule," a re-written version of the stream buffer zone rule which would have required coal operators to restrict mining within 100 feet of waterways. The rule would have also required states to impose additional information gathering and monitoring at and around coal mining sties and would have mandated new financial assurance and reclamation requirements. This rule could have restricted coal producers' ability to develop new mines, or could have required coal producers to modify existing operations, curtailing surface mine operations in and near streams, especially in Appalachia. However, on February 2, 2017, Congress voted to repeal the stream protection rule under the Congressional Review Act. President Trump signed the bill repealing the rule on February 16, 2017.

SMCRA permit provisions include a complex set of requirements which include, among other things, coal prospecting; mine plan development; topsoil or growth medium removal and replacement; selective handling of overburden materials; mine pit backfilling and grading; disposal of excess spoil; protection of the hydrologic balance; subsidence control for underground mines; surface runoff and drainage control; establishment of suitable post mining land uses; and revegetation. We begin the process of preparing a mining permit application by collecting baseline data to adequately characterize the pre-mining environmental conditions of the permit area. This work is typically conducted by third-party consultants with specialized expertise and includes surveys and/or assessments of the following: cultural and historical resources; geology; soils; vegetation; aquatic organisms; wildlife; potential for threatened, endangered or other special status species; surface and ground water hydrology; climatology; riverine and riparian habitat; and wetlands. The geologic data and information derived from the other surveys and/or assessments are used to develop the mining and reclamation plans presented in the permit application. The mining and reclamation plans address the provisions and performance standards of the state's equivalent SMCRA regulatory program, and are also used to support applications for other authorizations and/or permits required to conduct coal mining activities. Also included in the permit application is information used for documenting surface and mineral ownership, variance requests, access roads, bonding information, mining methods, mining phases, other agreements that may relate to coal, other minerals, oil and gas rights, water rights, permitted areas, and ownership and control information required to determine compliance with OSM's Applicant Violator System, including the mining and compliance history of officers, directors and principal owners of the entity.

Once a permit application is prepared and submitted to the regulatory agency, it goes through an administrative completeness review and a thorough technical review. Also, before a SMCRA permit is issued, a mine operator must submit a bond or otherwise secure the performance of all reclamation obligations. After the application is submitted, a public notice or advertisement of the proposed permit is required to be given, which begins a notice period that is followed by a public comment period before a permit can be issued. It is not uncommon for a SMCRA mine permit application to take over a year to prepare, depending on the size and complexity of the mine, and anywhere from six months to two years or even longer for the permit to be issued. The variability in time frame required to prepare the application and issue the permit can be attributed primarily to the various regulatory authorities' discretion in the handling of comments and objections relating to the project received from the general public and other agencies. Also, it is not uncommon for a permit to be delayed as a result of litigation related to the specific permit or another related company's permit.

In addition to the bond requirement for an active or proposed permit, the Abandoned Mine Land Fund, which was created by SMCRA, requires a fee on all coal produced. The proceeds of the fee are used to restore mines closed or abandoned prior to SMCRA's adoption in 1977. The current fee is \$0.28 per ton of coal produced from surface mines and \$0.12 per ton of coal produced from underground mines. In 2017, we recorded \$24.6 million of expense related to these reclamation fees.

*Surety Bonds*. Mine operators are often required by federal and/or state laws, including SMCRA, to assure, usually through the use of surety bonds, payment of certain long-term obligations including mine closure or reclamation costs, federal and state workers' compensation costs, coal leases and other miscellaneous obligations. Although surety bonds are usually noncancelable during their term, many of these bonds are renewable on an annual basis.

The costs of these bonds have widely fluctuated in recent years while the market terms of surety bonds have generally hardened for mine operators. These changes in the terms of the bonds have been accompanied at times by a decrease in the number of companies willing to issue surety bonds. As of December 31, 2017, we posted an aggregate of approximately \$531.7 million in surety bonds for reclamation purposes and secured \$10.0 million in letters of credit and cash for reclamation bonding obligations. In addition, we had approximately \$161.6 million of surety bonds, cash and letters of credit outstanding at December 31, 2017 to secure workers' compensation, coal lease and other obligations.

For additional information, please see "Failure to obtain or renew surety bonds on acceptable terms could affect our ability to secure reclamation and coal lease obligations and, therefore, our ability to mine or lease coal, and a loss or reduction in our ability to self-bond could have a material, adverse effect on our business and results of operations," contained in Item 1A, "Risk Factors—Risk Related to Our Operations," for a discussion of certain risks associated with our surety bonds.

Mine Safety and Health. Stringent safety and health standards have been imposed by federal legislation since Congress adopted the Mine Safety and Health Act of 1969. The Mine Safety and Health Act of 1977 significantly expanded the enforcement of safety and health standards and imposed comprehensive safety and health standards on all aspects of mining operations. In addition to federal regulatory programs, all of the states in which we operate also have programs aimed at improving mine safety and health. Collectively, federal and state safety and health regulation in the coal mining industry is among the most comprehensive and pervasive systems for the protection of employee health and safety affecting any segment of U.S. industry.

Under the Black Lung Benefits Revenue Act of 1977 and the Black Lung Benefits Reform Act of 1977, each coal mine operator must secure payment of federal black lung benefits to claimants who are current and former employees and to a trust fund for the payment of benefits and medical expenses to claimants who last worked in the coal industry prior to July 1, 1973. The trust fund is funded by an excise tax on production of up to \$1.10 per ton for coal mined in underground operations and up to \$0.55 per ton for coal mined in surface operations. These amounts may not exceed 4.4% of the gross sales price. This excise tax does not apply to coal shipped outside the United States. In 2017, we recorded \$48.7 million of expense related to this excise tax.

Clean Air Act. The federal Clean Air Act and similar state and local laws that regulate air emissions affect coal mining directly and indirectly. Direct impacts on coal mining and processing operations include Clean Air Act permitting requirements and emissions control requirements relating to particulate matter which may include controlling fugitive dust. The Clean Air Act also indirectly affects coal mining operations, for example, by extensively regulating the emissions of fine particulate matter measuring 2.5 micrometers in diameter or smaller, sulfur dioxide, nitrogen oxides, mercury and other compounds emitted by coal-fueled power plants and industrial boilers, which are the largest end-users of our coal. Continued tightening of the already stringent regulation of emissions is likely, such as the Mercury and Air Toxics Standard (MATS), finalized in 2011 and discussed in more detail below. In addition, the U.S. Environmental Protection Agency, which we refer to as the EPA, has issued regulations on additional emissions, such as greenhouse gases (GHG's), from new, modified, reconstructed and existing electric generating units, including coal-fired plants. Other GHG regulations apply to industrial boilers (see discussion of Climate Change, below). These regulations could eventually reduce the demand for coal.

Clean Air Act requirements that may directly or indirectly affect our operations include the following:

- Acid Rain. Title IV of the Clean Air Act, promulgated in 1990, imposed a two-phase reduction of sulfur dioxide emissions by electric utilities.
   Phase II became effective in 2000 and applies to all coal-fueled power plants with a capacity of more than 25-megawatts. Generally, the affected power plants have sought to comply with these requirements by switching to lower sulfur fuels, installing pollution control devices, reducing electricity generating levels or purchasing or trading sulfur dioxide emissions allowances. Although we cannot accurately predict the future effect of this Clean Air Act provision on our operations, we believe that implementation of Phase II has been factored into the pricing of the coal market.
- Particulate Matter. The Clean Air Act requires the EPA to set national ambient air quality standards, which we refer to as NAAQS, for certain pollutants associated with the combustion of coal, including sulfur dioxide, particulate matter, nitrogen oxides and ozone. Areas that are not in compliance with these standards, referred to as non-attainment areas, must take steps to reduce emissions levels. For example, NAAQS currently exist for particulate matter measuring 10 micrometers in diameter or smaller (PM10) and for fine particulate matter measuring 2.5 micrometers in diameter or smaller (PM2.5), and the EPA revised the PM2.5 NAAQS on December 14, 2012, making it more stringent. The states were required to make recommendations on nonattainment designations for the new NAAQS in late 2013. The EPA issued final designations for most areas of the country in 2012 and made some revisions in 2015. Individual states must now identify the sources of emissions and develop emission reduction plans. These plans may be state-specific or regional in scope. Under the Clean Air Act, individual states have up to 12 years from the date of designation to secure emissions reductions from sources contributing to the problem. Future regulation and enforcement of the new PM2.5 standard, as well as future revisions of PM standards, will affect many power plants, especially coal-fueled power plants, and all plants in non-attainment areas.
- Ozone. On October 26, 2015, the EPA published a final rule revising the existing primary and secondary NAAQS for ozone, reducing them to 70ppb on an 8-hour average. On November 17, 2016, the EPA issued a proposed implementation rule on non-attainment area classification an state implementation plans (SIPS). Significant additional emission control expenditures will likely be required at certain coal-fueled power plants to meet the new stricter NAAQS. Nitrogen oxides, which are a byproduct of coal combustion, are classified as an ozone precursor. As a result, emissions control requirements for new and expanded coal-fueled power plants and industrial boilers will continue to become more demanding in the years ahead. A suit challenging the EPA's 2015 Ozone NAAQS, *Murray Energy Corp. v. EPA*, is currently pending in the United States Court of Appeals for the District of Columbia, which we refer to as the D.C. Circuit. However, on April 11, 2017, the D.C. Circuit granted the EPA's motion, which cites President Trump's March 28, 2017 Energy Independence Executive Order, to indefinitely delay any decision on the challenges. The EPA did not meet the October 1, 2017 deadline for designating non-attainment areas but, on November 6, 2017, issued final designations for areas in the United States representing approximately 85% of the U.S. counties that would take effect sixty days after the notice is

published in the Federal Register. For the remaining areas of the United States, the EPA has not yet prepared final designations but plans to do so in a separate future action.

- NOx SIP Call. The Nitrogen Oxides State Implementation Plan (NOx SIP) Call program was established by the EPA in October 1998 to reduce the transport of ozone on prevailing winds from the Midwest and South to states in the Northeast, which said that they could not meet federal air quality standards because of migrating pollution. The program was designed to reduce nitrous oxide emissions by one million tons per year in 22 eastern states and the District of Columbia. Phase II reductions were required by May 2007. As a result of the program, many power plants were required to install additional emission control measures, such as selective catalytic reduction devices. Installation of additional emission control measures has made it more costly to operate coal-fueled power plants, which could make coal a less attractive fuel.
- *Interstate Transport*. The EPA finalized the Clean Air Interstate Rule, which we refer to as CAIR, in March 2005. CAIR called for power plants in 28 Eastern states and the District of Columbia to reduce emission levels of sulfur dioxide and nitrous oxide, which could lead to non-attainment of PM2.5 and ozone NAAQS in downwind states (interstate transport), pursuant to a cap and trade program similar to the system now in effect for acid deposition control. In July 2008, in *State of North Carolina v. EPA* and consolidated cases, the D.C. Circuit disagreed with the EPA's reading of the Clean Air Act and vacated CAIR in its entirety. In December 2008, the D.C. Circuit revised its remedy and remanded the rule to the EPA. The EPA proposed a revised transport rule on August 2, 2010 (75 Fed. Reg. 45209) to address attainment of the 1997 ozone NAAQS and the 2006 PM2.5 NAAQS. The rule was finalized as the Cross State Air Pollution Rule (CSAPR) on July 6, 2011, with compliance required for SO2 reductions beginning January 1, 2012 and compliance with NOx reductions required by May 1, 2012. Numerous appeals of the rule were filed and, on August 21, 2012, the D.C. Circuit vacated the rule, leaving the EPA to continue implementation of the CAIR. Controls required under the CAIR, especially in conjunction with other rules may have affected the market for coal inasmuch as multiple existing coal fired units were being retired rather than having required controls installed.

The U.S. Supreme Court agreed to hear the EPA's appeal of the decision vacating CSAPR and on April 29, 2014, issued an opinion reversing the August 21, 2012 D.C. Circuit decision, remanding the case back to the D.C. Circuit. The EPA then requested that the court lift the CSAPR stay and toll the CSAPR compliance deadlines by three years. On October 23, 2014, the D.C. Circuit granted the EPA's request, and that court later dismissed all pending challenges to the rule on July 28, 2015 but it remanded some state budgets to EPA for further consideration. CSAPR Phase 1 implementation began in 2015, with Phase 2 beginning in 2017. CSAPR generally requires greater reductions than under CAIR. As a result, some coal-fired power plants will be required to install costly pollution controls or shut down which may adversely affect the demand for coal. Finally, in October 2016, the EPA issued an update to the CSAPR to address interstate transport of air pollution under the more recent 2008 ozone NAAQS and the state budgets remanded by the D.C. Circuit. Consolidated judicial challenges to the rule are now pending, but on August 10, 2017, the D.C. Circuit suspended briefing in the litigation after industry petitioners challenging the rule requested to delay proceedings so EPA can determine whether to reconsider the revised CSAPR. If the rule is upheld, it is likely the CSAPR update will increase the pressure to install controls or shut down units, which may further adversely affect the demand for coal.

Mercury. In February 2008, the D.C. Circuit vacated the EPA's Clean Air Mercury Rule (CAMR), which was promulgated to reduce mercury emissions from coal-fired power plants and remanded it to the EPA for reconsideration. In response, the EPA announced an Electric Generating Unit (EGU) Mercury and Air Toxics Standard (MATS) on December 16, 2011. The MATS was finalized April 16, 2012, and required compliance for most plants by 2015. In addition, before the court decision vacating the CAMR, some states had either adopted the CAMR or adopted state-specific rules to regulate mercury emissions from power plants that are more stringent than the CAMR. MATS compliance, coupled with state mercury and air toxics laws and other factors have required many plants to install costly controls, re-fire with natural gas or to retire, which may adversely affect the demand for coal.

MATS was challenged in the D.C. Circuit, which upheld the rule on April 15, 2013. Petitioners successfully obtained Supreme Court review, and on June 29, 2015, the Supreme Court issued a 5-4 decision striking down the final rule based on the EPA's failure to consider economic costs in determining whether to regulate. The case was remanded to the D.C. Circuit. The EPA began reconsideration of costs, and petitioners unsuccessfully sought a stay of the rule in the Supreme Court in February 2016. In April 2016, the EPA issued a MATS 2016 Supplemental Finding, a final finding that it is appropriate and necessary to set standards for emissions of air toxics from coal- and oil-fired power plants. That finding is now being challenged in court. Therefore, the rule

remains in effect until further order of the D.C. Circuit. The D.C. Circuit denied petitioners' motion to temporarily halt the pending litigation to allow the new administration to evaluate whether it can resolve any issues raised in the case. However, in April 2017, the EPA requested a delay in the D.C. Circuit proceedings while EPA is reviewing the determinations of the prior administration. Hence, while MATS will likely continue to impact coal-fueled generation as discussed above for at least the near term, the future course of the Rule is unclear.

• Regional Haze. The EPA has initiated a regional haze program designed to protect and improve visibility at and around national parks, national wilderness areas and international parks, particularly those located in the southwest and southeast United States. Under the Regional Haze Rule, affected states were required to submit regional haze SIPs by December 17, 2007, that, among other things, were to identify facilities that would have to reduce emissions and comply with stricter emission limitations. The vast majority of states failed to submit their plans by December 17, 2007, and the EPA issued a Finding of Failure to Submit plans on January 15, 2009 (74 Fed. Reg. 2392). The EPA had taken no enforcement action against states to finalize implementation plans and was slowly dealing with the state Regional Haze SIPs that were submitted, which resulted in the National Parks Conservation Association commencing litigation in the D.C. Circuit on August 3, 2012, against the EPA for failure to enforce the rule (National Parks Conservation Act v. EPA, D.C. Cir.). Industry groups, including the Utility Air Regulatory Group have intervened (Utility Air Regulatory Group v. EPA. D.C. Cir 12-1342, 8/6/2012).

The EPA ultimately agreed in a consent decree with environmental groups to impose regional haze federal implementation plans (FIPs) or to take action on regional haze SIPs before the agency for 42 states and the District of Columbia. The EPA has completed those actions for all but several states in its first planning period (2008-2010). In many eastern states, the EPA has allowed states to meet "best available retrofit control technology" (BART) requirements for power plants through compliance with CAIR and CSAPR (a policy under pending litigation). Other states have had BART imposed on a case-by-case basis, and where the EPA found SIPs deficient, it disapproved them and issued FIPs. It is possible that the EPA may continue to increase the stringency of control requirements imposed under the Regional Haze Program as it moves toward the next planning period, which could be delayed until 2021.

This program may result in additional emissions restrictions from new coal-fueled power plants whose operations may impair visibility at and around federally protected areas. This program may also require certain existing coal-fueled power plants to install additional control measures designed to limit haze-causing emissions, such as sulfur dioxide, nitrogen oxides, volatile organic chemicals and particulate matter. These limitations could affect the future market for coal. However, on January 18, 2018, EPA announced that it was revisiting the 2017 Regional Haze Rule revisions, and announced an intent to commence a new rulemaking. This proceeding may slow or even roll back certain Regional Haze requirements.

• *New Source Review.* A number of pending regulatory changes and court actions are affecting the scope of the EPA's new source review program, which under certain circumstances requires existing coal-fueled power plants to install the more stringent air emissions control equipment required of new plants. The new source review program is continually revised and such revisions may impact demand for coal nationally.

Climate Change. Carbon dioxide, which is considered to be a greenhouse gas, is a by-product of burning coal. Global climate issues, including with respect to greenhouse gases such as carbon dioxide and the relationship that greenhouse gases may have with perceived global warming, continue to attract significant public and scientific attention. For example, the Fourth and Fifth Assessment Reports of the Intergovernmental Panel on Climate Change have expressed concern about the impacts of human activity, especially from fossil fuel combustion, on global climate issues. As a result of the public and scientific attention, several governmental bodies increasingly are focusing on global climate issues and, more specifically, levels of emissions of carbon dioxide from coal combustion by power plants. Future regulation of greenhouse gas emissions in the United States could occur pursuant to future U.S. treaty obligations, statutory or regulatory changes and the federal, state or local level or otherwise.

Demand for coal also may be impacted by international efforts to reduce emissions of greenhouse gases. For example, in December 2015, representatives of 195 nations reached a climate accord that will, for the first time, commit participating countries to lowering greenhouse gas emissions. Further, the United States and a number of international development banks, such as the World Bank, the European Investment Bank and European Bank for Reconstruction and Development, have announced that they will no longer provide financing for the development of new coal-fueled power plants, subject to very narrow exceptions.

Although the U.S. Congress has considered various legislative proposals that would address global climate issues and greenhouse gas emissions, no such federal proposals have been adopted into law to date. In the absence of U.S. federal legislation on these topics, the U.S. Environmental Protection Agency (the "EPA") has been the primary source of federal oversight, although future regulation of greenhouse gases and global climate matters in the United States could occur pursuant to future U.S. treaty obligations, statutory or regulatory changes under the Clean Air Act, federal adoption of a greenhouse gas regulatory scheme or otherwise.

In 2007, the U.S. Supreme Court held that the EPA has authority under the Clean Air Act to regulate carbon dioxide emissions from automobiles and can decide against regulation only if the EPA determines that carbon dioxide does not significantly contribute to climate change and does not endanger public health or the environment. Although the Supreme Court's holding did not expressly involve the EPA's authority to regulate greenhouse gas emissions from stationary sources, such as coal-fueled power plants, the EPA since has determined on its own that it has the authority to regulate greenhouse gas emissions from power plants, and the EPA has published a formal determination that six greenhouse gases, including carbon dioxide, endanger both the public health and welfare of current and future generations.

In 2014, the EPA proposed a sweeping rule, known as the "Clean Power Plan," to cut carbon emissions from existing electric generating units, including coal-fired power plants. A final version of the Clean Power Plan was adopted in August 2015. The final version of the Clean Power Plan aims to reduce carbon dioxide emissions from electrical power generation by 32% by 2030 relative to 2005 levels through reduction of emissions from coal-burning power plants and increased use of renewable energy and energy conservation methods. Under the Clean Power Plan, states are free to reduce emissions by various means and must submit emissions reduction plans to the EPA by September 2016 or, with an approved extension, September 2018. If a state has not submitted a plan by then, the Clean Power Plan authorizes the EPA to impose its own plan on that state. In order to determine a state's goal, the EPA has divided the country into three regions based on connected regional electricity grids. States are to implement their plans by focusing on (i) increasing the generation efficiency of existing fossil fuel plants, (ii) substituting lower carbon dioxide emitting natural gas generation for coal-powered generation and (iii) substituting generation from new zero carbon dioxide emitting renewable sources for fossil fuel powered generation. States are permitted to use regionally available low carbon generation sources when substituting for in-state coal generation and coordinate with other states to develop multi-state plans. Following the adoption, 27 states sued the EPA, claiming that the EPA overstepped its legal authority in adopting the Clean Power Plan. In February 2016, the U.S. Supreme Court ordered the EPA to halt enforcement of the Clean Power Plan until a lower court rules on the lawsuit and until the Supreme Court determines whether or not to hear the case. In October 2017, EPA commenced rulemaking proceedings to rescind the Clean Power Plan, and in December 2017, EPA published an Advanced Notice of Proposed Rulemaking ann

In a parallel litigation, 25 states and other parties filed lawsuits challenging the EPA's final New Source Performance Standards rules, which we refer to as NSPS, for carbon dioxide emissions from new, modified, and reconstructed power plants under the Clean Air Act. One of the primary issues in these lawsuits is the EPA's establishment of standards of performance based on technologies including carbon capture and sequestration, which we refer to as CCS. New coal plants cannot meet the new standards unless they implement CCS, which reportedly is not yet commercially available or technically feasible. In conjunction with EPA's proposal to rescind the Clean Power Plan, EPA also requested a stay of the NSPS litigation. The D.C. Circuit granted the request, and the litigation has been held in abeyance since then.

In December 2015, 195 nations (including United States) signed the Paris Agreement, a long-term, international framework convention designed to address climate change over the next several decades. This agreement entered into force in November 2016 after more than 70 countries, including the United States, ratified or otherwise agreed to be bound by the agreement. The United States was among the countries that submitted its declaration of intended greenhouse gas reductions in early 2015, stating its intention to reduce U.S. greenhouse gas emissions by 26-28% by 2025 compared to 2005 levels. Whether and to what extent the United States meets its stated intention likely depends on several factors, including whether the presently-stayed Clean Power Plan (or a comparable alternative) is implemented. On June 1, 2017, The Trump Administration announced the United States was withdrawing from the Paris Agreement. Regardless of the extent to which the United States ultimately participates in these reductions, over the long term, international participation in the Paris Agreement framework could reduce overall demand for coal which could have a material adverse impact on us. These effects could be more adverse to the extent the United States ultimately participates in these reductions (whether via the Paris Agreement or otherwise).

Several U.S. states have enacted legislation establishing greenhouse gas emissions reduction goals or requirements or joined regional greenhouse gas reduction initiatives. Some states also have enacted legislation or regulations requiring electricity suppliers to use renewable energy sources to generate a certain percentage of power or that provide financial incentives to electricity suppliers for using renewable energy sources. For example, nine northeastern states currently are members of the Regional Greenhouse Gas Initiative, which is a mandatory cap-and-trade program established in 2005 to cap regional carbon dioxide emissions from power plants. Six midwestern states and one Canadian province entered into the Midwestern Regional Greenhouse Gas Reduction Accord to establish voluntary regional greenhouse gas reduction targets and develop a voluntary multi-sector cap-and-trade system to help meet the targets, although it has been reported that the members no longer are actively pursuing the group's activities. Lastly, California and Quebec remain members of the Western Climate Initiative, which was formed in 2008 to establish a voluntary regional greenhouse gas reduction goal and develop market-based strategies to achieve emissions reductions, and those two jurisdictions have adopted their own greenhouse gas cap-and-trade regulations. Several states and provinces that originally were members of these organizations, as well as some current members, have joined the new North America 2050 initiative, which seeks to reduce greenhouse gas emissions and create economic opportunities aside from cap-and-trade programs. Any particular state, or any of these or other regional group, may have or adopt in the future rules or policies that cause some users of coal to switch from coal to a lower carbon fuel. There can be no assurance at this time that a carbon dioxide cap-and-trade-program, a carbon tax or other regulatory or policy regime, if implemented by any one or more states or regions in which our customers operate

Clean Water Act. The federal Clean Water Act (sometimes shortened to CWA) and corresponding state and local laws and regulations affect coal mining operations by restricting the discharge of pollutants, including dredged and fill materials, into waters of the United States. The Clean Water Act provisions and associated state and federal regulations are complex and subject to amendments, legal challenges and changes in implementation. Recent court decisions and regulatory actions have created uncertainty over Clean Water Act jurisdiction and permitting requirements that could variously increase or decrease the cost and time we expend on Clean Water Act compliance.

The scope of waters that fall within the Clean Water Act's jurisdiction is expansive and may include features not commonly understood to be a stream or wetland. In June 2015, EPA issued a new rule defining the scope of "waters of the United States" (WOTUS) that are subject to regulation. The WOTUS rule was challenged by a number of states and private parties in both district and circuit courts. The actions in the circuit courts were consolidated in the United States Court of Appeals for the Sixth Circuit and in October 2015 that court stayed the WOTUS rule on a nationwide basis. In January 2018, the Supreme Court ruled that challenges to the WOTUS rule must be made to the appropriate federal district courts rather than the Sixth Circuit. The Supreme Court's ruling will likely cause the nationwide stay to be lifted, which may result in piecemeal litigation over stays of the rule by the various district courts in which challenges to the rule have been filed. In December 2017, EPA and the Corps proposed a rule to repeal the WOTUS rule and are scheduled to propose a replacement to the WOTUS rule in May 2018.

Clean Water Act requirements that may directly or indirectly affect our operations include the following:

• Water Discharge. Section 402 of the Clean Water Act creates a process for establishing effluent limitations for discharges to streams that are protective of water quality standards through the National Pollutant Discharge Elimination System, which we refer to as the NPDES, or an equally stringent program delegated to a state regulatory agency. Regular monitoring, reporting and compliance with performance standards are preconditions for the issuance and renewal of NPDES permits that govern discharges into waters of the United States, especially on selenium, sulfate and specific conductance. Discharges that exceed the limits specified under NPDES permits can lead to the imposition of penalties, and persistent non-compliance could lead to significant penalties, compliance costs and delays in coal production. In addition, the imposition of future restrictions on the discharge of certain pollutants into waters of the United States could increase the difficulty of obtaining and complying with NPDES permits, which could impose additional time and cost burdens on our operations. You should see Item 3, "Legal Proceedings," for more information about certain regulatory actions pertaining to our operations.

Discharges of pollutants into waters that states have designated as impaired (i.e., as not meeting present water quality standards) are subject to Total Maximum Daily Load, which we refer to as TMDL, regulations. The TMDL regulations establish a process for calculating the maximum amount of a pollutant that a water body can receive while maintaining state water quality standards. Pollutant loads are allocated among the various sources that discharge pollutants into that water body. Mine operations that discharge into water bodies designated as impaired will be required to meet new TMDL allocations. The adoption of more stringent TMDL-related allocations for our coal mines could require more costly water treatment and could adversely affect our coal production.

The Clean Water Act also requires states to develop anti-degradation policies to ensure that non-impaired water bodies continue to meet water quality standards. The issuance and renewal of permits for the discharge of pollutants to waters that have been designated as "high quality" are subject to anti-degradation review that may increase the costs, time and difficulty associated with obtaining and complying with NPDES permits.

Under the Clean Water Act, citizens may sue to enforce NPDES permit requirements. Beginning in 2012, multiple citizens' suits were filed in West Virginia against mine operators for alleged violations of NPDES permit conditions requiring compliance with West Virginia's water quality standards. Some of the lawsuits alleged violations of water quality standards for selenium, whereas others alleged that discharges of conductivity and sulfate were causing violations of West Virginia water quality standards that prohibit adverse effects to aquatic life. The suits sought penalties as well as injunctive relief that would limit future discharges of selenium, conductivity or sulfate through the implementation of expensive treatment technologies. The federal district court for the Southern District of West Virginia has ruled in favor of the citizen suit groups in multiple suits alleging violations of the water quality standard for selenium and in two suits alleging violations of water quality standards due to discharge of conductivity (one of which was upheld on appeal by the United States Court of Appeals for the Fourth Circuit in January 2017). Additional rulings requiring operators to reduce their discharges of selenium, conductivity or sulfate could result in large treatment expenses for mine operators.

Citizens may also sue under the Clean Water Act when pollutants are being discharged without NPDES permits. Beginning in 2013, multiple citizens' suits were filed in West Virginia against landowners alleging ongoing discharges of pollutants, including selenium and conductivity, from valley fills at reclaimed mining sites. In each case, the reclamation bond had been released and the mining and NPDES permits had been terminated following the completion of reclamation. While it is difficult to predict the outcome of such suits, any determination that discharges from valley fills require NPDES permits could result in increased compliance costs following the completion of mining at our operations.

• Dredge and Fill Permits. Many mining activities, such as the development of refuse impoundments, fresh water impoundments, refuse fills, valley fills, and other similar structures, may result in impacts to waters of the United States, including wetlands, streams and, in certain instances, man-made conveyances that have a hydrologic connection to such streams or wetlands. Under the Clean Water Act, coal companies are required to obtain a Section 404 permit from the Army Corps of Engineers, which we refer to as the Corps, prior to conducting such mining activities. The Corps is authorized to issue general "nationwide" permits for specific categories of activities that are similar in nature and that are determined to have minimal adverse effects on the environment. Permits issued pursuant to Nationwide Permit 21, which we refer to as NWP 21, generally authorize the disposal of dredged and fill material from surface coal mining activities into waters of the United States, subject to certain restrictions. Since March 2007, permits under NWP 21 were reissued for a five-year period with new provisions intended to strengthen environmental protections. There must be appropriate mitigation in accordance with nationwide general permit conditions rather than less restricted state-required mitigation requirements, and permit holders must receive explicit authorization from the Corps before proceeding with proposed mining activities.

Notwithstanding the additional environmental protections designed in the NWP 21, on July 15, 2009, the Corps proposed to immediately suspend the use of NWP 21 in six Appalachian states, including West Virginia, Kentucky and Virginia where the Company conducts operations. On June 17, 2010, the Corps announced that it had suspended the use of NWP 21 in the same six states although it remained for use elsewhere. In February 2012, the Corps proposed to reissue NWP 21, albeit with significant restrictions on the acreage and length of stream channel that can be filled in the course of mining operations. The Corps' decisions regarding the use of NWP 21 does not prevent the Company's operations from seeking an individual permit under § 404 of the CWA, nor does it restrict an operation from utilizing another version of the nationwide permit, NWP 50, authorized for small underground coal mines that must construct fills as part of their mining operations.

Resource Conservation and Recovery Act. The Resource Conservation and Recovery Act, which we refer to as RCRA, may affect coal mining operations through its requirements for the management, handling, transportation and disposal of hazardous wastes. Many mining wastes are excluded from the regulatory definition of hazardous wastes, and coal mining operations covered by SMCRA permits are by statute exempted from RCRA permitting. RCRA also allows the EPA to require corrective action at sites where there is a release of hazardous substances. In addition, each state has its own laws regarding the proper management and disposal of waste material. In June 2010, the EPA released a proposed rule to regulate the disposal of certain coal combustion residuals, which we refer to as CCR. The proposed rule set forth two very different options for regulating CCR under RCRA. The first option called for regulation of CCR as a hazardous waste under Subtitle C, which creates a comprehensive program of federally enforceable requirements for waste management and disposal. The second option utilized Subtitle D, which would give the EPA authority to set performance standards for waste management facilities and

would be enforced primarily through citizen suits. The proposal left intact the so-called Bevill exemption for beneficial uses of CCR. The EPA finalized the CCR rule on December 19, 2014, setting nationwide solid nonhazardous waste standards for CCR disposal. On April 17, 2015, the EPA finalized regulations under the solid waste provisions (Subtitle D) of RCRA and not the hazardous waste provisions (Subtitle C) which became effective on October 19, 2015. The final rule establishes national minimum criteria for existing and new CCR landfills, surface impoundments and lateral expansions, and also establishes structural integrity criteria for new and existing surface impoundments (including establishing requirements for owners and operators to conduct periodic structural integrity-related assessments). The criteria include location restrictions, design and operating criteria, groundwater monitoring and corrective action, closure requirements and post-closure care and recordkeeping, notification and internet posting requirements. While classification of CCR as a hazardous waste would have led to more stringent restrictions and higher costs, this regulation may still increase our customers' operating costs and potentially reduce their ability to purchase coal. In addition, contamination caused by the past disposal of CCR, including coal ash, could lead to citizen suit enforcement against our customers under RCRA or other federal or state laws and potentially reduce the demand for coal. In another development regarding coal combustion wastes, the EPA conducted an assessment of impoundments and other units that manage residuals from coal combustion and that contain free liquids following a massive coal ash spill in Tennessee in 2008, the EPA contractors conducted site assessments at many impoundments and is requiring appropriate remedial action at any facility that is found to have a unit posing a risk for potential failure. The EPA is posting utility responses to the assessment on its web site as the responses are received. After industry groups filed a suit in the D.C. Circuit, challenging the 2015 rule, EPA Administrator Pruitt issued a letter on September 13, 2017 indicating the agency's decision to reconsider the rule in response to industry petitions. On September 27, 2017, oral arguments in the litigation were rescheduled for November 20, 2017. The court also ordered EPA file a status report by November 15, 2017 specifying which provisions of the final rule are or are likely to be subject to reconsideration and estimated timeline for reconsideration. The court also ordered the parties to file supplemental briefs addressing the relevance to and the implications for the Water Infrastructure Improvements for the Nation Act, Pub. L. No. 114-322. Future regulations resulting from the EPA coal combustion refuse assessments may impact the ability of the Company's utility customers to continue to use coal in their power plants.

Comprehensive Environmental Response, Compensation and Liability Act. The Comprehensive Environmental Response, Compensation and Liability Act, which we refer to as CERCLA, and similar state laws affect coal mining operations by, among other things, imposing cleanup requirements for threatened or actual releases of hazardous substances that may endanger public health or welfare or the environment. Under CERCLA and similar state laws, joint and several liability may be imposed on waste generators, site owners and lessees and others regardless of fault or the legality of the original disposal activity. Although the EPA excludes most wastes generated by coal mining and processing operations from the hazardous waste laws, such wastes can, in certain circumstances, constitute hazardous substances for the purposes of CERCLA. In addition, the disposal, release or spilling of some products used by coal companies in operations, such as chemicals, could trigger the liability provisions of the statute. Thus, coal mines that we currently own or have previously owned or operated, and sites to which we sent waste materials, may be subject to liability under CERCLA and similar state laws. In particular, we may be liable under CERCLA or similar state laws for the cleanup of hazardous substance contamination at sites where we own surface rights.

Endangered Species. The Endangered Species Act and other related federal and state statutes protect species threatened or endangered with possible extinction. Protection of threatened, endangered and other special status species may have the effect of prohibiting or delaying us from obtaining mining permits and may include restrictions on timber harvesting, road building and other mining or agricultural activities in areas containing the affected species. A number of species indigenous to our properties are protected under the Endangered Species Act or other related laws or regulations. Based on the species that have been identified to date and the current application of applicable laws and regulations, however, we do not believe there are any species protected under the Endangered Species Act that would materially and adversely affect our ability to mine coal from our properties in accordance with current mining plans. We have been able to continue our operations within the existing spatial, temporal and other restrictions associated with special status species. Should more stringent protective measures be applied to threatened, endangered or other special status species or to their critical habitat, then we could experience increased operating costs or difficulty in obtaining future mining permits.

*Use of Explosives*. Our surface mining operations are subject to numerous regulations relating to blasting activities. Pursuant to these regulations, we incur costs to design and implement blast schedules and to conduct pre-blast surveys and blast monitoring. In addition, the storage of explosives is subject to strict regulatory requirements established by four different federal regulatory agencies. For example, pursuant to a rule issued by the Department of Homeland Security in 2007, facilities in possession of chemicals of interest, including ammonium nitrate at certain threshold levels, must complete a screening review in order to help determine whether there is a high level of security risk such that a security vulnerability assessment and site security plan will be required.

Other Environmental Laws. We are required to comply with numerous other federal, state and local environmental laws in addition to those previously discussed. These additional laws include, for example, the Safe Drinking Water Act, the Toxic Substance Control Act and the Emergency Planning and Community Right-to-Know Act.

# **Employees**

At December 31, 2017, we employed approximately 3,790 full and part-time employees. We believe that our relations with employees are good.

# **Executive Officers of the Registrant**

The following is a list of our executive officers, their ages as of February 23, 2018 and their positions and offices during the last five years:

Name	Age	Position
Kenneth D. Cochran	57	Mr. Cochran has served as our Senior Vice President-Operations since August 2012. From May 2011 to August 2012, Mr. Cochran served as Group President of our western operations, which included Thunder Basin Coal Company, the Arch Western Bituminous Group, Arch of Wyoming and the Otter Creek development, and served as President and General Manager of Thunder Basin Coal Company from 2005 to April 2011. Prior to joining Arch Coal in 2005, Mr. Cochran spent 20 years with TXU Corporation. Mr. Cochran currently serves on the board of Knight Hawk Holdings, LLC.
John T. Drexler	48	Mr. Drexler has served as our Senior Vice President and Chief Financial Officer since 2008. Mr. Drexler served as our Vice President-Finance and Accounting from 2006 to 2008. From 2005 to 2006, Mr. Drexler served as our Director of Planning and Forecasting. Prior to 2005, Mr. Drexler held several other positions within our finance and accounting department.
John W. Eaves	60	Mr. Eaves has served as our Chief Executive Officer since 2012. Mr. Eaves served as our Chairman of the Board from 2015 to 2016 and our President and Chief Operating Officer from 2006 to 2012. From 2002 to 2006, Mr. Eaves served as our Executive Vice President and Chief Operating Officer. Mr. Eaves currently serves on the boards of the National Association of Manufacturers, the National Mining Association and CF Industries Holdings, Inc. Mr. Eaves was previously a director of Advanced Emissions Solutions, Inc. and former chairman of the National Coal Council.
Robert G. Jones	61	Mr. Jones has served as our Senior Vice President-Law, General Counsel and Secretary since 2008. Mr. Jones served as Vice President-Law, General Counsel and Secretary from 2000 to 2008.
Allen R. Kelley	57	Mr. Kelley was appointed Vice President-Human Resources in March 2014. From 2008 to March 2014, Mr. Kelley served as our Vice President-Enterprise Risk Management. From 2005 to 2008, Mr. Kelley served as our Director of Internal Audit. Prior to 2005, Mr. Kelley held various finance and accounting positions within the corporate and operations functions of Arch Coal, Inc.
Paul A. Lang	57	Mr. Lang was elected our President and Chief Operating Officer in April 2015. He has served as our Executive Vice President and Chief Operating Officer since April 2012 and as our Executive Vice President-Operations from August 2011 to April 2012. Mr. Lang served as Senior Vice President-Operations from 2006 through August 2011, as President of Western Operations from 2005 through 2006 and President and General Manager of Thunder Basin Coal Company from 1998 to 2005. Mr. Lang is a director of Knight Hawk Holdings, LLC. Mr. Lang also served on the development board of the Mining Department of the Missouri University of Science & Technology, and is the former chairman of the University of Wyoming's School of Energy Resources Council.
Deck S. Slone	54	Mr. Slone has served as our Senior Vice President-Strategy and Public Policy since June 2012. Mr. Slone served as our Vice President-Government, Investor and Public Affairs from 2008 to June 2012. Mr. Slone served as our Vice President-Investor Relations and Public Affairs from 2001 to 2008. Mr. Slone is the Vice Chair of the National Coal Council, the immediate past co-chair of the Carbon Utilization Research Council, and the Chair of the National Mining Association's Energy Policy Task Force.
John A. Ziegler, Jr.	51	Mr. Ziegler was appointed Chief Commercial Officer in March 2014. Mr. Ziegler served as our Vice President-Human Resources from April 2012 to March 2014. From October 2011 to April 2012, Mr. Ziegler served as our Senior Director-Compensation and Benefits. From 2005 to October 2011 Mr. Ziegler served as Vice President-Contract Administration, President of Sales, then finally Senior Vice President, Sales and Marketing and Marketing Administration. Mr. Ziegler joined Arch Coal in 2002 as Director-Internal Audit. Prior to joining Arch Coal, Mr. Ziegler held various finance and accounting positions with bioMerieux and Ernst & Young.

# **Available Information**

We file annual, quarterly and current reports, and amendments to those reports, proxy statements and other information with the Securities and Exchange Commission. You may access and read our filings without charge through the SEC's website, at *sec.gov*. You may also read and copy any document we file at the SEC's Public Reference Room located at 100 F Street, N.E., Room 1580, Washington, D.C. 20549. Please call the SEC at 1-800-SEC-0330 for further information on the public reference room.

We also make the documents listed above available without charge through our website, *archcoal.com*, as soon as practicable after we file or furnish them with the SEC. You may also request copies of the documents, at no cost, by telephone at (314) 994-2700 or by mail at Arch Coal, Inc., One CityPlace Drive, Suite 300, St. Louis, Missouri, 63141 Attention: Senior Vice President-Strategy and Public Policy. The information on our website is not part of this Annual Report on Form 10-K.

# GLOSSARY OF SELECTED MINING TERMS

Certain terms that we use in this document are specific to the coal mining industry and may be technical in nature. The following is a list of selected mining terms and the definitions we attribute to them.

Assigned reserves	Recoverable reserves designated for mining by a specific operation.
Bituminous coal	Coal used primarily to generate electricity and to make coke for the steel industry with a heat value ranging between 10,500 and 15,500 Btus per pound.
Btu	A measure of the energy required to raise the temperature of one pound of water one degree of Fahrenheit.
Coking coal	Coal used to produce coke, the primary source of carbon used in steelmaking.
Compliance coal	Coal which, when burned, emits 1.2 pounds or less of sulfur dioxide per million Btus, requiring no blending or other sulfur dioxide reduction technologies in order to comply with the requirements of the Clean Air Act.
Continuous miner	A machine used in underground mining to cut coal from the seam and load it onto conveyors or into shuttle cars in a continuous operation.
Dragline	A large machine used in surface mining to remove the overburden, or layers of earth and rock, covering a coal seam. The dragline has a large bucket, suspended by cables from the end of a long boom, which is able to scoop up large amounts of overburden as it is dragged across the excavation area and redeposit the overburden in another area.
Hard coal	Coal of gross calorific value greater than 5700 kcal/kg on an ashfree but moist basis and further disaggregated into anthracite, coking coal and other bituminous coal.
Lignite Coal	Coal with the lowest carbon content and a heat value ranging between 4,000 and 8,300 Btus per pound.
Longwall mining	One of two major underground coal mining methods, generally employing two rotating drums pulled mechanically back and forth across a long face of coal.
Low-sulfur coal	Coal which, when burned, emits 1.6 pounds or less of sulfur dioxide per million Btus.
Metallurgical coal	Coal used in steel production either as coking coal or pulverized coal injection (PCI).
Preparation plant	A facility used for crushing, sizing and washing coal to remove impurities and to prepare it for use by a particular customer.
Probable reserves	Reserves for which quantity and grade and/or quality are computed from information similar to that used for proven reserves, but the sites for inspection, sampling and measurement are farther apart or are otherwise less adequately spaced.
Proven reserves	Reserves for which (a) quantity is computed from dimensions revealed in outcrops, trenches, workings or drill holes; grade and/or quality are computed from the results of detailed sampling and (b) the sites for inspection, sampling and measurement are spaced so closely and the geologic character is so well defined that size, shape, depth and mineral content of reserves are well established.
Pulverized coal injection coal (PCI)	Coal that is introduced directly into the blast furnace as a source of energy and carbon in the steelmaking process.
Reclamation	The restoration of land and environmental values to a mining site after the coal is extracted. The process commonly includes "recontouring" or shaping the land to its approximate original appearance, restoring topsoil and planting native grass and ground covers.
Recoverable reserves	The amount of proven and probable reserves that can actually be recovered from the reserve base taking into account all mining and preparation losses involved in producing a saleable product using existing methods and under current law.
Reserves	That part of a mineral deposit which could be economically and legally extracted or produced at the time of the reserve determination.
Subbituminous coal	Coal used primarily to generate electricity with a heat value ranging between 8,300 and 13,000 Btus per pound.
Room-and-pillar mining	One of two major underground coal mining methods, utilizing continuous miners creating a network of "rooms" within a coal seam, leaving behind "pillars" of coal used to support the roof of a mine.
Unassigned reserves	Recoverable reserves that have not yet been designated for mining by a specific operation.

#### ITEM 1A. RISK FACTORS.

Our business involves certain risks and uncertainties. In addition to the risks and uncertainties described below, we may face other risks and uncertainties, some of which may be unknown to us and some of which we may deem immaterial and the following review of important risk factors should not be construed as exhaustive and should be read in conjunction with other cautionary statements that are included herein or elsewhere. If one or more of these risks or uncertainties occur, our business, financial condition or results of operations may be materially and adversely affected.

#### Risks Related to Emergence from Bankruptcy Protection

Information contained in our historical financial statements is not be comparable to the information contained in our financial statements after the application of fresh start accounting.

Following the consummation of the Plan, our financial condition and results of operations from and after the Effective Date are not be comparable to the financial condition or results of operations in our historical financial statements. As a result of our restructuring under Chapter 11 of the Bankruptcy Code, our financial statements are subject to fresh start accounting provisions of generally accepted accounting principles ("GAAP"). In the application of fresh start accounting, we allocated our reorganization value to the fair value of assets and liabilities in conformity with the guidance for the acquisition method of accounting for business combinations. Adjustments to the carrying amounts were material and will affect prospective results of operations as balance sheet items are settled, depreciated, amortized or impaired. This will make it difficult for stockholders to assess our performance in relation to prior periods. Our Annual Report on Form 10-K for the fiscal year ending December 31, 2016 reflects the consummation of the Plan and the adoption of fresh start accounting effective October 1, 2016.

#### **Risks Related to Our Operations**

Coal prices are subject to change based on a number of factors and can be volatile. Within the last several years, coal prices have experienced an historic level of depression. If there is a decline in prices, it could materially and adversely affect our profitability and the value of our coal reserves.

Our profitability and the value of our coal reserves depend upon the prices we receive for our coal. The contract prices we may receive in the future for coal depend upon factors beyond our control, including the following:

- the domestic and foreign supply of and demand for coal;
- the domestic and foreign demand for electricity and steel;
- the quantity and quality of coal available from competitors;
- competition for production of electricity from non-coal sources, including the price and availability of alternative fuels;
- domestic and foreign air emission standards for coal-fueled power plants and the ability of coal-fueled power plants to meet these standards;
- adverse weather, climatic or other natural conditions, including unseasonable weather patterns;
- · domestic and foreign economic conditions, including economic slowdowns and the exchange rate of U.S. dollars for foreign currency;
- domestic and foreign legislative, regulatory and judicial developments, environmental regulatory changes or changes in energy policy and energy conservation measures that would adversely affect the coal industry, such as legislation limiting carbon emissions or providing for increased funding and incentives for alternative energy sources;
- the proximity to, capacity of and cost of transportation and port facilities;
- · market price fluctuations for sulfur dioxide or nitric oxide emission allowances; and
- technological advancements, including those related to alternative energy sources, those intended to convert coal-to-liquids or gas and those aimed at capturing, using and storing carbon dioxide.

Declines in the prices we receive for our future coal sales contracts, could materially and adversely affect us by decreasing our profitability, cash flows, liquidity and the value of our coal reserves.

# Unfavorable economic and market conditions have adversely affected and may continue to affect our revenues and profitability.

Our profitability depends, in large part, on conditions in the markets that we serve, which fluctuate in response to various factors beyond our control. The prices at which we sell our coal are largely dependent on prevailing market prices. We have experienced significant price pressure at times during the past several years as the demand for, and price of, coal has been subject to pressure for a variety of reasons, including reductions in domestic and international demand for metallurgical and thermal coal.

Global economic downturns have also had and in the future could have a negative impact on us. These conditions have, in the past, led to extreme volatility of prices, severely limited liquidity and credit availability, and resulted in declining valuations of assets. If there are downturns in economic conditions, our customers' and our businesses, financial conditions or results of operations could be adversely affected. Furthermore, because we typically seek to enter into long-term arrangements for the sale of a substantial portion of our coal, the average sales price we receive for our coal may lag behind any general economic recovery. We are focused on cost control and capital discipline, but there can be no assurance that these actions, or any other actions that we may take, will be sufficient to offset any adverse effect these conditions may have on our business, financial condition or results of operations.

# Competition could put downward pressure on coal prices and, as a result, materially and adversely affect our revenues and profitability.

We compete with numerous other domestic and foreign coal producers for domestic and international sales. Overcapacity and increased production within the coal industry, both domestically and internationally, and decelerating steel demand in Asia have at times, and could in the future, materially reduce coal prices and therefore materially reduce our revenues and profitability. Potential changes to international trade agreements, trade concessions or other political and economic arrangements may benefit coal producers operating in countries other than the United States. We may not be able to compete on the basis of price or other factors with companies that in the future benefit from favorable foreign trade policies or other arrangements. In addition, our ability to ship our coal to international customers depends on port capacity, which is limited. Increased competition within the coal industry for international sales could result in us not being able to obtain throughput capacity at port facilities, or the rates for such throughput capacity to increase to a point where it is not economically feasible to export our coal.

The domestic coal industry has experienced consolidation in recent years, including consolidation among some of our major competitors. In addition, substantial overcapacity exists in the coal industry and several other large coal companies have also filed, and others may file, bankruptcy proceedings which could enable them to lower their productions costs and thereby reduce the price for coal. Consolidation in the coal industry or current or future bankruptcy proceedings of our coal competitors could adversely affect our competitive position.

In addition to competing with other coal producers, we compete generally with producers of other fuels, such as natural gas. Natural gas pricing has declined significantly in recent years. The decline in the price of natural gas has caused demand for coal to decrease and adversely affect the price of our coal. Sustained periods of low natural gas prices have also contributed to utilities phasing out or closing existing coal-fired power plants and continued low prices could reduce or eliminate construction of any new coal-fired power plants. This trend has, and could continue to have, a material adverse effect on demand and prices for our coal.

Any decrease in the coal consumption of electric power generators could result in less demand and lower prices for coal, which could materially and adversely affect our revenues and results of operations.

Thermal coal accounted for 93% of our coal sales by volume during 2017. The majority of these sales were to electric power generators. The amount of coal consumed for electric power generation is affected primarily by the overall demand for electricity, the availability, quality and price of competing fuels (particularly, natural gas) for power generation and governmental regulations which may dictate an alternate source of fuel regardless of economics. Overall economic activity and the associated demands for power by industrial users can have significant effects on overall electricity demand and can be caused by a number of factors. An economic slowdown can significantly slow the growth of electricity demand and could result in reduced demand for coal. For example, declines in the rate of international economic growth in countries such as China, India or other developing countries could further negatively impact the demand for U.S. coal and result in a continuing oversupply of coal in the marketplace. Weather patterns can also greatly affect electricity demand. Extreme temperatures, both hot and cold, cause increased power usage and, therefore, increase generating requirements from all sources. Mild temperatures, on the other hand, result in lower electrical demand, which allow generators to choose the source of power generation when deciding which generation source to dispatch.

Gas-fueled generation has the potential to displace coal-fueled generation, particularly from older, less efficient coal-powered generators and this has occurred to date. We expect that many of the new power plants needed in the United States to meet increasing demand for electricity generation will be fueled by natural gas because gas-fired plants are cheaper to construct and permits to construct these plants are easier to obtain as natural gas is seen as having a lower environmental impact than coal-fueled generation. In addition, state and federal mandates for increased use of electricity from renewable energy sources also have an impact on the market for our coal. Several states have enacted legislative mandates requiring electricity suppliers to use renewable energy sources to generate a certain percentage of power. There have been numerous proposals to establish a similar uniform, national standard although none of these proposals have been enacted to date. Possible advances in technologies and incentives, such as tax credits, to enhance the economics of renewable energy sources could make these sources more competitive with coal. Any reduction in the amount of coal consumed by electric power generators could reduce the price of coal that we mine and sell, thereby reducing our revenues and materially and adversely affecting our business and results of operations.

Our coal mining operations are subject to operating risks that are beyond our control, which could result in materially increased operating expenses and decreased production levels and could materially and adversely affect our profitability.

We mine coal at underground and surface mining operations. Certain factors beyond our control, including those listed below, could disrupt our coal mining operations, adversely affect production and shipments and increase our operating costs:

- poor mining conditions resulting from geological, hydrologic or other conditions that may cause instability of highwalls or spoil piles or cause damage to nearby infrastructure or mine personnel;
- a major incident at the mine site that causes all or part of the operations of the mine to cease for some period of time;
- mining, processing and plant equipment failures and unexpected maintenance problems;
- adverse weather and natural disasters, such as heavy rains or snow, flooding and other natural events affecting operations, transportation or customers:
- the unavailability of raw materials, equipment (including heavy mobile equipment) or other critical supplies such as tires, explosives, fuel, lubricants and other consumables of the type, quantity and/or size needed to meet production expectations;
- unexpected or accidental surface subsidence from underground mining;
- · accidental mine water discharges, fires, explosions or similar mining accidents;
- · delays or closures by third-party transportation on coal shipments; and
- competition and/or conflicts with other natural resource extraction activities and production within our operating areas, such as coalbed methane extraction or oil and gas development.

If any of these conditions or events occurs, particularly at our Black Thunder or Leer mining complexes, which accounted for approximately 75% of the coal volume we sold and 57% of the revenue we generated in 2017, our coal mining operations may be disrupted and we could experience a delay or halt of production or shipments or our operating costs could increase significantly. In addition, if our insurance coverage is limited or excludes certain of these conditions or events, then we may not be able to recover any of the losses we may incur as a result of such conditions or events, some of which may be substantial.

A decline in demand for metallurgical coal would limit our ability to sell our coal into higher-priced metallurgical markets and could substantially affect our business.

Portions of our coal reserves possess quality characteristics that enable us to mine, process and market them as either metallurgical coal or high quality steam coal, depending on the prevailing conditions in the metallurgical and steam coal markets. We decide whether to mine, process and market these coals as metallurgical or steam coal based on management's assessment as to which market is likely to provide us with a higher margin. We consider a number of factors when making this assessment, including the difference between the current and anticipated future market prices of steam coal and metallurgical coal and the increased costs incurred in producing coal for sale in the metallurgical market instead of the steam market. A decline in prices in the metallurgical market relative to the steam market could cause us, as well as our competitors, to shift coal from the metallurgical market to the steam market, thereby reducing our revenues and profitability and increasing the availability of coal to customers in the steam market.

Our inability to acquire additional coal reserves or our inability to develop coal reserves in an economically feasible manner may adversely affect our business.

Our profitability depends substantially on our ability to mine and process, in a cost-effective manner, coal reserves that possess the quality characteristics desired by our customers. As we mine, our coal reserves decline. As a result, our future success depends upon our ability to acquire additional coal that is economically recoverable. If we fail to acquire or develop additional coal reserves, our existing reserves will eventually be depleted. We may not be able to obtain replacement reserves when we require them. If available, replacement reserves may not be available at favorable prices, or we may not be capable of mining those reserves at costs that are comparable with our existing coal reserves. In certain locations, leases for oil, natural gas and coalbed methane reserves are located on, or adjacent to, some of our reserves, potentially creating conflicting interests between us and lessees of those interests. Other lessees' rights relating to these mineral interests could prevent, delay or increase the cost of developing our coal reserves. These lessees may also seek damages from us based on claims that our coal mining operations impair their interests.

Our ability to obtain coal reserves in the future could also be limited by the availability of cash we generate from our operations or available financing, restrictions under our existing or future financing arrangements, competition from other coal producers, the lack of suitable acquisition or lease-by-application, or LBA, opportunities or the inability to acquire coal properties or LBAs on commercially reasonable terms. Increased opposition from non-governmental organizations and other third parties may also lengthen, delay or adversely impact the LBA process. If we are unable to acquire replacement reserves, our future production may decrease significantly and our operating results may be negatively affected. In addition, we may not be able to mine future reserves as profitably as we do at our current operations.

In January 2016, the federal government imposed a moratorium on new leases for coal mined from federal lands as part of a review of the government's management of federally-owned coal. In March 2017, the U.S. Secretary of Interior signed Secretarial Order 3348 lifting that moratorium and halting the Federal Coal Program Programmatic Environmental Impact Statement that was in process at the time. Litigation is currently pending in the United States District Court for the District of Montana challenging the lifting of the moratorium as a violation of the National Environmental Policy Act, the Mineral Leasing Act and the Federal Land Policy and Management Act. Although the Bureau of Land Management is now working to process coal lease applications and modifications expeditiously in accordance with regulations and guidance that existed before Secretarial Order 3338, which imposed the moratorium on new coal leases, any delay in the LBA process, including any delay caused by the now-lifted moratorium could prevent us from obtaining replacement reserves when we require them. Also, the outcome of the government's review is uncertain and could have a material and adverse impact on our business in any number of ways including by limiting our ability to mine reserves under ongoing or future applications, by increasing the costs or timeframe associated with obtaining leases under the LBA program, by making it uneconomical for us to participate in the programs or by preventing us from obtaining replacement reserves if the LBA program were to be terminated.

Inaccuracies in our estimates of our coal reserves could result in decreased profitability from lower than expected revenues or higher than expected costs.

Our future performance depends on, among other things, the accuracy of our estimates of our proven and probable coal reserves. We base our estimates of reserves on engineering, economic and geological data assembled, analyzed and reviewed by internal and third-party engineers and consultants. We update our estimates of the quantity and quality of proven and probable coal reserves annually to reflect the production of coal from the reserves, updated geological models and mining recovery data, the tonnage contained in new lease areas acquired and estimated costs of production and sales prices. There are numerous factors and assumptions inherent in estimating the quantities and qualities of, and costs to mine, coal reserves, including many factors beyond our control, including the following:

- quality of the coal;
- geological and mining conditions, which may not be fully identified by available exploration data and/or may differ from our experiences in areas where we currently mine;
- the percentage of coal ultimately recoverable;
- the assumed effects of regulation, including the issuance of required permits, taxes, including severance and excise taxes and royalties, and other payments to governmental agencies;
- assumptions concerning the timing for the development of the reserves;
- assumptions concerning physical access to the reserves; and
- assumptions concerning equipment and productivity, future coal prices, operating costs, including for critical supplies such as fuel, tires and explosives, capital expenditures and development and reclamation costs.

As a result, estimates of the quantities and qualities of economically recoverable coal attributable to any particular group of properties, classifications of reserves based on risk of recovery, estimated cost of production, and estimates of future net cash flows expected from these properties as prepared by different engineers, or by the same engineers at different times, may vary materially due to changes in the above factors and assumptions. Actual production recovered from identified reserve areas and properties, and revenues and expenditures associated with our mining operations, may vary materially from estimates. Any inaccuracy in our estimates related to our reserves could result in decreased profitability from lower than expected revenues and/or higher than expected costs.

Failure to obtain or renew surety bonds on acceptable terms could affect our ability to secure reclamation and coal lease obligations and, therefore, our ability to mine or lease coal which could have a material adverse effect on our business and results of operations.

Federal and state laws require us to obtain surety bonds or post letters of credit to secure performance or payment of certain long-term obligations, such as mine closure or reclamation costs, federal and state workers' compensation costs, coal leases and other obligations. The costs of surety bonds have fluctuated in recent years while the market terms of such bonds have generally become more unfavorable to mine operators. These changes in the terms of the bonds have been accompanied at times by a decrease in the number of companies willing to issue surety bonds. In addition, federal and state regulators are considering making financial assurance requirements with respect to mine closure and reclamation more stringent. Because we are required by state and federal law to have these bonds in place before mining can commence or continue, our failure to maintain surety bonds, letters of credit or other guarantees or security arrangements would materially and adversely affect our ability to mine or lease coal.

Increases in the costs of mining and other industrial supplies, including steel-based supplies, diesel fuel and rubber tires, or the inability to obtain a sufficient quantity of those supplies, could negatively affect our operating costs or disrupt or delay our production.

Our coal mining operations use significant amounts of steel, diesel fuel, explosives, rubber tires and other mining and industrial supplies. The cost of roof bolts we use in our underground mining operations depends on the price of scrap steel. We also use significant amounts of diesel fuel and tires for trucks and other heavy machinery, particularly at our Black Thunder mining complex. There has been some consolidation in the supplier base providing mining materials to the coal industry, such as with suppliers of explosives in the U.S. and both surface and underground equipment globally, that has limited the number of sources for these materials. In situations where we have chosen to concentrate a large portion of purchases with one supplier, it has been to take advantage of cost savings from larger volumes of purchases and to ensure security of supply. If the prices of mining and other industrial supplies, particularly steel based supplies, diesel fuel and rubber tires, increase, our operating costs could be negatively affected. In addition, if we are unable to procure these supplies, our coal mining operations may be disrupted or we could experience a delay or halt in our production.

Our profitability depends upon the coal supply agreements we have with our customers. Changes in purchasing patterns in the coal industry could make it difficult for us to extend our existing coal supply agreements or to enter into new agreements in the future.

The success of our businesses depends on our ability to retain our current customers, renew our existing customer contracts and solicit new customers. Our ability to do so generally depends on a variety of factors, including the quality and price of our products, our ability to market these products effectively, our ability to deliver on a timely basis and the level of competition that we face. If current customers do not honor current contract commitments, or if they terminate agreements or exercise *force majeure* provisions allowing for the temporary suspension of performance, our revenues will be adversely affected. Changes in the coal industry may cause some of our customers not to renew, extend or enter into new coal supply agreements or enter into agreements to purchase fewer tons of coal or on different terms or prices than in the past. In addition,

uncertainty caused by federal and state regulations, including the U.S. Clean Air Act, could deter our customers from entering into coal supply agreements. Also, the availability and price of competing fuels, such as natural gas, could influence the volume of coal a customer is willing to purchase under contract.

Our coal supply agreements typically contain *force majeure* provisions allowing the parties to temporarily suspend performance during specified events beyond their control. Most of our coal supply agreements also contain provisions requiring us to deliver coal that satisfies certain quality specifications, such as heat value, sulfur content, ash content, hardness and ash fusion temperature. These provisions in our coal supply agreements could result in negative economic consequences to us, including price adjustments, purchasing replacement coal in a higher-priced open market, the rejection of deliveries or, in the extreme, contract termination. Our profitability may be negatively affected if we are unable to seek protection during adverse economic conditions or if we incur financial or other economic penalties as a result of these provisions of our coal supply agreements. For more information about our long-term coal supply agreements, you should see the section entitled "Long-Term Coal Supply Arrangements" under Item 1.

Our ability to collect payments from our customers could be impaired if their creditworthiness deteriorates and our financial position could be materially and adversely effected by the bankruptcy of any of our significant customers.

Our ability to receive payment for coal sold and delivered depends on the continued creditworthiness of our customers. If we determine that a customer is not creditworthy, we may be able to withhold delivery under the customer's coal sales contract. If this occurs, we may decide to sell the customer's coal on the spot market, which may be at prices lower than the contracted price, or we may be unable to sell the coal at all. Furthermore, the bankruptcy of any of our significant customers could materially and adversely affect our financial position.

In addition, our customer base may change with deregulation as utilities sell their power plants to their non-regulated affiliates or third parties that may be less creditworthy, thereby increasing the risk we bear for customer payment default. Some power plant owners may have credit ratings that are below investment grade, or may become below investment grade after we enter into contracts with them. In addition, competition with other coal suppliers could force us to extend credit to customers and on terms that could increase the risk of payment default. Customers in other countries may also be subject to other pressures and uncertainties that may affect their ability to pay, including trade barriers, exchange controls and local economic and political conditions.

A defect in title or the loss of a leasehold interest in certain property or surface rights could limit our ability to mine our coal reserves or result in significant unanticipated costs.

We conduct a significant part of our coal mining operations on properties that we lease. A title defect or the loss of a lease or surface rights could adversely affect our ability to mine the associated coal reserves. We may not verify title to our leased properties or associated coal reserves until we have committed to developing those properties or coal reserves. We may not commit to develop property or coal reserves until we have obtained necessary permits and completed exploration. As such, the title to property that we intend to lease or coal reserves that we intend to mine may contain defects prohibiting our ability to conduct mining operations. Similarly, our leasehold interests may be subject to superior property rights of other third parties. In order to conduct our mining operations on properties where these defects exist, we may incur unanticipated costs. In addition, some leases require us to produce a minimum quantity of coal and require us to pay minimum production royalties. Our inability to satisfy those requirements may cause the leasehold interest to terminate.

The availability, reliability and cost-effectiveness of transportation facilities and fluctuations in transportation costs could affect the demand for our coal or impair our ability to supply coal to our customers.

We depend upon barge, ship, rail, truck and belt transportation systems, as well as seaborne vessels and port facilities, to deliver coal to our customers. Disruptions in transportation services due to weather-related problems, mechanical difficulties, strikes, lockouts, bottlenecks, route closures and other events beyond our control could impair our ability to supply coal to our customers. Since we do not have long-term contracts with all transportation providers we utilize, decreased performance levels over longer periods of time could cause our customers to look to other sources for their coal needs. In addition, increases in transportation costs, including the price of gasoline and diesel fuel, could make coal a less competitive source of energy when compared to alternative fuels or could make coal produced in one region of the United States less competitive than coal produced in other regions of the United States or abroad. If we experience disruptions in our transportation services or if transportation costs increase significantly and we are unable to find alternative transportation providers, our coal mining operations may be disrupted, we could experience a delay or halt of production or our profitability could decrease significantly.

In addition, a growing portion of our coal sales in recent years has been into export markets, and we are actively seeking additional international customers. Our ability to maintain and grow our export sales revenue and margins depends on a number of factors, including the existence of sufficient and cost-effective export terminal capacity for the shipment of coal to foreign markets. At present, there is limited terminal capacity for the export of coal into foreign markets. Our access to existing and future terminal capacity may be adversely affected by regulatory and permit requirements, environmental and other legal challenges, public perceptions and resulting political pressures, operational issues at terminals and competition among domestic coal producers for access to limited terminal capacity, among other factors. If we are unable to maintain terminal capacity, or are unable to access additional future terminal capacity for the export of our coal on commercially reasonable terms, or at all, our results could be materially and adversely affected.

From time to time we enter into "take or pay" contracts for rail and port capacity related to our export sales. These contracts require us to pay for a minimum quantity of coal to be transported on the railway or through the port regardless of whether we sell and ship any coal. If we fail to acquire sufficient export sales to meet our minimum obligations under these contracts, we are still obligated to make payments to the railway or port facility, which could have a negative impact on our cash flows, profitability and results of operations.

## The loss of, or significant reduction in, purchases by our largest customers could adversely affect our profitability.

For the year ended December 31, 2017, we derived approximately 17% of our total coal revenues from sales to our three largest customers and approximately 41% of our total coal revenues from sales to our ten largest customers. We are currently discussing the extension of coal sales agreements with some of these customers. However, we may be unsuccessful in obtaining coal supply agreements with those customers, and some or all of these customers could discontinue purchasing coal from us. If any of those customers, particularly any of our three largest customers, was to significantly reduce the quantities of coal it purchases from us, or if we are unable to sell coal to those customers on terms as favorable to us, it may have an adverse impact on the results of our business.

## We may incur losses as a result of certain marketing, trading and asset optimization strategies.

We seek to optimize our coal production and leverage our knowledge of the coal industry through a variety of marketing, trading and other asset optimization strategies. We maintain a system of complementary processes and controls designed to monitor and control our exposure to market and other risks as a consequence of these strategies. These processes and controls seek to balance our ability to profit from certain marketing, trading and asset optimization strategies with our exposure to potential losses. While we employ a variety of risk monitoring and mitigation techniques, those techniques and accompanying judgments cannot anticipate every potential outcome or the timing of such outcomes. In addition, the processes and controls that we use to manage our exposure to market and other risks resulting from these strategies involve assumptions about the degrees of correlation or lack thereof among prices of various assets or other market indicators. These correlations may change significantly in times of market turbulence or other unforeseen circumstances. As a result, we may experience volatility in our earnings as a result of our marketing, trading and asset optimization strategies.

#### International growth in our operations adds new and unique risks to our business.

We have sales offices in Singapore and the United Kingdom. The international expansion of our operations increases our exposure to country and currency risks. In addition, our international offices are selling our coal to new customers and customers in new countries, whose business practices and reputations are not as well known to us. We are also challenged by political risks by expanding internationally, including the potential for expropriation of assets and limits on the repatriation of earnings. In the event that we are unable to effectively manage these new risks, our results of operations, financial position or cash flow could be adversely affected by these activities.

If we sustain cyber attacks or other security breaches that disrupt our operations, or that result in the unauthorized release of proprietary or confidential information, we could be exposed to significant liability, reputational harm, loss of revenue, increased costs or other risks.

We may be subject to security breaches which could result in unauthorized access to our facilities or to information we are trying to protect. Unauthorized physical access to one or more of our facilities or locations, or electronic access to our proprietary or confidential information could result in, among other things, unfavorable publicity, litigation by parties affected by such breach, disruptions to our operations, loss of customers, and financial obligations for damages related to the theft or misuse of such information, any of which could have a substantial impact on our results of operations, financial condition or cash flow.

#### Our ability to operate the Company effectively could be impaired if we lose key personnel or fail to attract qualified personnel.

We manage our business with a number of key personnel, the loss of whom could have a material adverse effect on us, absent the completion of an orderly transition. In addition, we believe that our future success will depend greatly on our continued ability to attract and retain highly skilled and qualified personnel, particularly personnel with mining experience. Failure to retain or attract key personnel could have a material adverse effect on us.

## We may be unable to comply with the restriction imposed by our New First Lien Debt Facility and other financing arrangements.

The agreements governing our outstanding financing arrangements impose a number of restrictions on us. For example, the terms of our credit facilities, leases and other financing arrangements contain financial and other covenants that create limitations on our ability to borrow the full amount under our credit facilities, effect acquisitions or dispositions and incur additional debt and require us to comply with various affirmative covenants. The New First Lien Debt Facility contains customary affirmative and negative covenants, which include restrictions on (i) indebtedness, (ii) liens and guarantees, (iii) liquidations, mergers, consolidations, acquisitions, (iv) disposition of assets or subsidiaries, (v) affiliate transactions, (vi) creation or ownership of certain subsidiaries, partnerships and joint ventures, (vii) continuation of or change in business, (viii) restricted payments, (ix) payment of other indebtedness, (x) no restriction in agreements on dividends or certain loans, (xi) loans and investments, (ix) transactions with respect to Bonding Subsidiaries and (xiii) changes in organizational documents. Our ability to comply with these provisions may be affected by events beyond our control and our failure to comply could result in an event of default under the New First Lien Debt Facility.

### Risks Related to Environmental, Other Regulations and Legislation

Extensive environmental regulations, including existing and potential future regulatory requirements relating to air emissions, affect our customers and could reduce the demand for coal as a fuel source and cause coal prices and sales of our coal to materially decline.

Coal contains impurities, including but not limited to sulfur, mercury, chlorine and other elements or compounds, many of which are released into the air when coal is burned. The operations of our customers are subject to extensive environmental regulation particularly with respect to air emissions. For example, the federal Clean Air Act and similar state and local laws extensively regulate the amount of sulfur dioxide, particulate matter, nitrogen oxides, and other compounds emitted into the air from electric power plants, which are the largest end-users of our coal. A series of more stringent requirements relating to particulate matter, ozone, haze, mercury, sulfur dioxide, nitrogen oxide and other air pollutants is in the process of being developed and implemented. For instance, the Clean Power Plan, if implemented in its current form, would severely limit emissions of carbon dioxide which would adversely affect our ability to sell coal. However, in April 2017, the EPA announced that it was initiating a review of the Clean Power Plan consistent with President Trump's Executive Order 13783, and, in October 2017, the EPA published a proposed rule to formally repeal the Clean Power Plan. In December 2015, the United States and 195 other countries reached an agreement (the "Paris Agreement" during the 21st Conference of the Parties to the United Nations Framework Convention on Climate Change, a long-term, international framework convention designed to address climate change over the next several decades. In June 2017, President Trump announced that the United States plans to withdraw from the Paris Agreement and to seek negotiations either to reenter the Paris Agreement on different terms or to establish a new framework agreement. The earliest permitted exit date under the Paris Agreement is four years from when the agreement took effect in November 2016, or November 2020. Whether the United States will adhere to the Paris Agreement's exit process is, and the terms on which the United States may reenter the Paris Agreement or a separately negotiated agreement are, uncertain at this time. However, any efforts to control and/or reduce greenhouse gas emissions by the United States or other countries that have also pledged "Nationally Determined Contributions," or concerted conservation efforts that result in reduced electricity consumption, could adversely impact coal prices, our ability to sell coal and, in turn, our financial position and results of operations.

Considerable uncertainty is associated with these air emissions initiatives. The content of regulatory requirements in the United States continues to evolve and develop and many new regulatory initiatives remain subject to review by federal or state agencies or the courts. Stringent air emissions limitations are either in place or are likely to be imposed in the short to medium term, and these limitations will likely require significant emissions control expenditures for many coal-fueled power plants. As a result, these power plants may switch to other fuels that generate fewer of these emissions, may install more effective pollution control equipment that reduces the need for low sulfur coal, or may cease operations, possibly reducing future demand for coal and a reduced need to construct new coal-fueled power plants. Any switching of fuel sources away from coal, closure of existing coal-fired plants, or reduced construction of new plants could have a material adverse effect on

demand for and prices received for our coal. Alternatively, less stringent air emissions limitations, particularly related to sulfur, to the extent enacted could make low sulfur coal less attractive, which could also have a material adverse effect on the demand for and prices received for our coal.

You should see Item 1, "Environmental and Other Regulatory Matters" for more information about the various governmental regulations affecting the market for our products.

The demand for our products or our securities, as well as the number and quantity of viable financing alternatives, may be significantly impacted by increased governmental regulations and unfavorable lending and investment policies by financial institutions and insurance companies associated with concerns about environmental impacts of coal combustion, including perceived impacts on the global climate.

Carbon dioxide, which is considered to be a greenhouse gas, is a by-product of burning coal. Global climate issues, including with respect to greenhouse gases such as carbon dioxide and the relationship that greenhouse gases may have with perceived climate change, continue to attract significant public and scientific attention. For example, the Fourth and Fifth Assessment Reports of the Intergovernmental Panel on Climate Change have expressed concern about the impacts of human activity, especially from fossil fuel combustion, on global climate issues. As a result of the public and scientific attention, several governmental bodies increasingly are focusing on climate issues and, more specifically, levels of emissions of carbon dioxide from coal combustion by power plants. The Clean Power Plan would severely limit emissions of carbon dioxide, possibly reducing future demand for coal. However, in April 2017 the EPA announced that it was initiating a review of the Clean Power Plan consistent with President Trump's Executive Order 13783, and in October 2017 published a proposed rule to formally repeal the Clean Power Plan. Additionally, a number of governments pledged to control and reduce greenhouse gas emissions under the Paris Agreement, which may impact demand for coal resources despite the United States' June 2017 announcement that it intends to withdraw its commitment.

Future regulation of greenhouse gas emissions in the United States could occur pursuant to future U.S. treaty obligations, statutory or regulatory changes and the federal, state or local level or otherwise. Enactment of laws or passage of regulations regarding greenhouse emissions from the combustion of coal by the U.S., some of its states or other countries, or other actions to limit emissions could result in electricity generators switching from coal to other fuel sources or coal-fueled power plant closures. You should see Item 1, "Environmental and Other Regulatory Matters-Climate Change" for more information about governmental regulations relating to greenhouse gas emissions.

In addition, certain banks, other financing sources and insurance companies have taken actions to limit available financing and insurance coverage for the development of new coal-fueled power plants and coal miners and utilities that derive a majority of their revenue from thermal coal, which also may adversely impact the future global demand for coal. Further, there have been recent efforts by members of the general financial and investment communities, such as investment advisors, sovereign wealth funds, public pension funds, universities and other groups, to divest themselves and to promote the divestment of securities issued by companies involved in the fossil fuel extraction market, such as coal producers. Those entities also have been pressuring lenders to limit financing available to such companies. These efforts may adversely affect the market for our securities and our ability to access capital and financial markets in the future.

Any future laws, regulations or other policies of the nature described above may adversely impact our business in material ways. The degree to which any particular law, regulation or policy impacts us will depend on several factors, including the substantive terms involved, the relevant time periods for enactment and any related transition periods. We routinely attempt to evaluate the potential impact on us of any proposed laws, regulations or policies, which requires that we make several material assumptions. From time to time, we determine that the impact of one or more such laws, regulations or policies, if adopted and ultimately implemented as proposed, may result in materially adverse impacts on our operations, financial condition or cash flow. In general, it is likely that any future laws, regulations or other policies aimed at reducing greenhouse gas emissions will negatively impact demand for our coal.

## Our failure to obtain and renew permits necessary for our mining operations could negatively affect our business.

Mining companies must obtain numerous permits that impose strict regulations on various environmental and operational matters in connection with coal mining. These include permits issued by various federal, state and local agencies and regulatory bodies. The permitting rules, and the interpretations of these rules, are complex, change frequently and are often subject to discretionary interpretations by the regulators, all of which may make compliance more difficult or impractical, and may possibly preclude the continuance of ongoing operations or the development of future mining operations. The public, including non-governmental organizations, anti-mining groups and individuals, have certain statutory rights to comment upon and submit objections to requested permits and environmental impact statements prepared in connection with applicable

as:

regulatory processes, and otherwise engage in the permitting process, including bringing citizens' lawsuits to challenge the issuance of permits, the validity of environmental impact statements or performance of mining activities. Accordingly, required permits may not be issued or renewed in a timely fashion or at all, or permits issued or renewed may be conditioned in a manner that may restrict our ability to efficiently and economically conduct our mining activities, any of which would materially reduce our production, cash flow and profitability.

Federal or state regulatory agencies have the authority to order certain of our mines to be temporarily or permanently closed under certain circumstances, which could materially and adversely affect our ability to meet our customers' demands.

Federal or state regulatory agencies have the authority under certain circumstances following significant health and safety incidents, such as fatalities, to order a mine to be temporarily or permanently closed. If this occurred, we may be required to incur capital expenditures to re-open the mine. In the event that these agencies order the closing of our mines, our coal sales contracts generally permit us to issue *force majeure* notices which suspend our obligations to deliver coal under these contracts. However, our customers may challenge our issuances of *force majeure* notices. If these challenges are successful, we may have to purchase coal from third-party sources, if it is available, to fulfill these obligations, incur capital expenditures to re-open the mines and/or negotiate settlements with the customers, which may include price reductions, the reduction of commitments or the extension of time for delivery or terminate customers' contracts. Any of these actions could have a material adverse effect on our business and results of operations.

Extensive environmental regulations impose significant costs on our mining operations, and future regulations could materially increase those costs or limit our ability to produce and sell coal.

The coal mining industry is subject to increasingly strict regulation by federal, state and local authorities with respect to environmental matters such

- limitations on land use;
- mine permitting and licensing requirements;
- reclamation and restoration of mining properties after mining is completed and required surety bonds or other instruments to secure those reclamation and restoration obligations;
- management of materials generated by mining operations;
- · the storage, treatment and disposal of wastes;
- remediation of contaminated soil and groundwater;
- air quality standards;
- water pollution;
- protection of human health, plant-life and wildlife, including endangered or threatened species;
- protection of wetlands;
- the discharge of materials into the environment;
- the effects of mining on surface water and groundwater quality and availability; and
- the management of electrical equipment containing polychlorinated biphenyls.

The costs, liabilities and requirements associated with the laws and regulations related to these and other environmental matters may be costly and time-consuming and may delay commencement or continuation of exploration or production operations. Failure to comply with these laws and regulations may result in the assessment of administrative, civil and criminal penalties, the imposition of cleanup and site restoration costs and liens, the issuance of injunctions to limit or cease operations, the suspension or revocation of permits and other enforcement measures that could have the effect of limiting production from our operations. We may incur material costs and liabilities resulting from claims for damages to property or injury to persons arising from our operations. If we are pursued for sanctions, costs and liabilities in respect of these matters, our mining operations and, as a result, our profitability could be materially and adversely affected.

New legislation or administrative regulations or new judicial interpretations or administrative enforcement of existing laws and regulations, including proposals related to the protection of the environment that would further regulate and tax the coal industry, may also require us to change operations significantly or incur increased costs. Such changes could have a material adverse effect on our financial condition and results of operations. You should see the section entitled "Environmental and Other Regulatory Matters" in Item 1 for more information about the various governmental regulations affecting us.

#### If the assumptions underlying our estimates of reclamation and mine closure obligations are inaccurate, our costs could be greater than anticipated.

SMCRA and counterpart state laws and regulations establish operational, reclamation and closure standards for all aspects of surface mining, as well as most aspects of underground mining. We base our estimates of reclamation and mine closure liabilities on permit requirements, engineering studies and our engineering expertise related to these requirements. Our management and engineers periodically review these estimates. The estimates can change significantly if actual costs vary from our original assumptions or if governmental regulations change significantly. We are required to record new obligations as liabilities at fair value under generally accepted accounting principles. In estimating fair value, we considered the estimated current costs of reclamation and mine closure and applied inflation rates and a third-party profit, as required. The third-party profit is an estimate of the approximate markup that would be charged by contractors for work performed on our behalf. The resulting estimated reclamation and mine closure obligations could change significantly if actual amounts change significantly from our assumptions, which could have a material adverse effect on our results of operations and financial condition.

# Our operations may impact the environment or cause exposure to hazardous substances, and our properties may have environmental contamination, which could result in material liabilities to us.

Our operations currently use hazardous materials and generate limited quantities of hazardous wastes from time to time. We could become subject to claims for toxic torts, natural resource damages and other damages as well as for the investigation and cleanup of soil, surface water, groundwater, and other media. Such claims may arise, for example, out of conditions at sites that we currently own or operate, as well as at sites that we previously owned or operated, or at sites that we may acquire. Under certain federal and state environmental laws, our liability for such conditions may be joint and several with other owners/operators, so that we may be held responsible for more than our share of the contamination or other damages, or even for the entire share. Liability under these laws is generally strict. Accordingly, we may incur liability without regard to fault or to the legality of the conduct giving rise to the conditions.

We maintain extensive coal refuse areas and slurry impoundments at a number of our mining complexes. Such areas and impoundments are subject to extensive regulation. Slurry impoundments can fail, which could release large volumes of coal slurry into the surrounding environment. Structural failure of an impoundment can result in extensive damage to the environment and natural resources, such as bodies of water that the coal slurry reaches, as well as liability for related personal injuries and property damages, and injuries to wildlife. Some of our impoundments overlie mined-out areas, which can pose a heightened risk of failure and of damages arising out of failure. If one of our impoundments were to fail, we could be subject to substantial claims for the resulting environmental contamination and associated liability, as well as for fines and penalties.

Drainage flowing from or caused by mining activities can be acidic with elevated levels of dissolved metals, a condition referred to as "acid mine drainage," which we refer to as AMD. The treating of AMD can be costly. Although we do not currently face material costs associated with AMD, it is possible that we could incur significant costs in the future.

These and other similar unforeseen impacts that our operations may have on the environment, as well as exposures to hazardous substances or wastes associated with our operations, could result in costs and liabilities that could materially and adversely affect us.

# Judicial rulings that restrict how we may dispose of mining wastes could significantly increase our operating costs, discourage customers from purchasing our coal and materially harm our financial condition and operating results.

To dispose of mining overburden generated by our Appalachian surface mining operations, we often need to obtain permits to construct and operate valley fills and surface impoundments. Some of these permits are Clean Water Act § 404 permits issued by the Army Corps of Engineers (the Corps). Two of our operating subsidiaries were identified in an existing lawsuit, which challenged the issuance of such permits and asked that the Corps be ordered to rescind them. Two of our operating subsidiaries intervened in the suit to protect their interests in being allowed to operate under the issued permits, and the claims against one of the subsidiaries was thereafter dismissed. On February 13, 2009, the U.S. Court of Appeals for the Fourth Circuit ruled on appeals from decisions rendered prior to our intervention. On May 22, 2017, the United States District Court for the Southern District of West Virginia granted the remaining subsidiary's motion to dismiss plaintiffs' Seventh Supplemental and Amended Complaint after the D.C. Circuit Court of Appeals affirmed the EPA's final determination rescinding Mingo Logan Coal Company's 404 authorization regarding Pigeonroost Branch and Oldhouse Branch. The D.C. Circuit Court of Appeals decision finally resolved a lawsuit filed by Mingo Logan against EPA challenging EPA's authority to rescind a 404 permit authorization.

#### Changes in the legal and regulatory environment could complicate or limit our business activities, increase our operating costs or result in litigation.

The conduct of our businesses is subject to various laws and regulations administered by federal, state and local governmental agencies in the United States. These laws and regulations may change, sometimes dramatically, as a result of political, economic or social events or in response to significant events. Environmental and other non-governmental organizations and activists, many of which are well funded, continue to exert pressure on regulators and other government bodies to enact more stringent laws and regulations. Changes in the legal and regulatory environment in which we operate may impact our results, increase our costs or liabilities, complicate or limit our business activities or result in litigation. Such legal and regulatory environment changes may include changes in such items as: the processes for obtaining or renewing permits; federal lease by application programs; costs associated with providing healthcare benefits to employees; health and safety standards; accounting standards; taxation requirements; and competition laws. Furthermore, pursuant to a February 2017 executive order and the proposed rule published on July 27, 2017, the EPA will review and revise the definition of "waters of the United States," which may include re-codifying the definition that currently governs administration of the Clean Water Act. Adoption of more stringent application of existing regulations may materially increase our costs and adversely affect our operations.

#### **Risks Related to Income Taxes**

#### Recent U.S. tax legislation may materially adversely affect our financial condition, results of operations and cash flows.

The ability to use our net operating losses ("NOLs") and alternative minimum tax ("AMT") credits has been limited by the "ownership change" under Section 382 of the Internal Revenue Code (the "Code") that occurred on our emergence from bankruptcy ("the Emergence Ownership Change"). The limitation resulting from the Ownership Change is substantial and applies to all NOLs and AMT tax credits existing at the time of the Ownership Change. The limitation resulting from the Emergence Ownership Change may have a significant impact on our ability to offset future taxable income with carryforward net operating losses. NOLs and AMT credits generated after the Emergence Ownership Change are generally not subject to the limitations.

As a result of the discharge of debt in the Chapter 11 Cases, we and our subsidiaries were required to reduce the amount of our NOLs and AMT credits and other tax attributes existing at the end of 2016.

Recently enacted U.S. tax legislation has significantly changed the U.S. federal income taxation of U.S. corporations. Changes include the reduction of the U.S. corporate income tax rate, elimination of the AMT tax system, limitation of interest deductions and revision of the rules governing net operating losses. Many of these changes are effective immediately, without any transition periods or grandfathering for existing transactions.

The legislation is unclear in many respects and could be subject to potential amendments and technical corrections, as well as interpretations and implementing regulations by the Treasury and Internal Revenue Service ("IRS"), any of which could lessen or increase certain adverse impacts of the legislation. In addition, it is unclear how these U.S. federal income tax changes will affect state and local taxation, which often uses federal taxable income as a starting point for computing state and local tax liabilities.

While some of the changes made by the tax legislation may adversely affect us in one or more reporting periods and prospectively, other changes may be beneficial on a going forward basis. We continue to work with our tax advisors to determine the full impact that the recent tax legislation as a whole will have on us. We urge our investors to consult with their legal and tax advisors with respect to such legislation.

## ITEM 1B. UNRESOLVED STAFF COMMENTS.

None.

#### ITEM 2. PROPERTIES.

## **Our Properties**

At December 31, 2017, we owned or controlled, primarily through long-term leases, approximately 28,292 acres of coal land in Ohio, 1,060 acres of coal land in Maryland, 10,108 acres of coal land in Virginia, 359,160 acres of coal land in West Virginia, 98,488 acres of coal land in Wyoming, 267,857 acres of coal land in Illinois, 34,446 acres of coal land in Kentucky, 9,840 acres of coal land in Montana, 21,802 acres of coal land in New Mexico, 358 acres of coal land in Pennsylvania, and 20,165 acres of coal land in Colorado. In addition, we also owned or controlled through long-term leases smaller parcels of property in Alabama, Indiana, Washington, Arkansas, California, Utah and Texas. We lease approximately 81,436 acres of our coal land from the federal government and approximately 22,385 acres of our coal land from various state governments. Certain of our preparation plants or loadout facilities are located on properties held under leases which expire at varying dates over the next 30 years. Most of the leases contain options to renew. Our remaining preparation plants and loadout facilities are located on property owned by us or for which we have a special use permit.

Our executive headquarters occupies leased office space at One CityPlace Drive, in St. Louis, Missouri. Our subsidiaries currently own or lease the equipment utilized in their mining operations. You should see "Our Mining Operations" for more information about our mining operations, mining complexes and transportation facilities.

#### **Our Coal Reserves**

We estimate that we owned or controlled approximately 2.1. billion tons of proven and probable recoverable reserves at December 31, 2017. Our coal reserve estimates at December 31, 2017 were prepared by our engineers and geologists and reviewed by Weir International, Inc., a mining and geological consultant. Our coal reserve estimates are based on data obtained from our drilling activities and other available geologic data. Our coal reserve estimates are periodically updated to reflect past coal production and other geologic and mining data. Acquisitions or sales of coal properties will also change these estimates. Changes in mining methods or the utilization of new technologies may increase or decrease the recovery basis for a coal seam.

Our coal reserve estimates include reserves that can be economically and legally extracted or produced at the time of their determination. In determining whether our reserves meet this standard, we take into account, among other things, our potential inability to obtain a mining permit, the possible necessity of revising a mining plan, changes in estimated future costs, changes in future cash flows caused by changes in costs required to be incurred to meet regulatory requirements and obtaining mining permits, variations in quantity and quality of coal, and varying levels of demand and their effects on selling prices. We use various assumptions in preparing our estimates of our coal reserves. You should see "Inaccuracies in our estimates of our coal reserves could result in decreased profitability from lower than expected revenues or higher than expected costs" contained in Item 1A, "Risk Factors."

The following tables present our estimated assigned and unassigned recoverable coal reserves at December 31, 2017:

# Total Assigned Reserves (Tons in millions)

				Culfus	Content (lb	oc now	As			Mining	Method	Dact I	Reserve
	Total Assigned Recoverable				nillion Btus		Received Btus per lb.	Reserve	e Control		Under-		mates
	Reserves	Proven	Probable	<1.2	1.2-2.5	>2.5	(1)	Leased	Owned	Surface	ground	2015	2016
Wyoming	1,025	1,019	6	963	62	_	8,832	1,025		1,025	_	1,318	1,115
Colorado	53	47	6	53	_	_	11,476	53	_	_	53	53	56
Central App.	69	59	10	25	44	_	13,076	62	7	22	47	35	70
Northern App.	35	32	3	_	35	_	13,018	5	30	_	35	40	48
Illinois	35	20	15	_	_	35	10,737	30	5	_	35	37	38
Total	1,217	1,177	40	1,041	141	35	9,365	1,175	42	1,047	170	1,483	1,327

(1) As received Btus per lb. includes the weight of moisture in the coal on an as sold basis.

# Total Unassigned Reserves (Tons in millions)

				S	ulfur Content					Mining	Method
	Total Unassigned Recoverable			(lbs.	per million Bt	us)	As Received	Reserve	Control		Under-
	Reserves	Proven	Probable	<1.2	1.2-2.5	>2.5	Btus per lb.(1)	Leased	Owned	Surface	ground
Wyoming	290	244	46	242	48		8,446	290		290	_
Colorado	28	22	6	28	_	_	11,339	28	_	_	28
Central App.	51	44	7	14	24	13	12,482	2	49	33	18
Northern App.	198	115	83	_	195	3	13,009	9	189	_	198
Illinois	285	189	96	_	_	285	11,162	59	226	3	282
Total	852	614	238	284	267	301	10,753	388	464	326	526

(1) As received Btus per lb. includes the weight of moisture in the coal on an as sold basis.

Federal and state legislation controlling air pollution affects the demand for certain types of coal by limiting the amount of sulfur dioxide which may be emitted as a result of fuel combustion and encourages a greater demand for low-sulfur coal. All of our identified coal reserves have been subject to preliminary coal seam analysis to test sulfur content. Of these reserves, approximately 66% consist of compliance coal, or coal which emits 1.2 pounds or less of sulfur dioxide per million Btus upon combustion, while an additional approximately 8% could be sold as low-sulfur coal. The balance is classified as high-sulfur coal. Most of our reserves are suitable for the domestic steam coal markets. A substantial portion of the low-sulfur and compliance coal reserves at a number of our Appalachian mining complexes may also be used as metallurgical coal.

The carrying cost of our coal reserves at December 31, 2017 was \$0.4 billion, consisting of \$4.7 million of prepaid royalties and a net book value of coal lands and mineral rights of \$0.4 billion.

#### **Reserve Acquisition Process**

We acquire a significant portion of the coal we control in the western United States through the lease-by-application (LBA) process. Under this process, before a mining company can obtain new coal reserves, the coal tract must be nominated for lease, and the company must win the lease through a competitive bidding process. The LBA process can last anywhere from five to ten years or more from the time the coal tract is nominated to the time a final bid is accepted by the BLM. After the LBA is awarded, the company then conducts the necessary testing to determine what amount can be classified as reserves.

To initiate the LBA process, companies wanting to acquire additional coal must file an application with the BLM's state office indicating interest in a specific coal tract. The BLM reviews the initial application to determine whether the application conforms to existing land-use plans for that particular tract of land and that the application would provide for maximum coal recovery. The application is further reviewed by a regional coal team at a public meeting. Based on a review of the available information and public comment, the regional coal team will make a recommendation to the BLM whether to continue, modify or reject the application.

If the BLM determines to continue the application, the company that submitted the application will pay for a BLM-directed environmental analysis or an environmental impact statement to be completed. This analysis or impact statement is subject to publication and public comment. The BLM may consult with other governmental agencies during this process, including state and federal agencies, surface management agencies, Native American tribes or bands, the U.S. Department of Justice or others as needed. The public comment period for an analysis or impact statement typically occurs over a 60-day period.

After the environmental analysis or environmental impact statement has been issued and a recommendation has been published that supports the lease sale of the LBA tract, the BLM schedules a public competitive lease sale. The BLM prepares an internal estimate of the fair market value of the coal that is based on its economic analysis and comparable sales analysis. Prior to the lease sale, companies interested in acquiring the lease must send sealed bids to the BLM. The bid amounts for the lease are payable in five annual installments, with the first 20% installment due when the mining operator submits its initial bid for an LBA. Before the lease is approved by the BLM, the company must first furnish to the BLM an initial rental payment for the first year of rent along with either a bond for the next 20% annual installment payment for the bid amount, or an application for history of timely payment, in which case the BLM may waive the bond requirement if the company successfully meets all the qualifications of a timely payor. The bids are opened at the lease sale. If the BLM decides to grant a lease, the lease is awarded to the company that submitted the highest total bid meeting or exceeding the BLM's fair market value estimate, which is not published. The BLM, however, is not required to grant a lease even if it determines that a bid meeting or exceeding the fair market value of the coal has been submitted. The winning bidder must also submit a report setting forth the nature and extent of its coal holdings to the U.S. Department of Justice for a 30-day antitrust review of the lease. If the successful bidder was not the initial applicant, the BLM will refund the initial applicant certain fees it paid in connection with the application process, for example the fees associated with the environmental analysis or environmental impact statement, and the winning bidder will bear those costs. Coal won through the LBA process and subject to federal leases are administered by the U.S. Department of Interior under the Federal Coal Leasing Amendment Act of 1976. In addition, we occasionally add small coal tracts adjacent to our existing LBAs through an agreed upon lease modification with the BLM. Once the BLM has issued a lease, the company must also complete the permitting process before it can mine the coal. Please refer to the section entitled "Environmental and Other Regulatory Matters" under Item 1.

Most of our federal coal leases have an initial term of 20 years and are renewable for subsequent 10-year periods and for so long thereafter as coal is produced in commercial quantities. These leases require diligent development within the first ten years of the lease award with a required coal extraction of 1.0% of the total coal under the lease by the end of that 10-year period. At the end of the 10-year development period, the lessee is required to maintain continuous operations, as defined in the applicable leasing regulations. In certain cases a lessee may combine contiguous leases into a logical mining unit, which we refer to as an LMU. This allows the production of coal from any of the leases within the LMU to be used to meet the continuous operation requirements for the entire LMU. Some of our mines are also subject to coal leases with applicable state regulatory agencies and have different terms and conditions that we must adhere to in a similar way to our federal leases. Under these federal and state leases, if the leased coal is not diligently developed during the initial 10-year development period or if certain other terms of the leases are not complied with, including the requirement to produce a minimum quantity of coal or pay a minimum production royalty, if applicable, the BLM or the applicable state regulatory agency can terminate the lease prior to the expiration of its term.

On January 15, 2016, the federal government ordered a moratorium on new leases for coal mined from federal lands as part of a review of the government's management of federally-owned coal. In March 2017, the U.S. Secretary of Interior signed Secretarial Order 3348 lifting that moratorium and halting the Federal Coal Program Programmatic Environmental Impact Statement that was in process at the time. Litigation is currently pending in the United States District Court for the District of Montana challenging the lifting of the moratorium as a violation of the National Environmental Policy Act, the Mineral Leasing Act and the Federal Land Policy and Management Act. Although the Bureau of Land Management is now working to process coal lease applications and modifications expeditiously in accordance with regulations and guidance that existed before Secretarial Order 3338, which imposed the moratorium on new coal leases, any delay in the LBA process, including any delay caused by the now-lifted moratorium could prevent us from obtaining replacement reserves when we require them. Also, the outcome of the government's review is uncertain and could have a material and adverse impact on our business in any number of ways including by limiting our ability to mine reserves under ongoing or future applications, by increasing the costs or timeframe associated with obtaining leases under the LBA program, by making it uneconomical for us to participate in the programs or by preventing us from obtaining replacement reserves if the LBA program were to be terminated. Please see "Our inability to acquire additional coal reserves or our inability to develop coal reserves in an economically feasible manner may adversely affect our business," contained in Item 1A. "Risk Factors" for more information.

## **Title to Coal Property**

Title to coal properties held by lessors or grantors to us and our subsidiaries and the boundaries of properties are normally verified at the time of leasing or acquisition. However, in cases involving less significant properties and consistent with industry practices, title and boundaries are not completely verified until such time as our independent operating subsidiaries prepare to mine such reserves. If defects in title or boundaries of undeveloped reserves are discovered in the future, control of and the right to mine such reserves could be adversely affected. You should see "A defect in title or the loss of a leasehold interest in certain property or surface rights could limit our ability to mine our coal reserves or result in significant unanticipated costs" contained in Item 1A, "Risk Factors" for more information.

At December 31, 2017, approximately 24% of our coal reserves were held in fee, with the balance controlled by leases, most of which do not expire until the exhaustion of mineable and merchantable coal. Under current mining plans, substantially all reported leased reserves will be mined out within the period of existing leases or within the time period of assured lease renewals. Royalties are paid to lessors either as a fixed price per ton or as a percentage of the gross sales price of the mined coal. The majority of the significant leases are on a percentage royalty basis. In some cases, a payment is required, payable either at the time of execution of the lease or in annual installments. In most cases, the prepaid royalty amount is applied to reduce future production royalties.

From time to time, lessors or sublessors of land leased by our subsidiaries have sought to terminate such leases on the basis that such subsidiaries have failed to comply with the financial terms of the leases or that the mining and related operations conducted by such subsidiaries are not authorized by the leases. Some of these allegations relate to leases upon which we conduct operations material to our consolidated financial position, results of operations and liquidity, but we do not believe any pending claims by such lessors or sublessors have merit or will result in the termination of any material lease or sublease.

We leased approximately 57,773 acres of property to other coal operators in 2017. We received royalty income of \$4.1 million during 2017 from the mining of approximately 1.2 million tons, \$1.1 million during the period October 2 through December 31, 2016 from the mining of approximately 0.4 million tons, \$1.7 million during the period January 1 through October 1, 2016 from the mining of approximately 0.6 million tons, and \$6.3 million in 2015 from the mining of approximately 2.1 million tons on those properties. We have included reserves at properties leased by us to other coal operators in the reserve figures set forth in this report.

## ITEM 3. LEGAL PROCEEDINGS.

We are involved in various claims and legal actions arising in the ordinary course of business, including employee injury claims. After conferring with counsel, it is the opinion of management that the ultimate resolution of these claims, to the extent not previously provided for, will not have a material adverse effect on our consolidated financial condition, results of operations or liquidity.

#### ITEM 4. MINE SAFETY DISCLOSURES.

The statement concerning mine safety violations or other regulatory matters required by Section 1503(a) of the Dodd-Frank Wall Street Reform and Consumer Protection Act and Item 104 of Regulation S-K is included in Exhibit 95 to this Annual Report on Form 10-K for the period ended December 31, 2017.

#### **PART II**

# ITEM 5. MARKET FOR REGISTRANT'S COMMON EQUITY, RELATED STOCKHOLDER MATTERS AND ISSUER PURCHASES OF EQUITY SECURITIES.

Our common stock is listed on the New York Stock Exchange ("NYSE") under the symbol "ARCH" and has been trading since October 5, 2016 upon our emergence from bankruptcy. No prior established public trading market existed for this newly issued common stock prior to this date. Based upon information provided by our transfer agent, as of February 16, 2018, we had four stockholders of record.

Holders of our common stock are entitled to receive dividends when they are declared by our Board of Directors. We paid dividends on our common stock totaling \$24.4 million in 2017. There is no assurance as to the amount or payment of dividends in the future because they will be subject to ongoing Board review and authorization will be based on a number of factors, including business and market conditions, the Company's future financial performance and other capital priorities.

The following table sets forth for each period indicated the dividends paid per common share and the per share high and low closing prices for our common stock as reported on the NYSE for the periods presented:

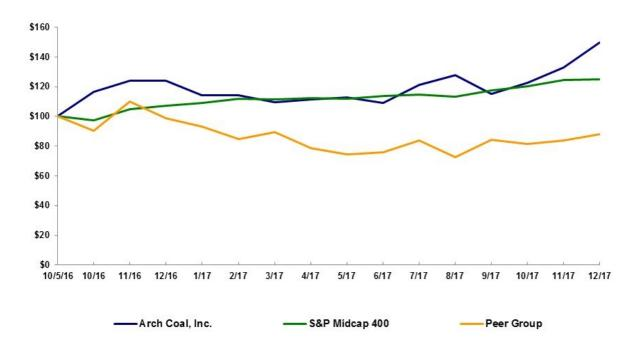
	High	Low	idends per mon share
Year Ended December 31, 2017			
First quarter	\$ 79.27	\$ 63.24	\$ _
Second quarter	77.59	60.13	0.35
Third quarter	81.09	67.39	0.35
Fourth quarter	94.57	68.95	0.35
Year Ended December 31, 2016			
First quarter	\$ _	\$ _	\$ _
Second quarter	_	_	_
Third quarter	_	_	_
Fourth quarter (from October 5, 2016)	86.47	59.05	_

## Stockholder Return Performance Presentation

The following graph compares the cumulative 15-month total return of holders of Arch Coal, Inc.'s common stock with the cumulative total returns of the S&P Midcap 400 index and a customized peer group of three companies: Cloud Peak Energy Inc., Cnx Resources Corp and Westmoreland Coal Company. The graph assumes that the value of the investment in our common stock, the S&P Midcap 400 index, and in the peer group (including reinvestment of dividends) was \$100 on October 5, 2016 and tracks it through December 31, 2017.

## COMPARISON OF 15 MONTH CUMULATIVE TOTAL RETURN\*

Among Arch Coal, Inc., the S&P Midcap 400 Index, and a Peer Group



\*\$100 invested on 10/5/16 in stock or 9/30/16 in index, including reinvestment of dividends. Fiscal year ending December 31.

Copyright© 2018 Standard & Poor's, a division of S&P Global. All rights reserved.

	10/5/2016	10/16	11/16	12/16	1/17	2/17	3/17	4/17
	•							
Arch Coal, Inc.	100.00	116.48	123.86	123.89	114.27	114.06	109.43	111.49
S&P Midcap 400	100.00	97.32	105.12	107.42	109.22	112.08	111.65	112.58
Peer Group	100.00	90.38	110.03	99.01	93.25	84.56	89.55	78.93
	5/17	6/17	7/17	8/17	9/17	10/17	11/17	12/17
Arch Coal, Inc.	112.88	108.94	121.33	127.97	114.94	122.44	132.87	149.93
S&P Midcap 400	112.03	113.85	114.85	113.09	117.52	120.18	124.59	124.87
Peer Group	74.35	75.91	83.97	72.58	84.44	81.29	83.65	87.92
Tl						. C		

The stock price performance included in this graph is not necessarily indicative of future stock price performance.

## **Issuer Purchases of Equity Securities**

During April 2017, the Board of Directors of Arch Coal, Inc. authorized a new share repurchase program for up to \$300 million of its common stock. In October 2017, the Company's Board of Directors approved an incremental \$200 million increase to the share repurchase program bringing the total authorization to \$500 million. Below is a table showing the share repurchase activity in 2017:

2017:	Total Number of Shares Purchased	A	Average Price Paid per Share	Total Number of Shares Purchased as Part of Publicly Announced Program	Approximate Dollar Value of Shares that May Yet Be Purchased Under the Plan (in thousands)
1st quarter	_	\$	_	_	\$
2nd quarter	710,701	\$	71.82	710,701	448,957
3rd quarter	2,208,133	\$	75.49	2,208,133	282,272
4th quarter	1,058,381	\$	79.73	1,058,381	197,892
Total shares repurchased	3,977,215	\$	75.96	3,977,215	

The timing of any future share repurchases, and the ultimate number of shares purchased, will depend on a number of factors, including business and market conditions, the Company's future financial performance and other capital priorities. The shares will be acquired in the open market or through private transactions in accordance with the Securities and Exchange Commission requirements. The share repurchase program has no termination date, but may be amended, suspended or discontinued at any time and does not commit the Company to repurchase shares of its common stock. The actual number and value of the shares to be purchased will depend on the performance of the Company's stock price and other market conditions.

# ITEM 6. SELECTED FINANCIAL DATA.

	Suc	cesso	r	I			Pred	lece	ssor	
(In thousands, except per share data)	Year Ended December 31, 2017		October 2 through December 31, 2016	ť	January 1 hrough October 1, 2016	]	Year Ended December 31, 2015		Year Ended December 31, 2014	Year Ended ember 31, 2013
Statement of Operations Data:			(1)		(1)		(2)			(3)
Revenues	\$ 2,324,623	\$	575,688	\$	1,398,709	\$	2,573,260	\$	2,937,119	\$ 3,014,357
Asset impairment and mine closure costs	_		_		129,267		2,628,303		24,113	220,879
Goodwill impairment	_		_		_		_		_	265,423
Income (loss) from operations	232,396		46,118		(257,138)		(2,865,063)		(149,531)	(663,141)
Interest expense	(26,905)		(11,241)		(135,888)		(397,979)		(390,946)	(381,267)
Non-operating expenses	(4,945)		(759)		1,627,828		(27,910)		_	(42,921)
Income (loss) from continuing operations	238,450		33,449		1,242,081		(2,913,142)		(558,353)	(745,228)
Net income (loss) attributable to Arch Coal	238,450		33,449		1,242,081		(2,913,142)		(558,353)	(641,832)
Basic earnings (loss) per common share	\$ 10.05	\$	1.34	\$	58.33	\$	(136.86)	\$	(26.31)	\$ (30.26)
Diluted earnings (loss) per common share	\$ 9.84	\$	1.31	\$	58.28	\$	(136.86)	\$	(26.31)	\$ (30.26)
Balance Sheet Data:										
Total assets	\$ 1,979,632	\$	2,136,597	\$	2,123,829	\$	5,041,881	\$	8,346,362	\$ 8,896,571
Working capital	496,913		566,391		522,465		(4,361,009)		1,023,357	1,293,849
Current maturities of debt	15,783		11,038		6,662		5,042,353		12,191	14,419
Long-term debt, less current maturities	310,134		351,841		353,272		30,953		5,064,818	5,043,454
Other long-term obligations	669,552		725,948		786,015		755,283		695,881	717,174
Noncurrent deferred income tax liability	_		_		_		_		422,809	413,546
Arch Coal stockholders' equity	665,865		746,577		687,483		(1,244,289)		1,668,154	2,253,249
Cash Flow Data:										
Cash provided by (used in) operating activities	396,473		84,192	I	(228,218)		(44,367)		(33,582)	55,742
Depreciation, depletion and amortization, including amortization of sales contracts, net	176,449		33,400		190,853		370,534		405,561	438,247
Capital expenditures	59,205		15,214		82,434		119,024		147,286	296,984
Net proceeds from the issuance of long term debt	298,500		13,214		02,434		119,024		(4,519)	623,511
Payments to retire debt, including redemption premium	325,684		_		_		_		(4,519)	623,511
			_		_		_		_	020,000
Purchases of treasury stock	301,512								2.422	25.475
Dividend payments	24,369		_		_		_		2,123	25,475
Operating Data:	00.240		20.012		C7 120		127 (22		124.200	120.007
Tons sold	98,218		26,812		67,128		127,632		134,360	139,607
Tons produced	96,686		26,619		66,658		126,820		132,614	136,613
Tons purchased from third parties	1,532		193		481		1,287		1,182	2,925

- (1) Our 2016 results were impacted by the filing of bankruptcy, subsequent emergence and the application of fresh start accounting. See Note 3 to the Consolidated Financial Statements, "Emergence from Bankruptcy and Fresh Start Accounting" for additional information.
- (2) Our results in 2015 were impacted by further weakening of both the thermal and metallurgical coal markets. We incurred \$2.6 billion of mine closure and asset impairment charges during the year; for additional information see Note 6 to the Consolidated Financial Statements, "Impairment Charges and Mine Closure Costs."
- (3) As part of a strategy to divest non-core thermal coal assets, on August 16, 2013, we sold Canyon Fuel Company, LLC ("Canyon Fuel") to Bowie Resources, LLC for \$423 million. Canyon Fuel operated the Sufco and Skyline longwall mining complexes and the Dugout Canyon continuous miner operation in Utah. We recognized a gain on the sale of Canyon Fuel, net of tax, of \$77.0 million during the third quarter of 2013.

The selected financial information presented above for the year ended December 31, 2017; the period October 2 through December 31, 2016, the period from January 1 through October 1, 2016, and the years ended December 31, 2015, 2014 and 2013 was derived from, and is qualified by, reference to our Consolidated Financial Statements, including the notes thereto, contained elsewhere herein. The selected financial information should be read in conjunction with the Consolidated Financial Statements and related notes and Item 7, "Management's Discussion and Analysis of Financial Condition and Results of Operations."

As a result of the application of fresh start accounting as of the Plan Effective Date, the financial statements on or prior to October 1, 2016 are not comparable with the financial statements after October 1, 2016. References to "Successor" refer to the Company after October 1, 2016, after giving effect to the application of fresh start accounting; references to "Predecessor" refer to the Company on or prior to October 1, 2016.

## ITEM 7. MANAGEMENT'S DISCUSSION AND ANALYSIS OF FINANCIAL CONDITION AND RESULTS OF OPERATIONS.

#### Overview

Our results for the year ended December 31, 2017 benefited from strength in both the metallurgical and international thermal coal markets, while the domestic thermal market was largely stable. Metallurgical coal markets remained volatile throughout 2017 with several notable spikes in prompt international pricing. Despite the volatility, prompt international pricing at all times in 2017 remained at levels that supported significant cash margins for our low cost metallurgical operations. We believe the volatility seen in 2017 is an indication of a global market that is in fairly tight balance. Years of global underinvestment in the industry and a return of more robust economic growth have led to a supply and demand balance that is sensitive to any significant supply disruption. Throughout the prompt pricing volatility of 2017 our realized net back prices remained fairly stable. This stability was due to having committed and priced significant volumes prior to the beginning of the year, and timing of specific index based pricing mechanisms and pricing negotiations. Future volatility in prompt international pricing will likely have a greater impact on realized net back pricing as we have elected to sell less of our planned 2018 production volumes on a full year fixed price basis.

Domestic thermal coal markets remained at levels that supported positive cash margins at all of our thermal operations throughout 2017. Natural gas prices remained tightly range bound for effectively the full year, as supply and demand for the competing fuel largely remained in balance. Late in the year, natural gas production levels began to increase, pressuring prices before increased seasonal heating demand drove natural gas prices higher. Natural gas pricing at the levels encountered in 2017 allowed some thermal coals, particularly Powder River Basin coals, to compete economically for electric generation in many regions of the country. Throughout the year, international thermal markets supported west coast export shipments from certain of our operations. Additionally, pricing in international thermal coal markets strengthened in the second half of the year increasing the opportunity for certain of our operations to economically ship coal into both the Atlantic and Pacific thermal coal markets.

## Filing Under Chapter 11 of the United States Bankruptcy Code

On January 11, 2016 (the "Petition Date"), Arch Coal and substantially all of its wholly owned domestic subsidiaries (the "Filing Subsidiaries" and, together with Arch Coal, the "Debtors"; the Debtors, solely following the effective date of the Plan, the "Reorganized Debtors") filed voluntary petitions for reorganization (collectively, the "Bankruptcy Petitions") under Chapter 11 of Title 11 of the U.S. Code (the "Bankruptcy Code") in the United States Bankruptcy Court for the Eastern District of Missouri (the "Court"). The Debtors' Chapter 11 Cases (collectively, the "Chapter 11 Cases") were jointly administered under the caption *In re Arch Coal*, *Inc.*, *et al.* Case No. 16-40120 (lead case). During the Chapter 11 Cases, each Debtor operated its

business as a "debtor in possession" under the jurisdiction of the Court and in accordance with the applicable provisions of the Bankruptcy Code and the orders of the Court.

Upon emergence from bankruptcy on October 5, 2016, Arch Coal applied the provisions of fresh start accounting effective October 1, 2016 which resulted in Arch becoming a new entity for financial reporting purposes. Accordingly, the consolidated financial statements and accompanying footnotes on or after October 1, 2016 are not comparable to the consolidated financial statements prior to that date. References to "Successor" in the consolidated financial statements and footnotes are in reference to reporting dates on or after October 2, 2016; references to "Predecessor" in the consolidated financial statements and footnotes are in reference to reporting dates through October 1, 2016 which includes the impact of the Plan provisions and the application of fresh start accounting.

## **Results of Operations - Successor**

## Year Ended December 31, 2017 and Period from October 2 through December 31, 2016

*Revenues*. Our revenues include sales to customers of coal produced at our operations and coal purchased from third parties. Transportation costs are included in cost of coal sales and amounts billed by us to our customers for transportation are included in revenues.

*Coal sales.* The following table summarizes information about our coal sales for the year ended December 31, 2017 and the period from October 2 through December 31, 2016:

		Succ	essor		
	Year I	Ended December 31, 2017		ober 2 through ember 31, 2016	
		(In tho	usands)		
Coal sales	\$	2,324,623	\$	575,688	
Tons sold		98,218		26,812	

Coal sales for the year ended December 31, 2017 by segment were approximately 44% Powder River Basin, 38% Metallurgical, and 17% Other. Tons sold for the year by segment were approximately 82% Powder River Basin, 8% Metallurgical, and 9% Other. Coal sales for the period from October 2 through December 31, 2016 by segment were approximately 48% Powder River Basin, 35% Metallurgical, and 17% Other. Tons sold for the period by segment were approximately 81% Powder River Basin, 9% Metallurgical, and 10% Other. See discussion in "Operational Performance" below for further information about regional results.

Costs, expenses and other. The following table summarizes costs, expenses and other components of operating income for year ended December 31, 2017 and the period from October 2 through December 31, 2016:

		Successor				
		Year	Ended December 31, 2017		ober 2 through ember 31, 2016	
			(In tho	usands)		
Cost of sales (exclusive of items shown separately below)		\$	1,843,093	\$	470,644	
Depreciation, depletion and amortization			122,464		32,604	
Accretion on asset retirement obligations			30,209		7,634	
Amortization of sales contracts, net			53,985		796	
Change in fair value of coal derivatives and coal trading activities, net			7,222		396	
Selling, general and administrative expenses	149,314		86,821		22,836	
Gain on sale of Lone Mountain Processing, Inc.			(21,297)		_	
Other operating (income) expense, net			(30,270)		(5,340)	
Total costs, expenses and other		\$	2,092,227	\$	529,570	

Cost of sales. Our cost of sales for the year ended December 31, 2017 consisted primarily of labor related costs (approximately 27%), repairs and supplies (approximately 35%), operating taxes and royalties (approximately 21%), and transportation costs (approximately 14%). For the period from October 2 through December 31, 2016, our cost of sales consisted primarily of labor related costs (approximately 25%), repairs and supplies (approximately 33%), operating taxes and royalties (approximately 22%), and transportation costs (approximately 12%). See discussion in "Operational Performance" below for information about segment cost results.

Depreciation, depletion and amortization. Our depreciation, depletion and amortization costs for the year ended December 31, 2017 consist of depreciation of plant and equipment (approximately 60%), depletion of reserves (approximately 19%), and amortization of development costs (approximately 21%). For the period from October 2 through December 31, 2016 these costs consist of depreciation of plant and equipment (approximately 63%), depletion of reserves (approximately 20%), and amortization of development costs (approximately 17%). This reflects the application of fresh start accounting. For further information on fresh start accounting, please see Note 3 to the Consolidated Financial Statements, "Emergence from Bankruptcy and Fresh Start Accounting."

Accretion on asset retirement obligation. For the year ended December 31, 2017, approximately 67%, and for the period from October 2 through December 31, 2016 approximately 66% of the accretion on our asset retirement obligation is attributable to our large surface operations in the Powder River Basin.

Selling, general and administrative expenses. For the year ended December 31, 2017, selling, general and administrative expenses consist primarily of compensation costs of \$54.9 million, and professional services and usage and maintenance agreements of \$20.7 million. For the period from October 2 through December 31, 2016, selling, general and administrative expenses consist primarily of compensation costs of \$15.3 million, and professional services and usage and maintenance agreements of \$5.1 million.

*Gain on sale of Lone Mountain Processing, Inc.* During the year ended December 31, 2017 we sold Lone Mountain Processing Inc. and Cumberland River Coal LLC to Revelation Energy LLC, generating a gain of approximately \$21.3 million. For further information on the sale of Lone Mountain Processing Inc. and Cumberland River Coal LLC to Revelation Energy LLC, please see Note 5 to the Consolidated Financial Statements, "Divestitures."

Other operating (income) expense, net. Other operating (income) expense, net for the year ended December 31, 2017 consists primarily of miscellaneous revenues including royalties, transloading fees, insurance recoveries, and net gains on asset sales totaling \$31.6 million, and net income from equity investments of \$8.6 million, partially offset by miscellaneous expenses primarily related to our land company of \$9.8 million. Other operating (income) expense, net for the period from October 2 through December 31, 2016 consists primarily of miscellaneous revenues including royalties and net gains on asset sales of \$5.0 million and net income from equity investments of \$1.7 million, partially offset by miscellaneous expenses primarily related to our land company of \$1.4 million.

*Non-operating expense.* The following table summarizes non-operating expense for the year ended December 31, 2017 and the period from October 2 through December 31, 2016:

	Successor				
				ober 2 through ember 31, 2016	
	(In thousands)				
Net loss resulting from early retirement of debt and debt restructuring	\$	(2,547)	\$	_	
Reorganization income (loss), net	\$	(2,398)	\$	(759)	
Total nonoperating expense	\$	(4,945)	\$	(759)	

Nonoperating expenses in the year ended December 31, 2017 are related to efforts to replace our securitization facility and expenses associated with our Chapter 11 reorganization. Nonoperating expenses for the period from October 2 through December 31, 2016 are expenses associated with our Chapter 11 reorganization. See further discussion in Note 3 to the Consolidated Financial Statements, "Emergence from Bankruptcy and Fresh Start Accounting", and Note 14, "Debt and Financing Arrangements."

*Provision for income taxes.* The following table summarizes our provision for income taxes for the year ended December 31, 2017 and the period from October 2 through December 31, 2016:

		Succ	essor	
				October 2 through December 31, 2016
	(In thousands)			s)
Provision for (benefit from) income taxes	\$	(35,255)	\$	1,156

On December 22, 2017 the Tax Cut and Jobs Act of 2017 ("the Act") was signed into law making significant changes to the Internal Revenue Code. Changes include, but are not limited to, a corporate tax rate decrease from 35% to 21% effective for tax years beginning after December 31, 2017, the elimination of the corporate alternative minimum tax regime effective for tax years beginning after December 31, 2017, implementation of a process whereby corporations with unused alternative minimum tax credits will be refunded during 2018-2022, the transition of U.S. international taxation from a worldwide tax system to a territorial system, a one-time transition tax on the mandatory deemed repatriation of cumulative foreign earnings as of December 31, 2017, further limitation on the deductibility of certain executive compensation, allowance for immediate capital expensing of certain qualified property, and limitations on the amount of interest expense deductible beginning in 2018. We have provided our best estimate of the impact of the Act in our year-end income tax provision in accordance with our understanding of the Act and guidance available as of the date of this filing and as a result have recorded \$35.7 million as an additional income tax benefit in the fourth quarter of 2017, the period in which the legislation was enacted. A \$35.7 million benefit was recorded from the release of a valuation allowance offsetting alternative minimum tax credits that have become refundable by the Act, as well as carryback claims filed in the fourth quarter related to specified liability losses that resulted in claims for refund of previously paid alternative minimum taxes. See further discussion in Note 15, to the Consolidated Financial Statements "Taxes."

## **Operational Performance- Successor**

## Year Ended December 31, 2017 and Period from October 2 through December 31, 2016

Our mining operations are evaluated based on Adjusted EBITDAR, per-ton cash operating costs (defined as including all mining costs except depreciation, depletion, amortization, accretion on asset retirements obligations, and pass-through transportation expenses), and on other non-financial measures, such as safety and environmental performance. Adjusted EBITDAR is defined as net income attributable to the Company before the effect of net interest expense, income taxes, depreciation, depletion and amortization, the amortization of sales contracts, the accretion on asset retirement obligations, and reorganization items, net. Adjusted EBITDAR may also be adjusted for items that may not reflect the trend of future results by excluding transactions that are not indicative of our core operating performance. Adjusted EBITDAR is not a measure of financial performance in accordance with generally accepted accounting principles, and items excluded from Adjusted EBITDAR are significant in understanding and assessing our financial condition. Therefore, Adjusted EBITDAR should not be considered in isolation, nor as an alternative to net income, income from operations, cash flows from operations or as a measure of our profitability, liquidity or performance under generally accepted accounting principles. Furthermore, analogous measures are used by industry analysts to evaluate the Company's operating performance. Investors should be aware that our presentation of Adjusted EBITDAR may not be comparable to similarly titled measures used by other companies.

The following table shows operating results of continuing coal operations for the year ended December 31, 2017 and the period from October 2 through December 31, 2016.

	_	Successor						
		Year Ended D 31, 201			October 2 through December 31, 2016			
Powder River Basin								
Tons sold (in thousands)			80,604		21,824			
Coal sales per ton sold	\$	5	12.49	\$	12.41			
Cash cost per ton sold	9	5	10.53	\$	9.88			
Cash margin per ton sold	\$	5	1.96	\$	2.53			
Adjusted EBITDAR (in thousands)	9	5	158,882	\$	55,765			
Metallurgical								
Tons sold (in thousands)			8,192		2,442			
Coal sales per ton sold	\$	5	90.17	\$	65.61			
Cash cost per ton sold	9	5	60.76	\$	52.98			
Cash margin per ton sold	9	5	29.41	\$	12.63			
Adjusted EBITDAR (in thousands)	9	5	243,616	\$	30,819			
Other Thermal								
Tons sold (in thousands)			9,205		2,510			
Coal sales per ton sold	9	5	34.85	\$	34.01			
Cash cost per ton sold	9	5	24.20	\$	21.79			
Cash margin per ton sold	9	5	10.65	\$	12.22			
Adjusted EBITDAR (in thousands)	9	5	102,006	\$	31,159			

This table reflects numbers reported under a basis that differs from U.S. GAAP. See the "Reconciliation of Non-GAAP measures" below for explanation and reconciliation of these amounts to the nearest GAAP figures. Other companies may calculate these per ton amounts differently, and our calculation may not be comparable to other similarly titled measures.

*Powder River Basin* — Adjusted EBITDAR for the year ended December 31, 2017 reflects relatively stable natural gas prices throughout the year at levels that allowed Powder River Basin coal to be competitive for electric generation in many regions of the country. Our tons sold volume fluctuated throughout the year with seasonal increases and decreases in heating and cooling demand. Customers in general are shifting to shorter term purchase contracts, and more actively managing delivery volumes to match their seasonal demand fluctuations. Our cash cost per ton sold was impacted by these volume fluctuations and increased diesel pricing. We are actively managing our operations to enhance our flexibility to respond to these volume fluctuations efficiently. Our focus remains on cost control efforts in this dynamic market. We expect future demand for Powder River Basin coal will be largely dependent on natural gas pricing and seasonal demand factors.

Adjusted EBITDAR for the period from October 2 through December 31, 2016 benefited from cost control efforts and rebounding demand driven by rising natural gas prices that increased the competitiveness of Powder River Basin coal for

electric generation versus the competing fuel. Rising gas prices resulted from favorable summer heat, increased natural gas exports, both pipeline and liquefied natural gas, and flat to slightly declining natural gas production. Cost control efforts included adjusting operations to align with current market volume expectations.

Metallurgical — Adjusted EBITDAR for the year ended December 31, 2017 benefited from sustained strength in international pricing for metallurgical coal. As discussed above, prompt international coking coal prices moved significantly during the year, but always remained at levels that provided significant margins for our low cost operations. Improved coal sales per ton sold was partially offset by the related increase in royalties and operating taxes. During the third quarter of the year, we experienced adverse geologic conditions at both the Leer and Mountain Laurel longwall operations, limiting production volume at that time. Conditions at those operations returned to a more normal state later in the year. Sales volumes were also negatively impacted at year end by logistics and weather issues that pushed some scheduled shipments out of the year. Our metallurgical segment sold 6.4 million tons of coking coal and 1.8 million tons of associated thermal and PCI coal in the year ended December 31, 2017. Longwall operations accounted for approximately 57% of our shipment volume in the year.

Adjusted EBITDAR for the period from October 2 through December 31, 2016 benefited from the significant increase in international pricing for metallurgical coal. Supply shortages driven by a Chinese mandate to restrict its domestic supply, supply rationalization in North America, years of global underinvestment in the industry, and some specific international supply disruptions, particularly in Australia, resulted in a significant increase in international prompt metallurgical coal prices. Our ability to take advantage of the rapid increase in prompt international pricing was muted due to having significant volumes for the period committed and priced prior to the rapid increase. Our metallurgical segment sold 1.9 million tons of metallurgical coal and 0.5 million tons of associated thermal coal in the period from October 2 through December 31, 2016. Longwall operations accounted for approximately 55% of our shipment volume in the period. Late in the period prompt international metallurgical pricing began to retreat as loosening of Chinese supply restrictions and easing of supply disruptions began to mitigate the supply shortage.

Other Thermal— Adjusted EBITDAR for the year ended December 31, 2017 benefited from the stable natural gas pricing discussed in the Powder River Basin segment discussion above, and international thermal coal prices that supported certain export sales. These benefits were recognized throughout the year at our low cost West Elk longwall operation which has exposure to the Pacific international thermal markets. Later in the year Atlantic international thermal coal prices rose to levels that made export opportunities economic for our Coal Mac operation.

Adjusted EBITDAR for the period from October 2 through December 31, 2016 benefited from the increased natural gas pricing discussed in the Powder River Basin segment discussion above, and increased international thermal prices. These benefits were primarily recognized at our West Elk operation where domestic opportunities increased and export opportunities became economic. Partially offsetting those positive trends were operating issues at our Viper operation's largest customer that significantly reduced sales volume in the period.

#### **Results of Operations - Predecessor**

### Period from January 1 through October 1, 2016 and Year Ended December 31, 2015

*Revenues*. Our revenues include sales to customers of coal produced at our operations and coal purchased from third parties. Transportation costs are included in cost of coal sales and amounts billed by us to our customers for transportation are included in revenues.

*Coal sales.* The following table summarizes information about our coal sales for the period from January 1 through October 1, 2016 and the year ended December 31, 2015.

	 Predecessor				
	 January 1 through October 1, 2016	nded December 31, 2015			
	(In thousands)				
Coal sales	\$ 1,398,709	\$	2,573,260		
Tons sold	67,128		127,632		

Coal sales for the period from January 1 through October 1, 2016 by segment were approximately 52% Powder River Basin, 31% Metallurgical, and 15% Other. Tons sold for the period by segment were approximately 82% Powder River Basin, 10% Metallurgical, and 8% Other. Coal sales for the year ended December 31, 2015 by segment were approximately 56% Powder River Basin, 25% Metallurgical, and 17% Other. Tons sold for the year by segment were approximately 85% Powder River Basin, 7% Metallurgical, and 8% Other. See discussion in "Operational Performance" below for further information about regional results.

Costs, expenses and other. The following table summarizes costs, expenses and other components of operating income for the period from January 1 through October 1, 2016 and the year ended December 31, 2015.

		Prede	cessor							
	_	January 1 through October 1, 2016	Year	Ended December 31, 2015						
		(In thousands)								
Cost of sales (exclusive of items shown separately below)	\$	1,264,464	\$	2,172,753						
Depreciation, depletion and amortization		191,581		379,345						
Accretion on asset retirement obligations		24,321		33,680						
Amortization of sales contracts, net		(728)		(8,811)						
Change in fair value of coal derivatives and coal trading activities, net		2,856		(1,583)						
Asset impairment and mine closure costs		129,267		2,628,303						
Losses from disposed operations resulting from Patriot Coal bankruptcy	49,314	_		116,343						
Selling, general and administrative expenses		59,343		98,783						
Other operating (income) expense, net		(15,257)		19,510						
Total costs, expenses and other	\$	1,655,847	\$	5,438,323						

Cost of sales. Our cost of sales for the period from January 1 through October 1, 2016 consisted primarily of labor related costs (approximately 28%), repairs and supplies (approximately 34%), operating taxes and royalties (approximately 21%), and transportation costs (approximately 10%). Our cost of sales for the year ended December 31, 2015 consisted primarily of labor related costs (approximately 28%), repairs and supplies (approximately 36%), operating taxes and royalties (approximately 23%), and transportation costs (approximately 9%). See discussion in "Operational Performance" below for information about segment cost results.

Depreciation, depletion and amortization. Our depreciation, depletion and amortization costs for the period from January 1 through October 1, 2016 consist of depreciation of plant and equipment (approximately 55%), depletion of reserves (approximately 34%), and amortization of development costs (approximately 11%). Our depreciation, depletion and amortization costs for the year ended December 31, 2015 consist of depreciation of plant and equipment (approximately 50%), depletion of reserves (approximately 38%), and amortization of development costs (approximately 12%).

Accretion on asset retirement obligation. Approximately 70% of the accretion on our asset retirement obligation for the period from January 1 through October 1, 2016, and 66% of the accretion on our asset retirement obligation for the year ended December 31, 2015 was attributable to our large surface operations in the Powder River Basin.

Asset impairment and mine closure costs. During the period from January 1 through October 1, 2016 we received notification of intent to idle operations by a third party to whom we leased certain Appalachian reserves. As a result of the idling and weakness in the thermal coal market, we determined that the value of these reserves was impaired. Also during this period we relinquished our interest in Millennium Bulk Terminal while retaining future throughput rights. As a result of the sale, our remaining equity investment in Millennium was impaired.

During the year ended December 31, 2015 continued market deterioration, particularly for Appalachian products, was an indicator of impairment of certain active and undeveloped properties. Impairment costs in the year ended December 31, 2015 include a significant portion of our assets at three operating complexes, and a significant portion of our undeveloped coal reserves value.

Selling, general and administrative expenses. Total selling, general and administrative expenses for the period from January 1 through October 1, 2016 consist primarily of compensation costs of \$38.5 million, and professional services and usage and maintenance agreements of \$12.0 million. For the year ended December 31, 2015 total selling, general and administrative expenses consist primarily of compensation costs of \$56.5 million, and professional services and usage and maintenance agreements of \$25.8 million.

Losses from disposed operations resulting from the Patriot Coal bankruptcy. In the year ended December 31, 2015 we recorded liabilities related to reclamation and employee obligations that we inherited as a result of the Patriot Coal bankruptcy. See further information regarding the losses related to the Patriot Coal bankruptcy in Note 7, "Losses from disposed operations resulting from Patriot Coal bankruptcy," to the Consolidated Financial Statements.

Other operating (income) expense, net. Other operating (income) expense, net for the period from January 1 through October 1, 2016 consists primarily of miscellaneous revenues including royalties and net gains on asset sales of \$18.1 million and net income from equity investments of \$5.3 million, partially offset by miscellaneous expenses primarily related to our land company of \$8.1 million. Other operating (income) expense, net for the year ended December 31, 2015 consists primarily of liquidated damages on logistics contracts of \$52.9 million and miscellaneous expenses primarily related to our land company of \$20.7 million partially offset by a \$24 million gain from a contract settlement, miscellaneous revenues including royalties and net gains on asset sales of \$22.2 million and net income from equity investments of \$7.9 million.

*Non-operating expense*. The following table summarizes non-operating expense for the period from January 1 through October 1, 2016 and the year ended December 31, 2015.

	Predecessor								
	uary 1 through ctober 1, 2016	Year Ei	nded December 31, 2015						
	(In tho	usands)							
Net loss resulting from early retirement of debt and debt restructuring	\$ (2,213)	\$	(27,910)						
Reorganization income (loss), net	1,630,041		_						
Total non-operating (expense) benefit	\$ 1,627,828	\$	(27,910)						

Nonoperating expenses in the period from January 1 through October 1, 2016 related to our various debt restructuring activities and Chapter 11 reorganization. Nonoperating expenses in the year ended December 31, 2015 related to our various debt restructuring activities. For further information on our successful reorganization, please see Note 3 to the Consolidated Financial Statements, "Emergence from Bankruptcy and Fresh Start Accounting."

Benefit from income taxes. The following table summarizes our benefit from income taxes for the period from January 1 through October 1, 2016 and the year ended December 31, 2015.

	 Prede	ecessor	
	 January 1 through October 1, 2016	Year En	ded December 31, 2015
	(In the	usands)	_
Benefit from income taxes	\$ (4,626)	(373,380)	

The income tax benefit in the year ended December 31, 2015 was largely due to the \$2.6 billion in asset impairment losses recorded in 2015, partially offset by the increase of a valuation allowance relating to both federal and state net operating loss carryforwards. See further discussion in Note 15 to the Consolidated Financial Statements, "Taxes,".

## **Operational Performance - Predecessor**

Our mining operations are evaluated based on Adjusted EBITDAR, per-ton cash operating costs (defined as including all mining costs except depreciation, depletion, amortization, accretion on asset retirements obligations, and pass-through transportation expenses), and on other non-financial measures, such as safety and environmental performance. Adjusted EBITDAR is defined as net income attributable to the Company before the effect of net interest expense, income taxes, depreciation, depletion and amortization, the amortization of sales contracts, the accretion on asset retirement obligations, and reorganization items, net. Adjusted EBITDAR may also be adjusted for items that may not reflect the trend of future results by excluding transactions that are not indicative of our core operating performance. Adjusted EBITDAR is not a measure of financial performance in accordance with generally accepted accounting principles, and items excluded from Adjusted EBITDAR are significant in understanding and assessing our financial condition. Therefore, Adjusted EBITDAR should not be considered in isolation, nor as an alternative to net income, income from operations, cash flows from operations or as a measure of our profitability, liquidity or performance under generally accepted accounting principles. Furthermore, analogous measures are used by industry analysts to evaluate the Company's operating performance. Investors should be aware that our presentation of Adjusted EBITDAR may not be comparable to similarly titled measures used by other companies.

The following table shows operating results of continuing coal operations for the Predecessor periods January 1 through October 1, 2016 and the year ended December 31, 2015.

	_	Predecessor							
		January 1 through October 1, 2016	Year	Ended December 31, 2015					
Powder River Basin									
Tons sold (in thousands)		54,911		108,481					
Coal sales per ton sold	\$	13.01	\$	13.15					
Cash cost per ton sold	\$	10.95	\$	10.54					
Cash margin per ton sold	\$	2.06	\$	2.61					
Adjusted EBITDAR (in thousands)	\$	113,185	\$	281,039					
Metallurgical									
Tons sold (in thousands)		6,692		8,352					
Coal sales per ton sold	\$	53.15	\$	66.62					
Cash cost per ton sold	\$	51.40	\$	58.36					
Cash margin per ton sold	\$	1.75	\$	8.26					
Adjusted EBITDAR (in thousands)	\$	11,851	\$	70,450					
Other Thermal									
Tons sold (in thousands)		5,181		9,764					
Coal sales per ton sold	\$	36.16	\$	37.32					
Cash cost per ton sold	\$	30.28	\$	28.01					
Cash margin per ton sold	\$	5.88	\$	9.31					
Adjusted EBITDAR (in thousands)	\$	31,448	\$	42,734					

This table reflects numbers reported under a basis that differs from U.S. GAAP. See the "Reconciliation of Non-GAAP measures" below for explanation and reconciliation of these amounts to the nearest GAAP figures. Other companies may calculate these per ton amounts differently, and our calculation may not be comparable to other similarly titled measures.

*Powder River Basin* — Adjusted EBITDAR for the period from January 1 through October 1, 2016 was negatively impacted by demand destruction driven by historically low natural gas prices that limited the competitiveness of Powder River Basin coal for electric generation versus the competing fuel. The low natural gas prices were driven by mild winter weather and record natural gas production levels.

Adjusted EBITDAR for the year ended December 31, 2015 benefited from pricing a significant portion of 2015 tons sold following the harsh 2013-2014 winter season when the market was strong. Cost benefited from lower diesel fuel pricing and cost control efforts. Natural gas pricing fell to historically low levels due to mild winter weather in late 2015, and the competing fuel began to dispatch for electrical generation ahead of Power River Basin coal in some areas. This decrease in coal burn led to increasing generator stockpiles, further depressing demand.

Metallurgical — Adjusted EBITDAR for the period from January 1 through October 1, 2016 was negatively impacted by declines in metallurgical coal prices. Years of global oversupply from anemic economic growth and international overproduction, particularly from Australia, drove pricing down to levels that were unprofitable for most North American producers. Our metallurgical segment sold 5.1 million tons of metallurgical coal and 1.6 million tons of associated thermal coal in the period from January 1 through October 1, 2016. During the period we continued shifting volume to our lower cost Leer operation. Longwall operations accounted for approximately 65% of our shipment volume in the period.

Adjusted EBITDAR for the year ended December 31, 2015 was negatively impacted by declining metallurgical coal prices. Years of global oversupply from anemic economic growth and international overproduction, particularly from Australia, continued pressuring prices downward. During the year we shifted volume to lower cost operations, particularly the Leer operation. Longwall operations accounted for 59% of our shipment volume in 2015.

Other Thermal— Adjusted EBITDAR for the period from January 1 through October 1, 2016 was negatively impacted by demand destruction driven by historically low natural gas prices discussed in the Powder River Basin segment discussion above, and the lack of economic export opportunities. These conditions severely restricted tons sold and coal sales per ton sold at our West Elk and Coal Mac operations.

Adjusted EBITDAR for the year ended December 31, 2015 was negatively impacted by declining tons sold at our West Elk and Coal Mac operations related to low natural gas pricing and liquidated damages costs on logistics contracts.

## Reconciliation of NON-GAAP measures

Non-GAAP Segment coal sales per ton sold

Non-GAAP Segment coal sales per ton sold is calculated as segment coal sales revenues divided by segment tons sold. Segment coal sales revenues are adjusted for transportation costs, and may be adjusted for other items that, due to generally accepted accounting principles, are classified in "other income" on the statement of operations, but relate to price protection on the sale of coal. Segment coal sales per ton sold is not a measure of financial performance in accordance with generally accepted accounting principles. We believe segment coal sales per ton sold provides useful information to investors as it better reflects our revenue for the quality of coal sold and our operating results by including all income from coal sales. The adjustments made to arrive at these measures are significant in understanding and assessing our financial condition. Therefore, segment coal sales revenues should not be considered in isolation, nor as an alternative to coal sales revenues under generally accepted accounting principles.

	Successor											
Year Ended December 31, 2017		Powder River Basin	Metallurgical			Other Thermal	Idle and Other			Consolidated		
(In thousands)												
GAAP Revenues in the consolidated statements of												
operations	\$	1,024,197	\$	887,839	\$	396,504	\$	16,083	\$	2,324,623		
Less: Adjustments to reconcile to Non-GAAP Segment coal sales revenue												
Coal risk management derivative settlements classified in "other income"	1	_		_		200		_		200		
Coal sales revenues from idled or otherwise disposed operations not included in segments		_		_		_		15,061		15,061		
Transportation costs		17,437		149,212		75,491		1,022		243,162		
Non-GAAP Segment coal sales revenues	\$	1,006,760	\$	738,627	\$	320,813	\$	_	\$	2,066,200		
Tons sold		80,604		8,192		9,205						
Coal sales per ton sold	\$	12.49	\$	90.17	\$	34.85						

						Successor			
October 2 through December 31, 2016		Powder River Basin		Metallurgical		Other Thermal	Idle and Other		Consolidated
(In thousands)									·
GAAP Revenues in the consolidated statements of									
operations	\$	275,703	\$	200,377	\$	97,382	\$ 2,226	5 \$	575,688
Less: Adjustments to reconcile to Non-GAAP Segment coal sales revenue									
Coal risk management derivative settlements classified in "other income"	1	_		_		(112)	_	-	(112)
Coal sales revenues from idled or otherwise disposed operations not included in segments		_		_		_	2,181	Ĺ	2,181
Transportation costs		4,826		40,170		12,130	45	5	57,171
Non-GAAP Segment coal sales revenues	\$	270,877	\$	160,207	\$	85,364	\$ -	- \$	516,448
Tons sold		21,824		2,442		2,510			
Coal sales per ton sold	\$	12.41	\$	65.61	\$	34.01			
						Predecessor			
January 1 through October 1, 2016		Powder River Basin		Metallurgical		Other Thermal	Idle and Other		Consolidated
(In thousands)									
GAAP Revenues in the consolidated statements of	φ	726 747	ď	427.000	φ	212.052	e 21.041	ď	1 200 700
operations  Less: Adjustments to reconcile to Non-GAAP Segment coal sales	\$	726,747	<b>Þ</b>	437,069	Ъ	213,052	\$ 21,841	. >	1,398,709
revenue									
Coal risk management derivative settlements classified in "other income"	l	_		_		448	_	-	448
Coal sales revenues from idled or otherwise disposed operations not included in segments		_		_		_	19,368	3	19,368
Transportation costs		12,559		81,390		25,252	2,473	3	121,674
Non-GAAP Segment coal sales revenues	\$	714,188	\$	355,679	\$	187,352	\$	- \$	1,257,219
Tons sold		54,911		6,692		5,181			
Coal sales per ton sold	\$	13.01	\$	53.15	\$	36.16			
						Predecessor			
Year Ended December 31, 2015		Powder River Basin		Metallurgical		Other Thermal	Idle and Other		Consolidated
(In thousands)									
GAAP Revenues in the consolidated statements of	Φ.	1 110 110	Φ.	60= 0.44	Φ.	420.000	Φ 50.050		0.550.000
operations  Less: Adjustments to reconcile to Non-GAAP Segment coal sales revenue	\$	1,448,440	\$	637,941	\$	428,809	\$ 58,070	) \$	2,573,260
Coal risk management derivative settlements classified in "other income"	1	_		_		(3,231)	_	_	(3,231)
Coal sales revenues from idled or otherwise disposed						(5,251)			(5,251)
operations not included in segments		_		_		_	48,126	6	48,126
Transportation costs		22,137		81,554		67,598	9,944	1	181,233
Non-GAAP Segment coal sales revenues	\$	1,426,303	\$	556,387	\$	364,442	\$	- \$	2,347,132
Tons sold		108,481		8,352		9,764			
Coal sales per ton sold	\$	13.15	\$	66.62	\$	37.32			

## Non-GAAP Segment cash cost per ton sold

Non-GAAP Segment cash cost per ton sold is calculated as segment cash cost of coal sales divided by segment tons sold. Segment cash cost of coal sales is adjusted for transportation costs, and may be adjusted for other items that, due to generally accepted accounting principles, are classified in "other income" on the statement of operations, but relate directly to the costs incurred to produce coal. Segment cash cost per ton sold is not a measure of financial performance in accordance with generally accepted accounting principles. We believe segment cash cost per ton sold better reflects our controllable costs and our operating results by including all costs incurred to produce coal. The adjustments made to arrive at these measures are significant in understanding and assessing our financial condition. Therefore, segment cash cost of coal sales should not be considered in isolation, nor as an alternative to cost of sales under generally accepted accounting principles.

			Successor		
Year Ended December 31, 2017	Powder River Basin	Metallurgical	Other Thermal	Idle and Other	Consolidated
(In thousands)					
GAAP Cost of sales in the consolidated statements of operations	\$ 863,836	\$ 646,911	\$ 298,229	\$ 34,118	\$ 1,843,093
Less: Adjustments to reconcile to Non-GAAP Segment cash cost of coal sales					
Diesel fuel risk management derivative settlements classified in "other income"	(2,645)	_	_	_	(2,645)
Transportation costs	17,437	149,212	75,491	1,022	243,162
Cost of coal sales from idled or otherwise disposed operations not included in segments	_	_	_	28,065	28,065
Other (operating overhead, certain actuarial, etc.)	_	_	_	5,031	5,031
Non-GAAP Segment cash cost of coal sales	849,044	497,699	222,738	_	1,569,480
Tons sold	 80,604	8,192	9,205		
Cash Cost Per Ton Sold	\$ 10.53	\$ 60.76	\$ 24.20		
			Successor		
October 2 through December 31, 2016	Powder River Basin	Metallurgical	Other Thermal	Idle and Other	Consolidated
(In thousands)					
GAAP Cost of sales in the consolidated statements of operations	\$ 220,714	\$ 169,532	\$ 66,811	\$ 13,586	\$ 470,644
	\$ 220,714	\$ 169,532	\$ 66,811	\$ 13,586	\$ 470,644
operations  Less: Adjustments to reconcile to Non-GAAP Segment cash cost of	\$ 220,714 5	\$ 169,532	\$ 66,811	\$ 13,586 —	\$ 470,644
operations  Less: Adjustments to reconcile to Non-GAAP Segment cash cost of coal sales  Diesel fuel risk management derivative settlements	\$ ,	\$ 169,532 — 40,171	\$ 66,811 — 12,130	\$ 13,586 ————————————————————————————————————	· ,
operations  Less: Adjustments to reconcile to Non-GAAP Segment cash cost of coal sales  Diesel fuel risk management derivative settlements classified in "other income"	\$ 363	_	_	_	363
operations  Less: Adjustments to reconcile to Non-GAAP Segment cash cost of coal sales  Diesel fuel risk management derivative settlements classified in "other income"  Transportation costs  Cost of coal sales from idled or otherwise disposed	\$ 363	_	_	— 45	363 57,171
operations  Less: Adjustments to reconcile to Non-GAAP Segment cash cost of coal sales  Diesel fuel risk management derivative settlements classified in "other income"  Transportation costs  Cost of coal sales from idled or otherwise disposed operations not included in segments	\$ 363	_	_	— 45 5,853	363 57,171 5,853
operations  Less: Adjustments to reconcile to Non-GAAP Segment cash cost of coal sales  Diesel fuel risk management derivative settlements classified in "other income"  Transportation costs  Cost of coal sales from idled or otherwise disposed operations not included in segments  Fresh start coal inventory fair value adjustment	\$ 363	— 40,171 — — —	12,130 — — —	 45 5,853 7,345 344	363 57,171 5,853 7,345
operations  Less: Adjustments to reconcile to Non-GAAP Segment cash cost of coal sales  Diesel fuel risk management derivative settlements classified in "other income"  Transportation costs  Cost of coal sales from idled or otherwise disposed operations not included in segments  Fresh start coal inventory fair value adjustment  Other (operating overhead, certain actuarial, etc.)	363 4,825 — —	— 40,171 — — —	12,130 — — —	 45 5,853 7,345 344	363 57,171 5,853 7,345 344

						Predecessor								
January 1 through October 1, 2016	]	Powder River Basin	M	etallurgical		Other Thermal		Idle and Other	C	Consolidated				
(In thousands)	-													
GAAP Cost of sales in the consolidated statements of operations	\$	610,734 \$	\$	425,345	\$	S 181,872	\$	46,513	\$	1,264,464				
Less: Adjustments to reconcile to Non-GAAP Segment cash cost of coal sales														
Diesel fuel risk management derivative settlements classified in "other income"		(3,361)		_		(276)		(59)		(3,696)				
Transportation costs		12,560		81,389		25,253		2,472		121,674				
Cost of coal sales from idled or otherwise disposed operations not included in segments		_		_		_		42,513		42,513				
Other (operating overhead, certain actuarial, etc.)		_		_		_		1,587		1,587				
Non-GAAP Segment cash cost of coal sales	\$	601,535 \$	\$	343,956	\$	156,895	\$	_ \$	\$	1,102,386				
Tons sold		54,911		6,692		5,181								
Cash Cost Per Ton Sold	\$	10.95 \$	\$	51.40	\$	30.28								
						Predecessor								
Year Ended December 31, 2015	]	Powder River Basin	M	etallurgical		Other Thermal		Idle and Other	C	Consolidated				
(In thousands)														
GAAP Cost of sales in the consolidated statements of	_	== == .			_		_							
operations	\$	1,157,258 \$	5	568,971	\$	340,738	\$	105,785	5	2,172,753				
Less: Adjustments to reconcile to Non-GAAP Segment cash cost of coal sales $$														
Diesel fuel risk management derivative settlements classified in "other income"		(7,750)		_		(332)		(80)		(8,162)				
Transportation costs		22,137		81,553		67,598		9,945		181,233				
Cost of coal sales from idled or otherwise disposed operations not included in segments		_		_		_		79,290		79,290				
Other (operating overhead, certain actuarial, etc.)		_		_		_		16,630		16,630				
Non-GAAP Segment cash cost of coal sales	\$	1,142,871 \$	\$	487,418	\$	273,472	\$	_ \$	\$	1,903,762				
Tons sold		108,481		8,352		9,764								
	\$	10.54 \$		58.36										

Reconciliation of Segment Adjusted EBITDAR to Net Income

The discussion in "Results of Operations" above includes references to our Adjusted EBITDAR for each of our reportable segments. Adjusted EBITDAR is defined as net income attributable to the Company before the effect of net interest expense, income taxes, depreciation, depletion and amortization, the amortization of sales contracts, the accretion on asset retirement obligations, and reorganization items, net. Adjusted EBITDAR may also be adjusted for items that may not reflect the trend of future results by excluding transactions that are not indicative of our core operating performance. We use Adjusted EBITDAR to measure the operating performance of our segments and allocate resources to our segments. Adjusted EBITDAR is not a measure of financial performance in accordance with generally accepted accounting principles, and items excluded from Adjusted EBITDAR are significant in understanding and assessing our financial condition. Therefore, Adjusted EBITDAR should not be considered in isolation, nor as an alternative to net income, income from operations, cash flows from operations or as a measure of our profitability, liquidity or performance under generally accepted accounting principles. Investors should be aware that our presentation of Adjusted EBITDAR may not be comparable to similarly titled measures used by other companies. The table below shows how we calculate Adjusted EBITDAR.

		Suc	cess	sor	Predecessor						
	_	Year Ended ecember 31, 2017		October 2 through ecember 31, 2016		uary 1 through ctober 1, 2016	De	Year Ended cember 31, 2015			
(In thousands)											
Net income (loss)	\$	238,450	\$	33,449	\$	1,242,081	\$	(2,913,142)			
Income tax benefit (provision)		(35,255)		1,156		(4,626)		(373,380)			
Interest expense, net		24,256		10,754		133,235		393,549			
Depreciation, depletion and amortization		122,464		32,604		191,581		379,345			
Accretion on asset retirement obligations		30,209		7,634		24,321		33,680			
Amortization of sales contracts, net		53,985		796		(728)		(8,811)			
Asset impairment and mine closure costs		_		_		129,267		2,628,303			
Losses from disposed operations resulting from Patriot Coal bankruptcy		_		_		_		116,343			
Gain on sale of Lone Mountain Processing, Inc.		(21,297)		_		_		_			
Net loss resulting from early retirement of debt and debt restructuring		2,547		_		2,213		27,910			
Reorganization items, net		2,398		759		(1,630,041)		_			
Fresh start coal inventory fair value adjustment		_		7,345		_		_			
Adjusted EBITDAR		417,757		94,497		87,303		283,797			
EBITDAR from idled or otherwise disposed operations		9,113		2,795		14,514		23,605			
Selling, general and administrative expenses		86,821		22,836		59,343		98,783			
Other		(9,187)		(2,385)		(4,676)		(11,962)			
Segment Adjusted EBITDAR from coal operations	\$	504,504	\$	117,743	\$	156,484	\$	394,223			

Other includes primarily income from our equity investments, certain actuarial adjustments, and certain changes in the fair value of coal derivatives and coal trading activities.

For the Successor year ended December 31, 2017, other consists primarily of net income from equity investments of \$8.5 million.

For the Successor period from October 2 through December 31, 2016, other consists primarily of net income from equity investments of \$1.7 million.

For the Predecessor period from January 1 through October 1, 2016 Other consists primarily of net income from equity investments of \$5.3 million.

For the Predecessor year ended December 31, 2015 Other consists primarily of net income from equity investments of \$7.9 million.

#### **Liquidity and Capital Resources**

Our primary sources of liquidity are proceeds from coal sales to customers and certain financing arrangements. Excluding significant investing activity, we intend to satisfy our working capital requirements and fund capital expenditures and debt-service obligations with cash generated from operations and cash on hand. Our focus is prudently managing costs, including capital expenditures, maintaining a strong balance sheet, and insuring adequate liquidity.

On April 27, 2017, our Board of Directors authorized a share repurchase program for up to \$300 million of our common stock. On October 26, 2017 our Board of Directors authorized an additional \$200 million for our share repurchase program, bringing the total authorization to \$500 million. During the year ended December 31, 2017, we repurchased 3,977,215 shares of our stock for approximately \$301.5 million. The timing of any future share purchases, and the ultimate number of shares to be purchased, will depend on a number of factors, including business and market conditions, our future financial performance, and other capital priorities. The shares will be acquired in the open market or through private transactions in accordance with Securities and Exchange Commission requirements.

On April 27, 2017, our Board of Directors authorized a quarterly common stock cash dividend of \$0.35 per share. During the year ended December 31, 2017, we paid three quarterly cash dividends of \$0.35 per share, totaling approximately \$24.4 million. On February 13, 2018 we announced an increased in the quarterly dividend to \$0.40 per share. The next dividend is scheduled to be paid on March 15, 2018 to stockholders of record at the close of business on March 5, 2018.

Given the volatile nature of coal markets, we believe it is important to take a prudent approach to managing our balance sheet and liquidity. Our dividend policy and share repurchase program will be implemented in a manner that will result in maintaining cash levels similar to those we have seen over the past year. In the future, we will continue to evaluate our capital allocation initiatives in light of the current state of and our outlook for coal markets; the amount of our planned production that has been committed and priced; the capital needs of the business; and other strategic opportunities.

On March 7, 2017, we entered into a senior secured term loan credit agreement in an aggregate principal amount of \$300 million (the "New Term Loan Debt Facility") with Credit Suisse AG, Cayman Islands Branch, as administrative agent and collateral agent (in such capacities, the "Agent"), and the other financial institutions from time to time party thereto (collectively, the "Lenders"). The New Term Loan Debt Facility was issued at 99.50% of the face amount and will mature on March 7, 2024. Proceeds from The New Term Loan Debt Facility were used to repay all outstanding obligations under our previously existing term loan credit agreement, dated as of October 5, 2016.

On September 25, 2017, we entered into the First Amendment (the "Amendment") to the New Term Loan Debt Facility. The Amendment reduces the interest rate on the term loan facility to, at our option, either (i) the London interbank offered rate ("LIBOR") plus an applicable margin of 3.25%, subject to a 1.00% LIBOR floor, or (ii) a base rate plus an applicable margin of 2.25%.

The term loans provided under the New Term Loan Debt Facility (the "Term Loans") are subject to quarterly principal amortization payments in an amount equal to \$750,000. For further information regarding the New Term Loan Debt Facility see Note 14 to the Consolidated Financial Statements "Debt and Financing Arrangements".

During the second quarter of 2017, we entered into a series of interest rate swaps to fix a portion of the LIBOR interest payments due under the term loan. The interest rate swaps qualify for cash flow hedge accounting treatment and as such, the change in the fair value of the interest rate swaps are recorded on our Consolidated Balance Sheet as an asset or liability with the effective portion of the gains or losses reported as a component of accumulated other comprehensive income and the ineffective portion reported in earnings. As interest payments are made on the term loan, amounts in accumulated other comprehensive income will be reclassified into earnings through interest expense to reflect a net interest on the term loan equal to the effective yield of the fixed rate of the swap plus 3.25% which is the spread on the LIBOR term loan as amended. In the event that an interest rate swap is terminated prior to maturity, gains or losses in accumulated other comprehensive income will remain deferred and reclassified into earnings in the periods which the hedged forecasted transaction affects earnings. For further information regarding the interest rate swaps see Note 14 to the Consolidated Financial Statements "Debt and Financing Arrangements".

On April 27, 2017, we extended and amended our existing trade accounts receivable securitization facility which supports the issuance of letters of credit and requests for cash advances. The amendment to the Extended Securitization Facility decreases the borrowing capacity from \$200 million to \$160 million and extends the maturity date to three years after the Securitization Facility Closing Date. Pursuant to the Extended Securitization Facility, we also agreed to a revised schedule of fees payable to the administrator and the providers of the Extended Securitization Facility. For further information regarding the Extended Securitization Facility see Note 14 to the Consolidated Financial Statements "Debt and Financing Arrangements".

On April 27, 2017, we entered into a senior secured inventory-based revolving credit facility in an aggregate principal amount of \$40 million (the "New Inventory Facility") with Regions Bank ("Regions") as administrative agent and collateral agent (in such capacities, the "Agent"), as lender and swingline lender (in such capacities, the "Lender") and as letter of credit issuer. Availability under the New Inventory Facility is subject to a borrowing base consisting of (i) 85% of the net orderly liquidation value of eligible coal inventory, (ii) the lesser of (x) 85% of the net orderly liquidation value of eligible parts and supplies inventory and (y) 35% of the amount determined pursuant to clause (i), and (iii) 100% of our Eligible Cash (defined in the New Inventory Facility), subject to reduction for reserves imposed by Regions.

The commitments under the New Inventory Facility will terminate on the date that is the earliest to occur of (i) the third anniversary of the Inventory Facility Closing Date, (ii) the date, if any, that is 364 days following the first day that Liquidity (defined in the New Inventory Facility and consistent with the definition in the Extended Securitization Facility (as defined below)) is less than \$250 million for a period of 60 consecutive days and (iii) the date, if any, that is 60 days following the maturity, termination or repayment in full of the Extended Securitization Facility.

Revolving loan borrowings under the New Inventory Facility bear interest at a per annum rate equal to, at our option, either the base rate or the London interbank offered rate plus, in each case, a margin ranging from 2.25% to 2.50% (in the case of LIBOR loans) and 1.25% to 1.50% (in the case of base rate loans) determined using a Liquidity-based grid. Letters of credit under the New Inventory Facility are subject to a fee in an amount equal to the applicable margin for LIBOR loans, plus customary fronting and issuance fees. For further information regarding the New Inventory Facility see Note 14 to the Consolidated Financial Statements "Debt and Financing Arrangements".

On December 31, 2017 we had total liquidity of approximately \$434 million including \$429 in unrestricted cash and equivalents, and short term investments in debt securities, with the remainder provided by availability under our credit facilities, and funds withdrawable from brokerage accounts.

The following is a summary of cash provided by or used in each of the indicated types of activities:

		Succ	essor			r		
	Year Ended Union Proceedings of the State of Sta					January 1 ough October 1, 2016		Year Ended ecember 31, 2015
(In thousands)								
Cash provided by (used in):								
Operating activities	\$	396,473	\$	84,192	\$	(228,218)	\$	(44,367)
Investing activities		(59,802)		17,984		15,134		(180,341)
Financing activities		(368,656)		2,709		(37,210)		(58,742)

#### Cash Flow - Successor

Cash provided by operating activities in the year ended December 31, 2017 resulted from strong international coking coal markets, stable Powder River Basin thermal markets, and improving international thermal coal market conditions. Our operating cost performance provided significant cash margins in these market conditions, particularly in the metallurgical segment as discussed in the Operational Performance section above. In addition, low cash interest expense contributed to the cash provided by operating activities.

Cash provided by operating activities in the Successor period October 2 through December 31, 2016 resulted from improved market conditions for most of our products and solid operating cost performance across all of our segments discussed in the Operational Performance section above. In addition, low cash interest expense and favorable working capital adjustments contributed to the cash provided by operating activities.

Cash used in investing activities in the year ended December 31, 2017 resulted from the net purchase of short term investments of approximately \$69 million and capital expenditures of approximately \$59 million. Capital expenditures in 2017 were at minimal levels. These uses of cash were partially offset by withdrawals of restricted cash as reduced collateral requirements and the utilization of the New Inventory Facility resulted in no cash being necessary to support letters of credit at the end of the year.

Cash provided by investing activities in the Successor period October 2 through December 31, 2016 resulted from the sale of short term investments and withdrawals of restricted cash as collateral requirements under the securitization facility discussed above diminished over the period. These benefits were partially offset by capital expenditures that have been effectively managed to minimal levels.

Cash used in financing activities in the year ended December 31, 2017 resulted from purchases of treasury stock, payment of quarterly dividends, net payments on outstanding debt, and financing costs associated with our New Term Loan Debt Facility, Extended Securitization Facility, and New Inventory Facility discussed above. For further information regarding our debt facilities see Note 14 to the Consolidated Financial Statements "Debt and Financing Arrangements".

Cash provided by financing activities in the Successor period October 2 through December 31, 2016 resulted from insurance premium financing proceeds partially offset by the first principal amortization payment on our prior term loan.

#### Cash Flow - Predecessor

Cash used in operating activities in the Predecessor period January 1 through October 1, 2016 resulted from difficult market conditions for all of our products as discussed in the Operational Performance section above. In addition significant cash interest expense and cash restructuring costs impacted cash used in operating activities.

Cash used in operating activities in the year ended December 31, 2015 resulted from deteriorating market conditions and high cash interest expenses.

Cash provided by investing activities in the Predecessor period January 1 through October 1, 2016 resulted from the net proceeds from sale of short term investments and withdrawals of restricted cash as collateral requirements under the Predecessor securitization facility diminished over the period. These benefits were partially offset by capital expenditures that were effectively managed to minimal levels, but did include the final of five annual \$60 million lease by application bonus bid payments for reserves acquired in the Powder River Basin.

Cash used in investing activities in the year ended December 31, 2015 resulted from deposits of restricted cash as collateral requirements under the Predecessor securitization facility increased over the 2015 period, capital expenditures including the fourth of five annual \$60 million lease by application bonus bid payments for reserves acquired in the Powder River Basin, partially offset by net proceeds from the sale of short term investments.

Cash used in financing activities in the Predecessor period January 1 through October 1, 2016 resulted from financing costs associated with the previous term loan facility and securitization facility, insurance premium financing payments, and expenses related to pre-filing debt restructuring costs.

Cash used in financing activities in the year ended December 31, 2015 resulted from expenses related to pre-filing debt restructuring costs, principal payments on our pre-filing term loan, and payments on other debt.

## **Contractual Obligations**

	Payments Due by Period									
		2018		2019-2020		2021-2022		after 2022		Total
					(Dolla	rs in thousands	)			
Long-term debt, including related interest	\$	32,287	\$	52,224	\$	40,023	\$	299,854	\$	424,388
Operating leases		5,936		6,914		4,010		8,292		25,152
Coal lease rights		3,582		12,879		14,219		34,371		65,051
Coal purchase obligations		11,207		_		_		_		11,207
Unconditional purchase obligations		85,947		_		_		_		85,947
Total contractual obligations	\$	138,959	\$	72,017	\$	58,252	\$	342,517	\$	611,745

The related interest on long-term debt was calculated using rates in effect at December 31, 2017 for the remaining term of outstanding borrowings.

Coal lease rights represent non-cancelable royalty lease agreements, as well as lease bonus payments due.

Unconditional purchase obligations include open purchase orders and other purchase commitments, which have not been recognized as a liability. The commitments in the table above relate to contractual commitments for the purchase of materials and supplies, payments for services and capital expenditures.

The table above excludes our asset retirement obligations. Our consolidated balance sheet reflects a liability of \$328.7 million for asset retirement obligations that arise from SMCRA and similar state statutes, which require that mine property be restored in accordance with specified standards and an approved reclamation plan. Asset retirement obligations are recorded at fair value when incurred and accretion expense is recognized through the expected date of settlement. Determining the fair value of asset retirement obligations involves a number of estimates, as discussed in the section entitled "Critical Accounting Policies" below, including the timing of payments to satisfy the obligations. The timing of payments to satisfy asset retirement obligations is based on numerous factors, including mine closure dates. Please see the notes to our Consolidated Financial Statements for more information about our asset retirement obligations.

The table above also excludes certain other obligations reflected in our consolidated balance sheet, including estimated funding for pension and postretirement benefit plans and worker's compensation obligations. The timing of contributions to our pension plans varies based on a number of factors, including changes in the fair value of plan assets and actuarial assumptions. Please see the section entitled "Critical Accounting Policies" below for more information about these assumptions. We expect to make contributions of \$0.4 million to our pension plans in 2018, which is impacted by the Moving Ahead for Progress in the 21st Century Act (MAP-21) enacted July 6, 2012. MAP-21 does not reduce our obligations under the plan, but redistributes the timing of required payments by providing near term funding relief for sponsors under the Pension Protection Act.

Please see the Notes to our Consolidated Financial Statements for more information about the amounts we have recorded for workers' compensation and pension and postretirement benefit obligations.

#### **Off-Balance Sheet Arrangements**

In the normal course of business, we are a party to certain off-balance sheet arrangements. These arrangements include guarantees, indemnifications, financial instruments with off-balance sheet risk, such as bank letters of credit and performance or surety bonds. Liabilities related to these arrangements are not reflected in our consolidated balance sheets, and we do not expect any material adverse effects on our financial condition, results of operations or cash flows to result from these off-balance sheet arrangements.

We use a combination of surety bonds, letters of credit and cash to secure our financial obligations for reclamation, workers' compensation, coal lease obligations and other obligations as follows as of December 31, 2017:

				,	Workers'			
	R	eclamation	Lease	Co	mpensation			
		bligations	Obligations	0	bligations		Other	Total
				(Dollar	rs in thousands	s)		
Surety bonds	\$	531,735	\$ 31,244	\$	17,334	\$	6,029	\$ 586,342
Letters of credit		7,428	_		94,499		1,354	103,281
Cash on deposit with others		2,596	_		11,132		_	13,728

#### **Critical Accounting Policies**

We prepare our financial statements in accordance with accounting principles that are generally accepted in the United States. The preparation of these financial statements requires management to make estimates and judgments that affect the reported amounts of assets, liabilities, revenues and expenses as well as the disclosure of contingent assets and liabilities. Management bases our estimates and judgments on historical experience and other factors that are believed to be reasonable under the circumstances. Additionally, these estimates and judgments are discussed with our audit committee on a periodic basis. Actual results may differ from the estimates used under different assumptions or conditions. We have provided a description of all significant accounting policies in the notes to our Consolidated Financial Statements. We believe that of these significant accounting policies, the following may involve a higher degree of judgment or complexity:

### Fresh Start Accounting

On the plan Effective Date, the Company applied fresh start accounting which required the Company to allocate our reorganization value to the fair value of assets and liabilities in conformity with the guidance for the acquisition method of accounting for business combinations.

Fresh start accounting provides, among other things, for a determination of the value to be assigned to the equity of the emerging company as of a date selected for financial reporting purposes. In conjunction with the bankruptcy proceedings, a third party financial advisor provided an enterprise value of the Company of approximately \$650 million to \$950 million. The final equity value of \$687.5 million was based upon the approximate high end of the enterprise value established by the third party valuation. The high end of the enterprise assumed a minimum cash balance at emergence of \$250 million.

The enterprise value of the Company was estimated using various valuation methods including: (i) comparable public company analysis, (ii) discounted cash flow analysis ("DCF") and (iii) sum-of-the-parts analysis.

All estimates, assumptions and financial projections, including the fair value adjustments, the financial projections, and the enterprise value and reorganization value projections, are inherently subject to significant uncertainties. Accordingly, there can be no assurance that the estimates, assumptions and financial projections will be realized, and actual results could vary materially.

For the impact of the adoption of fresh start accounting, see Note 3, "Emergence from Bankruptcy and Fresh Start Accounting," of the Notes to the Consolidated Financial Statements.

#### **Derivative Financial Instruments**

We utilize derivative instruments to manage exposures to commodity prices and interest rate risk on long-term debt. Additionally, we may hold certain coal derivative instruments for trading purposes. Derivative financial instruments are recognized in the balance sheet at fair value. Certain coal contracts may meet the definition of a derivative instrument, but because they provide for the physical purchase or sale of coal in quantities expected to be used or sold by us over a reasonable period in the normal course of business, they are not recognized on the balance sheet.

Certain derivative instruments are designated as the hedge instrument in a hedging relationship. In a cash flow hedge, we hedge the risk of changes in future cash flows related to the underlying item being hedged. Changes in the fair value of the derivative instrument used as a hedge instrument in a cash flow hedge are recorded in other comprehensive income. Amounts in other comprehensive income are reclassified to earnings when the hedged transaction affects earnings and are classified in a manner consistent with the transaction being hedged.

We formally document all relationships between hedging instruments and hedged items, as well as our risk management objectives for undertaking various hedge transactions. We evaluate the effectiveness of our hedging relationships both at the hedge inception and on an ongoing basis.

## Impairment of Long-lived Assets

We review our long-lived assets for impairment whenever events or changes in circumstances indicate that the carrying amount of an asset may not be recoverable. These events and circumstances include, but are not limited to, a current expectation that a long-lived asset will be disposed of significantly before the end of its previously estimated useful life, a significant adverse change in the extent or manner in which we use a long-lived asset or a change in its physical condition.

When such events or changes in circumstances occur, a recoverability test is performed comparing projected undiscounted cash flows from the use and eventual disposition of an asset or asset group to its carrying amount. If the projected undiscounted cash flows are less than the carrying amount, an impairment is recorded for the excess of the carrying amount over the estimate fair value, which is generally determined using discounted future cash flows. If we recognize an impairment loss, the adjusted carrying amount of the asset becomes the new cost basis. For a depreciable long-lived asset, the new cost basis will be depreciated (amortized) over the remaining estimated useful life of the asset.

We make various assumptions, including assumptions regarding future cash flows in our assessments of long-lived assets for impairment. The assumptions about future cash flows and growth rates are based on the current and long-term business plans related to the long-lived assets. Discount rate assumptions are based on an assessment of the risk inherent in the future cash flows of the long-lived assets. These assumptions require significant judgments on our part, and the conclusions that we reach could vary significantly based upon these judgments.

For additional information on impairment charges related to this filing, see Note 6, "Impairment Charges and Mine Closure Costs" to the Consolidated Financial Statements.

#### **Asset Retirement Obligations**

Our asset retirement obligations arise from SMCRA and similar state statutes, which require that mine property be restored in accordance with specified standards and an approved reclamation plan. Significant reclamation activities include reclaiming refuse and slurry ponds, reclaiming the pit and support acreage at surface mines, and sealing portals at deep mines. Our asset retirement obligations are initially recorded at fair value, or the amount at which the obligations could be settled in a current transaction between willing parties. This involves determining the present value of estimated future cash flows on a mine-by-mine basis based upon current permit requirements and various estimates and assumptions, including estimates of disturbed acreage, reclamation costs and assumptions regarding equipment productivity. We estimate disturbed acreage based on approved mining plans and related engineering data. Since we plan to use internal resources to perform the majority of our reclamation activities, our estimate of reclamation costs involves estimating third-party profit margins, which we base on our historical experience with contractors that perform certain types of reclamation activities. We base productivity assumptions on historical experience with the equipment that we expect to utilize in the reclamation activities. In order to determine fair value, we discount our estimates of cash flows to their present value. We base our discount rate on the rates of treasury bonds with maturities similar to expected mine lives, adjusted for our credit standing.

Accretion expense is recognized on the obligation through the expected settlement date. On at least an annual basis, we review our entire reclamation liability and make necessary adjustments for permit changes as granted by state authorities, changes in the timing and extent of reclamation activities, and revisions to cost estimates and productivity assumptions, to reflect current experience. Any difference between the recorded amount of the liability and the actual cost of reclamation will be recognized as a gain or loss when the obligation is settled. We expect our actual cost to reclaim our properties will be less than the expected cash flows used to determine the asset retirement obligation. At December 31, 2017, our balance sheet reflected asset retirement obligation liabilities of \$328.7 million, including amounts classified as a current liability. As of December 31, 2017, we estimate the aggregate undiscounted cost of final mine closures to be approximately \$780.4 million.

See the rollforward of the asset retirement obligation liability in Note 16 to the Consolidated Financial Statements, "Asset Retirement Obligations".

# **Employee Benefit Plans**

We have non-contributory defined benefit pension plans covering certain of our salaried and hourly employees. Benefits are generally based on the employee's years of service and compensation. The actuarially-determined funded status of the defined benefit plans is reflected in the balance sheet.

The calculation of our net periodic benefit costs (pension expense) and benefit obligation (pension liability) associated with our defined benefit pension plans requires the use of a number of assumptions. These assumptions are summarized in Note 21, "Employee Benefit Plans", to the Consolidated Financial Statements. Changes in these assumptions can result in different pension expense and liability amounts, and actual experience can differ from the assumptions.

- The expected long-term rate of return on plan assets is an assumption reflecting the average rate of earnings expected on the funds invested or to be invested to provide for the benefits included in the projected benefit obligation. We establish the expected long-term rate of return at the beginning of each fiscal year based upon historical returns and projected returns on the underlying mix of invested assets. The pension plan's investment targets are 39% equity and 61% fixed income securities. Investments are rebalanced on a periodic basis to approximate these targeted guidelines. The long-term rate of return assumptions are less than the plan's actual life-to-date returns. The impact of lowering the expected long-term rate of return on plan assets 0.5% for 2017 would have been an increase in expense of approximately \$1.3 million.
- The discount rate represents our estimate of the interest rate at which pension benefits could be effectively settled. Assumed discount rates are used in the measurement of the projected, accumulated and vested benefit obligations and the service and interest cost components of the net periodic pension cost. The determination of the discount rate was updated from our actuary's proprietary Yield Curve model, under which the expected benefit payments of the plan are matched against a series of spot rates from a market basket of high quality fixed income securities. The impact of lowering the discount rate 0.5% for 2017 would have been an decrease in expense of approximately \$0.9 million.

The differences generated from changes in assumed discount rates and returns on plan assets are amortized into earnings using the corridor method, whereby the unrecognized (gains)/losses in excess of 10% of the greater of the beginning of the year projected benefit obligation or market-related value of assets are amortized over the average remaining life expectancy of the plan participants.

We also currently provide certain postretirement medical and life insurance coverage for eligible employees. Generally, covered employees who terminate employment after meeting eligibility requirements are eligible for postretirement coverage for themselves and their dependents. The salaried employee postretirement benefit plans are contributory, with retiree contributions adjusted periodically, and contain other cost-sharing features such as deductibles and coinsurance.

Actuarial assumptions are required to determine the amounts reported as obligations and costs related to the postretirement benefit plan. The discount rate assumption reflects the rates available on high-quality fixed-income debt instruments at year-end and is calculated in the same manner as discussed above for the pension plan. A change of 0.5% in these assumptions would not have had a significant impact on the benefit costs in 2017.

#### **Income Taxes**

We provide for deferred income taxes for temporary differences arising from differences between the financial statement and tax basis of assets and liabilities existing at each balance sheet date using enacted tax rates expected to be in effect when the related taxes are expected to be paid or recovered. We initially recognize the effects of a tax position when it is more than 50 percent likely, based on the technical merits, that the position will be sustained upon examination, including resolution of the related appeals or litigation processes, if any. Our determination of whether or not a tax position has met the recognition threshold considers the facts, circumstances, and information available at the reporting date.

We reassess our ability to realize our deferred tax assets annually in the fourth quarter, during our annual budget process, or when circumstances indicate that the ability to realize deferred tax assets has changed. The assessment takes into account expectations of future taxable income or loss, available tax planning strategies and the reversal of temporary differences. The development of these expectations involves the use of estimates such as production levels, operating profitability, timing of development activities and the cost and timing of reclamation work. A valuation allowance may be recorded to reflect the amount of future tax benefits that management believes are not likely to be realized. If actual outcomes differ from our expectations, we may record additional valuation allowance through income tax expense in the period such determination is made.

A valuation allowance is difficult to avoid when the company is in a cumulative loss position. A cumulative loss position is defined as a cumulative pretax loss for the current and the two preceding years. As our recent cumulative losses constitute significant negative evidence with regards to future taxable income, we have relied solely on the expected reversal of taxable temporary differences to support the future realization of our deferred tax assets. We perform a detailed scheduling process of our net taxable temporary differences.

Valuation allowances were established in prior years for federal and state net operating losses and tax credits that were not offset by the reversal of other net taxable temporary differences before the expiration of the attribute.

At December 31, 2015, additional losses were realized relating primarily to financial conditions and asset impairment charges. As a result, the expected reversal of taxable temporary differences were not sufficient to support the future realization of the deferred tax assets and an additional \$865.1 million valuation allowance was recorded. Net deferred tax assets of \$1,135 million were completely offset by a valuation allowance.

At December 31, 2016, additional tax losses were realized primarily as a result of the non-recognition of CODI under section 108 of the IRC by the Predecessor entity. As a result, the expected reversal of taxable temporary differences were not sufficient to support the future realization of the deferred tax assets and an additional \$1,185 million valuation allowance was recorded to the provision. Offsetting this increase was a net reduction in the valuation allowance of \$1,289 million which did not impact the provision. This reduction was primarily the result of a decrease in NOLs and AMT credits due to the IRC section 108 offset rules. Net deferred tax assets of \$1,022 million are completely offset by a valuation allowance.

On December 22, 2017 the Tax Cut and Jobs Act of 2017 ("the Act") was signed into law making significant changes to the Internal Revenue Code. Changes include, but are not limited to, a corporate tax rate decrease from 35% to 21% effective for tax years beginning after December 31, 2017, the elimination of the corporate alternative minimum tax regime effective for tax years beginning after December 31, 2017, implementation of a process whereby corporations with unused alternative minimum tax credits will be refunded during 2018-2022, the transition of U.S. international taxation from a worldwide tax system to a territorial system, a one-time transition tax on the mandatory deemed repatriation of cumulative foreign earnings as of December 31, 2017, further limitation on the deductibility of certain executive compensation, allowance for immediate capital expensing of certain qualified property, and limitations on the amount of interest expense deductible beginning in 2018.

The Company has not completed its analysis for the income tax effects of the Act but has provided its best estimate of the impact of the Act in its year-end income tax provision in accordance with the guidance and interpretations available as of the date of this filing for the items noted below. The Company anticipates finalizing the analysis for the estimate by December 31, 2018, within the one year measurement period under SAB 118, for the following items:

- Remeasurement of deferred taxes: deferred tax assets and liabilities attributable to the U.S. were remeasured from 35% to the reduced tax rate of 21%. The provisional amount related to the remeasurement of certain deferred tax assets and liabilities based on the rates at which they are expected to reverse in the future was \$330.9 million of income tax expense, with an offsetting valuation allowance adjustment. Finalization of the remeasurement of deferred taxes will occur upon finalization of 2017 taxable income and attribute carryback claims.
- One-time transition tax on the mandatory deemed repatriation of cumulative foreign earnings: The provisional amount of income tax expense related to the mandatory deemed repatriation of foreign earnings was \$1.5 million based on cumulative foreign earnings of \$4.2 million. The deemed repatriation tax is completely offset with net operating loss carryforwards, with an offsetting valuation allowance adjustment. Finalization of 2017 earnings and profits calculations and receipt of further guidance in the form of Notices or Regulations may change the provisional calculation.
- Elimination of the corporate AMT regime: Existing AMT credits as of December 31, 2017 will be refunded over the next four years. The refund may be subject to a sequestration reduction rate of approximately 6.6%. The Company has provisionally determined that it will receive a refund of existing AMT credits of approximately \$22.4 million after an estimated sequestration reduction of \$1.5 million. The valuation allowance previously recorded against these credits has been released and a tax benefit of \$22.4 million was recorded. The Company's accounting policy regarding the balance sheet presentation of the AMT credits is to record the balance as a deferred tax asset until a return is filed claiming a refund of a portion of the credit, at which time the amount will be presented as a tax receivable. Finalization of the AMT credit balance will occur upon finalization of 2017 taxable income and attribute carryback claims as well as the receipt of further guidance in the form of Notices or Regulations.
- Elimination of executive compensation exemptions: The Act made changes to the \$1 million limit on deductible compensation paid to certain "covered" employees. The Act eliminated exemptions for qualified performance based compensation and compensation paid after termination and expanded the number of employees to which the limit applies. The Company recorded a provisional amount of \$0.2 million of tax expense, with an offsetting valuation allowance adjustment. The Act contains transitional rules, the implementation of which is uncertain at this time. The Company is still analyzing related aspects of the Act including the impact of the transitional rules. The provisional amount detailed above may change when further guidance is released that addresses these rules.

Other provisions in the Act that may impact the company in future years include limitations on interest expense deductions and the global intangible low-taxed income "GILTI" rules covering foreign income earned in low-tax countries. There was no impact recorded for these changes in the 2017 provision. Additional work is necessary to do a more detailed review of the Act, but is anticipated to be completed by December 31, 2018.

At December 31, 2017 additional tax losses were realized primarily as a result of the reversal of deductible temporary differences and percentage depletion. A \$35.7 million benefit was recorded from the release of valuation allowance offsetting alternative minimum tax credits that have become refundable by the Act, as well as carryback claims filed in the fourth quarter related to specific liability losses that resulted in claims for refund of previously paid alternative minimum taxes. At December 31, 2017 a \$610.5 million valuation allowance fully offsets all net deferred tax assets, other than alternative minimum tax credits.

# ITEM 7A. QUANTITATIVE AND QUALITATIVE DISCLOSURES ABOUT MARKET RISK.

We manage our commodity price risk for our non-trading, thermal coal sales through the use of long-term coal supply agreements, and to a limited extent, through the use of derivative instruments. Sales commitments in the metallurgical coal market are typically not long-term in nature, and we are therefore subject to fluctuations in market pricing.

Our commitments for 2018 are as follows:

	2018					
	Tons		\$ per ton			
<u>Metallurgical</u>	(in millions)					
Committed, Priced Coking	1.7	\$	103.96			
Committed, Unpriced Coking	2.6					
Committed, Priced Thermal	0.5	\$	30.43			
Committed, Unpriced Thermal	_					
Powder River Basin						
Committed, Priced	62.1	\$	11.95			
Committed, Unpriced	2.3					
Other Thermal						
Committed, Priced	7.7	\$	36.88			
Committed, Unpriced	_					

We are also exposed to commodity price risk in our coal trading activities, which represents the potential future loss that could be caused by an adverse change in the market value of coal. Our coal trading portfolio included forward, swap and put and call option contracts at December 31, 2017. The estimated future realization of the value of the trading portfolio is \$1.2 million of losses in 2018.

We monitor and manage market price risk for our trading activities with a variety of tools, including Value at Risk (VaR), position limits, management alerts for mark to market monitoring and loss limits, scenario analysis, sensitivity analysis and review of daily changes in market dynamics. Management believes that presenting high, low, end of year and average VaR is the best available method to give investors insight into the level of commodity risk of our trading positions. Illiquid positions, such as long-dated trades that are not quoted by brokers or exchanges, are not included in VaR.

VaR is a statistical one-tail confidence interval and down side risk estimate that relies on recent history to estimate how the value of the portfolio of positions will change if markets behave in the same way as they have in the recent past. While presenting VaR will provide a similar framework for discussing risk across companies, VaR estimates from two independent sources are rarely calculated in the same way. Without a thorough understanding of how each VaR model was calculated, it would be difficult to compare two different VaR calculations from different sources. The level of confidence is 95%. The time across which these possible value changes are being estimated is through the end of the next business day. A closed-form delta-neutral method used throughout the finance and energy sectors is employed to calculate this VaR. VaR is back tested to verify usefulness.

On average, portfolio value should not fall more than VaR on 95 out of 100 business days. Conversely, portfolio value declines of more than VaR should be expected, on average, 5 out of 100 business days. When more value than VaR is lost due to market price changes, VaR is not representative of how much value beyond VaR will be lost.

During the year ended December 31, 2017, VaR for our coal trading positions that are recorded at fair value through earnings ranged from \$0 to \$1.0 million. The linear mean of each daily VaR was \$0.2 million. The final VaR at December 31, 2017 was under \$0.1 million.

We are exposed to fluctuations in the fair value of coal derivatives that we enter into to manage the price risk related to future coal sales, but for which we do not elect hedge accounting. Any gains or losses on these derivative instruments would be offset in the pricing of the physical coal sale. During the year ended December 31, 2017 VaR for our risk management positions that are recorded at fair value through earnings ranged from \$0 to \$1.1 million. The linear mean of each daily VaR was \$0.3 million. The final VaR at December 31, 2017 was \$0.8 million.

We are also exposed to the risk of fluctuations in cash flows related to our purchase of diesel fuel. We expect to use approximately 42 to 46 million gallons of diesel fuel for use in our operations during 2018. We may enter into forward physical purchase contracts, as well as purchased heating oil options, to reduce volatility in the price of diesel fuel for our operations. At December 31, 2017, we had purchased heating oil call options for approximately 26 million gallons for the purpose of protecting against substantial increases in price relating to 2018 diesel purchases. These positions reduce our risk of cash flow fluctuations related to these fuel purchases but the positions are not accounted for as hedges. A \$0.25 per gallon decrease in the price of heating oil would not result in an increase in our expense related to the heating oil derivatives. We also at times have purchased heating oil call options to manage the price risk associated with fuel surcharges on barge and rail shipments, which cover increases in diesel fuel prices. At December 31, 2017, we had no positions outstanding for this purpose.

We are exposed to market risk associated with interest rates due to our existing level of indebtedness. At December 31, 2017, of our \$334.3 million principal amount of debt outstanding, approximately \$297.8 million of outstanding borrowings have interest rates that fluctuate based on changes in the market rates. An increase in the interest rates related to these borrowings of 25 basis points would not result in an annualized increase in interest expense based on interest rates in effect at December 31, 2017, because we have fixed the LIBOR portion of the interest rate on our term loan using interest rate swaps. See Note 14, "Debt and Financing Arrangements" to the Consolidated Financial Statements for additional information on the interest rate swaps.

#### ITEM 8. FINANCIAL STATEMENTS AND SUPPLEMENTARY DATA.

The Consolidated Financial Statements and consolidated financial statement schedule of Arch Coal, Inc. and subsidiaries are included in this Annual Report on Form 10-K beginning on page F-1.

# ITEM 9. CHANGES IN AND DISAGREEMENTS WITH ACCOUNTANTS ON ACCOUNTING AND FINANCIAL DISCLOSURE.

None

#### ITEM 9A. CONTROLS AND PROCEDURES.

We performed an evaluation under the supervision and with the participation of our management, including our chief executive officer and chief financial officer, of the effectiveness of the design and operation of our disclosure controls and procedures as of December 31, 2017. Based on that evaluation, our management, including our chief executive officer and chief financial officer, concluded that the disclosure controls and procedures were effective as of such date. There were no changes in our internal control over financial reporting during the fiscal quarter to which this report relates that have materially affected, or are reasonably likely to materially affect, our internal control over financial reporting.

We incorporate by reference the opinion of independent registered public accounting firm and management's report on internal control over financial reporting included within the Financial Statement section of this Annual Report on Form 10-K.

# ITEM 9B. OTHER INFORMATION.

None.

#### PART III

#### ITEM 10. DIRECTORS, EXECUTIVE OFFICERS AND CORPORATE GOVERNANCE.

Except for the disclosures contained in Part I of this report under the caption "Executive Officers of the Registrant", the information required under this item is incorporated herein by reference to "Director Qualifications, Diversity and Biographies," "Section 16(a) Beneficial Ownership Reporting Compliance," "Corporate Governance Guidelines and Code of Business Conduct," "Nomination Process for Election of Directors" and "Board Meetings and Committees" in our Proxy Statement for the 2018 Annual Meeting of Stockholders, which is expected to be filed with the SEC within 120 days after the close of our fiscal year.

#### ITEM 11. EXECUTIVE COMPENSATION.

The information required under this item is incorporated herein by reference to "Executive Compensation," "Director Compensation," "Compensation Committee Interlocks and Inside Participation" and "Personnel and Compensation Committee Report" in our Proxy Statement for the 2018 Annual Meeting of Stockholders, which is expected to be filed with the SEC within 120 days after the close of our fiscal year.

# ITEM 12. SECURITY OWNERSHIP OF CERTAIN BENEFICIAL OWNERS AND MANAGEMENT AND RELATED STOCKHOLDER MATTERS.

The information required under this item is incorporated herein by reference to "Equity Compensation Plan Information," "Security Ownership of Directors and Executive Officers" and "Security Ownership of Certain Beneficial Owners" in our Proxy Statement for the 2018 Annual Meeting of Stockholders, which is expected to be filed with the SEC within 120 days after the close of our fiscal year.

#### ITEM 13. CERTAIN RELATIONSHIPS AND RELATED TRANSACTIONS, AND DIRECTOR INDEPENDENCE.

The information required under this item is incorporated herein by reference to "Director Independence" in our Proxy Statement for the 2018 Annual Meeting of Stockholders, which is expected to be filed with the SEC within 120 days after the close of our fiscal year.

#### ITEM 14. PRINCIPAL ACCOUNTING FEES AND SERVICES.

The information required under this item is incorporated herein by reference to "Fees Paid to Auditors" in our Proxy Statement for the 2018 Annual Meeting of Stockholders, which is expected to be filed with the SEC within 120 days after the close of our fiscal year.

# **PART IV**

# ITEM 15. EXHIBITS AND FINANCIAL STATEMENT SCHEDULES.

# **Financial Statements**

Reference is made to the index set forth on page F-1 of this report.

# **Financial Statement Schedules**

The following financial statement schedule of Arch Coal, Inc. is at the page indicated:

Schedule	Page
Valuation and Qualifying Accounts	F- 63

All other financial statement schedules listed under SEC rules but not included in this report are omitted because they are not applicable or the required information is provided in the notes to our consolidated financial statements.

# **Exhibits**

Reference is made to the Exhibit Index on the following page.

# ITEM 16. FORM 10-K SUMMARY.

None.

#### Exhibits to be included in 10-K

#### Description

- 2.1 <u>Debtors' Fourth Amended Joint Plan of Reorganization Under Chapter 11 of the Bankruptcy Code (incorporated by reference to Exhibit 2.1 of Arch Coal's Current Report on Form 8-K filed on September 15, 2016).</u>
- 2.2 Order Confirming Debtors' Fourth Amended Joint Plan of Reorganization Under Chapter 11 of the Bankruptcy Code on September 13, 2016 (incorporated by reference to Exhibit 2.2 of Arch Coal's Current Report on Form 8-K filed on September 15, 2016).
- 3.1 Amended and Restated Certificate of Incorporation of Arch Coal, Inc. 10.19 (incorporated by reference to Exhibit 3.1 of Arch Coal's registration statement on Form 8-A filed on October 4, 2016).
- 3.2 <u>Bylaws of Arch Coal, Inc. (incorporated by reference to Exhibit 3.2 of Arch Coal's registration statement on Form 8-A filed on October 4, 2016).</u>
- 4.1 <u>Form of specimen Class A Common Stock certificate (incorporated by reference to Exhibit 4.1 of Arch Coal's Current Report on Form 8-K filed on October 11, 2016).</u>
- 4.2 Form of specimen Class B Common Stock certificate (incorporated by reference to Exhibit 4.2 of Arch Coal's Current Report on Form 8-K filed on October 11, 2016).
- 4.3 Form of specimen Series A Warrant certificate (incorporated by reference to Exhibit A of Exhibit 10.5 of Arch Coal's Current Report on Form 8-K filed on October 11, 2016).
- 10.1 Credit Agreement, dated as of March 7, 2017, among Arch Coal, Inc. as borrower, the lenders from time to time party thereto and Credit Suisse AG, Cayman Islands Branch, in its capacities as administrative agent and as collateral agent (incorporated by reference to Exhibit 10.1 of Arch Coal's Current Report on Form 8-K filed on March 8, 2017).
- 10.2 First Amendment to Credit Agreement, dated as of September 25, 2017, among Arch Coal, Inc. as borrower, the lenders from time to time party thereto and Credit Suisse AG, Cayman Islands Branch, in its capacities as administrative agent and as collateral agent (incorporated by reference to Exhibit 10.1 of Arch Coal's Current Report on Form 8-K filed on September 25, 2017).
- 10.3 <u>Credit Agreement, dated as of April 27, 2017, among Arch Coal, Inc. and certain of its subsidiaries, as borrowers, the lenders from time to time party thereto Regions Bank, in its capacities as administrative agent and as collateral agent (incorporated by reference to Exhibit 10.1 of Arch Coal's Current Report on Form 8-K filed on May 2, 2017).</u>
- 10.4 Third Amended and Restated Receivables Purchase Agreement among Arch Receivable Company, LLC, as seller, Arch Coal Sales
  Company, Inc., as initial servicer, PNC Bank, National Association as administrator and issuer of letters of credit thereunder and the other
  parties party thereto, as securitization purchasers (incorporated by reference to Exhibit 10.2 of Arch Coal's Current Report on Form 8-K filed
  on October 11, 2016).
- 10.5 First Amendment to Third Amended and Restated Receivables Purchase Agreement, dated as of April 27, 2017, among Arch Receivable
  Company, LLC, as seller, Arch Coal Sales Company, Inc., as servicer, PNC Bank, National Association as administrator and issuer of letters
  of credit thereunder and the other parties party thereto, as securitization purchasers (incorporated by reference to Exhibit 10.2 of Arch Coal's
  Current Report on Form 8-K filed on May 2, 2017).
- 10.6 Second Amended and Restated Purchase and Sale Agreement among Arch Coal, Inc. and certain subsidiaries of Arch Coal, Inc., as originators (incorporated by reference to Exhibit 10.3 of Arch Coal's Current Report on Form 8-K filed on October 11, 2016).
- 10.7 First Amendment to the Second Amended and Restated Purchase and Sale Agreement, dated as of December 21, 2016, among Arch Coal, Inc. and certain subsidiaries of Arch Coal, Inc., as originators (incorporated by reference to Exhibit 10.7 of Arch Coal's Current Report on Form 8-K filed on October 31, 2017).
- 10.8 Second Amendment to the Second Amended and Restated Purchase and Sale Agreement, dated as of April 27, 2017, among the Arch Coal, Inc. and certain subsidiaries of the Arch Coal, Inc., as originators (incorporated by reference to Exhibit 10.3 of Arch Coal's Current Report on Form 8-K filed on May 2, 2017).
- 10.9 Second Amended and Restated Sale and Contribution Agreement between Arch Coal, Inc., as the transferor, and Arch Receivable Company, LLC (incorporated by reference to Exhibit 10.4 of Arch Coal's Current Report on Form 8-K filed on October 11, 2016).
- 10.10 First Amendment to the Second Amended and Restated Sale and Contribution Agreement, dated as of April 27, 2017, between Arch Coal, Inc., as the transferor, and Arch Receivable Company, LLC (incorporated by reference to Exhibit 10.4 of Arch Coal's Current Report on Form 8-K filed on May 2, 2017).
- 10.11 Warrant Agreement, dated as of October 5, 2016, between Arch Coal, Inc. and American Stock Transfer & Trust Company, LLC, as Warrant Agent (incorporated by reference to Exhibit 10.5 of Arch Coal's Current Report on Form 8-K filed on October 11, 2016).

- 10.12 <u>Indemnification Agreement between Arch Coal and the directors and officers of Arch Coal and its subsidiaries (form) (incorporated by reference to Exhibit 10.6 of Arch Coal's Current Report on Form 8-K filed on October 11, 2016).</u>
- 10.13 <u>Registration Rights Agreement between Arch Coal and Monarch Alternative Capital LP and certain other affiliated funds (incorporated by reference to Exhibit 10.1 of Arch Coal's Current Report on Form 8-K filed on November 21, 2016)</u>
- 10.14 Coal Lease Agreement dated as of March 31, 1992, among Allegheny Land Company, as lessee, and UAC and Phoenix Coal Corporation, as lessors, and related guarantee (incorporated herein by reference to the Current Report on Form 8-K filed by Ashland Coal, Inc. on April 6, 1992).
- 10.15 Federal Coal Lease dated as of January 24, 1996 between the U.S. Department of the Interior and the Thunder Basin Coal Company (incorporated herein by reference to Exhibit 10.20 to Arch Coal's Annual Report on Form 10-K for the year ended December 31, 1998).
- 10.16 Federal Coal Lease Readjustment dated as of November 1, 1967 between the U.S. Department of the Interior and the Thunder Basin Coal Company (incorporated herein by reference to Exhibit 10.21 to Arch Coal's Annual Report on Form 10-K for the year ended December 31, 1998).
- 10.17 Federal Coal Lease effective as of May 1, 1995 between the U.S. Department of the Interior and Mountain Coal Company (incorporated herein by reference to Exhibit 10.22 to Arch Coal's Annual Report on Form 10-K for the year ended December 31, 1998).
- 10.18 Federal Coal Lease dated as of January 1, 1999 between the Department of the Interior and Ark Land Company (incorporated herein by reference to Exhibit 10.23 to Arch Coal's Annual Report on Form 10-K for the year ended December 31, 1998).
- 10.19 Federal Coal Lease effective as of March 1, 2005 by and between the United States of America and Ark Land LT, Inc. covering the tract of land known as "Little Thunder" in Campbell County, Wyoming (incorporated by reference to Exhibit 99.1 to the Current Report on Form 8-K filed by Arch Coal on February 10, 2005).
- 10.20 Modified Coal Lease (WYW71692) executed January 1, 2003 by and between the United States of America, through the Bureau of Land Management, as lessor, and Triton Coal Company, LLC, as lessee, covering a tract of land known as "North Rochelle" in Campbell County, Wyoming (incorporated by reference to Exhibit 10.24 to Arch Coal's Annual Report on Form 10-K for the year ended December 31, 2004).
- 10.21 <u>Coal Lease (WYW127221) executed January 1, 1998 by and between the United States of America, through the Bureau of Land Management, as lessor, and Triton Coal Company, LLC, as lessee, covering a tract of land known as "North Roundup" in Campbell County, Wyoming (incorporated by reference to Exhibit 10.24 to Arch Coal's Annual Report on Form 10-K for the year ended December 31, 2004).</u>
- 10.22\* Form of Employment Agreement for Executive Officers of Arch Coal, Inc. (incorporated herein by reference to Exhibit 10.4 to Arch Coal's Annual Report on Form 10-K for the year ended December 31, 2011).
- 10.23\* Arch Coal, Inc. Incentive Compensation Plan For Executive Officers (incorporated herein by reference to Appendix B to the proxy statement on Schedule 14A filed by Arch Coal on March 22, 2010).
- 10.24\* Arch Coal, Inc. Deferred Compensation Plan (incorporated herein by reference to Exhibit 10.26 to Arch Coal's Annual Report on Form 10-K for the year ended December 31, 2014).
- 10.25 <u>Arch Coal, Inc. Outside Directors' Deferred Compensation Plan (incorporated herein by reference to Exhibit 10.4 of Arch Coal's Current Report on Form 8-K filed on December 11, 2008).</u>
- 10.26\* Arch Coal, Inc. Supplemental Retirement Plan (as amended on December 5, 2008) (incorporated herein by reference to Exhibit 10.2 to Arch Coal's Current Report on Form 8-K filed on December 11, 2008).
- 10.27\* Arch Coal, Inc. 2016 Omnibus Incentive Plan (incorporated herein by reference to Exhibit 99.1 to Arch Coal's Registration Statement on Form S-8 filed on November 1, 2016).
- 10.28\* Form of Restricted Stock Unit Contract (Time-Based Vesting) (incorporated herein by reference to Exhibit 10.1 to Arch Coal's Current Report on Form 8-K filed on November 30, 2016).
- 10.29\* Form of Restricted Stock Unit Contract (Performance-Based Vesting) (incorporated herein by reference to Exhibit 10.2 to Arch Coal's Current Report on Form 8-k filed on November 30, 2016).
- 10.30\* Form of Performance Unit Contract (incorporated herein by reference to Exhibit 10.2 to Arch Coal's Quarterly Report on Form 10-Q for the period ended March 31, 2013).
- 10.31 Form of Director Indemnity Agreement (incorporated herein by reference to Exhibit 10.40 to Arch Coal's Annual Report on Form 10-K for the period ended December 31, 2010).
- 10.32 <u>Stock Repurchase Agreement dated September 13, 2017, among Arch Coal, Inc. and Monarch Alternative Solutions Master Fund Ltd, Monarch Capital Master Partners III LP, MCP Holdings Master LP, Monarch Debt Recovery Master Fund Ltd and P Monarch Recovery Ltd. (incorporated by reference to Exhibit 10.1 of Arch Coal's Current Report on Form 8-K filed on September 19, 2017).</u>

- 10.33 <u>Stock Repurchase Agreement dated December 8, 2017, among Arch Coal, Inc. and Monarch Alternative Solutions Master Fund Ltd.</u>

  Monarch Capital Master Partners III LP, MCP Holdings Master LP and Monarch Debt Recovery Master Fund Ltd. (incorporated by reference to Exhibit 10.1 of Arch Coal's Current Report on Form 8-K filed on December 11, 2017).
- 21.1 Subsidiaries of the registrant.
- 23.1 Consent of Ernst & Young LLP.
- 23.2 Consent of Weir International, Inc.
- 24.1 Power of Attorney
- 31.1 Rule 13a-14(a)/15d-14(a) Certification of John W. Eaves.
- 31.2 Rule 13a-14(a)/15d-14(a) Certification of John T. Drexler.
- 32.1 Section 1350 Certification of John W. Eaves.
- 32.2 Section 1350 Certification of John T. Drexler.
- 95.1 Mine Safety Disclosure Exhibit
- 101 Interactive Data File (Form 10-K for the year ended December 31, 2017 filed in XBRL). The financial information contained in the XBRL-related documents is "unaudited" and "unreviewed."

<sup>\*</sup> Denotes a management contract or compensatory plan or arrangement.

# Signatures

Pursuant to the requirements of Section 13 or 15(d) of the Securities Exchange Act of 1934, the registrant has duly caused this report to be signed on its behalf by the undersigned, thereunto duly authorized.

Arch Coal, Inc.

/s/ John W. Eaves

John W. Eaves Chief Executive Officer, Director February 23, 2018

Signatures /s/ John W. Eaves	Capacity	Date
John W. Eaves	Chief Executive Officer, Director (Principal Executive Officer)	February 23, 2018
/s/ John T. Drexler John T. Drexler	Senior Vice President and Chief Financial Officer (Principal Financial Officer)	February 23, 2018
/s/ John W. Lorson John W. Lorson	Vice President and Chief Accounting Officer (Principal Accounting Officer)	February 23, 2018
* James N. Chapman	Chairman	February 23, 2018
* Patrick J. Bartels, Jr.	Director	February 23, 2018
* Sherman K. Edmiston III	Director	February 23, 2018
* Patrick A. Kriegshauser	Director	February 23, 2018
* Richard A. Navarre	Director	February 23, 2018
* Scott D. Vogel	Director	February 23, 2018
	84	

*By	/s/ Robert G. Jones
	Robert G. Jones,
	Attorney-in-Fact

# FINANCIAL STATEMENTS AND SUPPLEMENTARY DATA

# Index to Consolidated Financial Statements

Reports of Independent Registered Public Accounting Firm	<u>F- 2</u>
Report of Management	<u>F- 4</u>
Consolidated Statements of Operations:	
For the year ended December 31, 2017 (Successor); October 2, 2016 through December 31, 2016 (Successor); January 1, 2016 through October	
1, 2016 (Predecessor); and the year ended December 31, 2015 (Predecessor)	<u>F- 5</u>
Consolidated Statements of Comprehensive Income (loss):	
For the year ended December 31, 2017 (Successor); October 2, 2016 through December 31, 2016 (Successor); January 1, 2016 through October 1, 2016 (Predecessor); and the year ended December 31, 2015 (Predecessor)	<u>F- 6</u>
1, 1010 (11edecessor), and the year ended December 51, 2015 (11edecessor),	<u> 0</u>
Consolidated Balance Sheets at December 31, 2017 and 2016	<u>F- 7</u>
Consolidated Statements of Cash Flows:	
For the year ended December 31, 2017 (Successor); October 2, 2016 through December 31, 2016 (Successor); January 1, 2016 through October	
1, 2016 (Predecessor); and the year ended December 31, 2015 (Predecessor)	<u>F-8</u>
Consolidated Statements of Stockholders' Equity (Deficit):	
For the year ended December 31, 2017 (Successor); October 2, 2016 through December 31, 2016 (Successor); January 1, 2016 through October	
1, 2016 (Predecessor); and the year ended December 31, 2015 (Predecessor)	
	<u>F- 9</u>
	E 40
Notes to Consolidated Financial Statements  Figure 1 Statement School 1	<u>F- 10</u>
<u>Financial Statement Schedule</u>	<u>F- 63</u>

# Report of Independent Registered Public Accounting Firm

To the Stockholders and the Board of Directors of Arch Coal, Inc.

#### **Opinion on the Financial Statements**

We have audited the accompanying consolidated balance sheets of Arch Coal, Inc. and subsidiaries (the Company) as of December 31, 2017 and 2016 (Successor), and the related consolidated statements of operations, comprehensive income (loss), stockholders' equity (deficit) and cash flows for the year ended December 31, 2017 (Successor), the period from October 2, 2016 through December 31, 2016 (Successor), the period from January 1, 2016 through October 1, 2016 (Predecessor), and the year ended December 31, 2015 (Predecessor) and the related notes and financial statement schedule listed in the Index at Item 15 (collectively referred to as the "financial statements"). In our opinion, the financial statements present fairly, in all material respects, the consolidated financial position of the Company at December 31, 2017 and 2016 (Successor), and the consolidated results of its operations and its cash flows for the year ended December 31, 2017 (Successor), the period from October 2, 2016 through December 31, 2016 (Successor), the period from January 1, 2016 through October 1, 2016 (Predecessor), and the year ended December 31, 2015 (Predecessor), in conformity with U.S. generally accepted accounting principles.

As discussed in Notes 1 and 3 to the consolidated financial statements, on September 13, 2016, the Bankruptcy Court entered an order confirming the Plan of Reorganization, which became effective on October 5, 2016. Accordingly, the accompanying consolidated financial statements have been prepared in conformity with Accounting Standards Codification 852-10, Reorganizations, for the Successor Company as a new entity with assets, liabilities and a capital structure having carrying amounts not comparable with prior periods (Predecessor) as described in Notes 1 and 3.

We also have audited, in accordance with the standards of the Public Company Accounting Oversight Board (United States) (PCAOB), the Company's internal control over financial reporting as of December 31, 2017, based on criteria established in Internal Control-Integrated Framework issued by the Committee of Sponsoring Organizations of the Treadway Commission (2013 framework), and our report dated February 23, 2018, expressed an unqualified opinion thereon.

# **Basis for Opinion**

These financial statements are the responsibility of the Company's management. Our responsibility is to express an opinion on the Company's financial statements based on our audits. We are a public accounting firm registered with the PCAOB and are required to be independent with respect to the Company in accordance with the U.S. federal securities laws and the applicable rules and regulations of the Securities and Exchange Commission and the PCAOB.

We conducted our audits in accordance with the standards of the PCAOB. Those standards require that we plan and perform the audit to obtain reasonable assurance about whether the financial statements are free of material misstatement, whether due to error or fraud. Our audits included performing procedures to assess the risks of material misstatement of the financial statements, whether due to error or fraud, and performing procedures that respond to those risks. Such procedures included examining, on a test basis, evidence regarding the amounts and disclosures in the financial statements. Our audits also included evaluating the accounting principles used and significant estimates made by management, as well as evaluating the overall presentation of the financial statements. We believe that our audits provide a reasonable basis for our opinion.

/s/ Ernst & Young, LLP

We have served as the Company's auditor since 1997.

St. Louis, Missouri February 23, 2018 To the Stockholders and the Board of Directors of Arch Coal, Inc.

#### **Opinion on Internal Control over Financial Reporting**

We have audited Arch Coal, Inc. and subsidiaries internal control over financial reporting as of December 31, 2017, based on criteria established in Internal Control- Integrated Framework issued by the Committee of Sponsoring Organizations of the Treadway Commission (2013 framework) (the COSO criteria). In our opinion, Arch Coal, Inc. (and subsidiaries) (the Company) maintained, in all material respects, effective internal control over financial reporting as of December 31, 2017, based on the COSO criteria.

We also have audited, in accordance with the standards of the Public Company Accounting Oversight Board (United States) (PCAOB), the consolidated balance sheets of Arch Coal, Inc. and subsidiaries (the Company) as of December 31, 2017 and 2016 (Successor), and the related consolidated statements of operations, comprehensive income (loss), stockholders' equity (deficit) and cash flows for the year ended December 31, 2017 (Successor), the period from October 2, 2016 through December 31, 2016 (Successor), the period from January 1, 2016 through October 1, 2016 (Predecessor), and the year ended December 31, 2015 (Predecessor) and the related notes and financial statement schedule listed in the Index at Item 15 of the Company, and our report dated February 23, 2018 expressed an unqualified opinion thereon.

#### **Basis for Opinion**

The Company's management is responsible for maintaining effective internal control over financial reporting and for its assessment of the effectiveness of internal control over financial reporting included in the accompanying Management's Report on Internal Control over Financial Reporting. Our responsibility is to express an opinion on the Company's internal control over financial reporting based on our audit. We are a public accounting firm registered with the PCAOB and are required to be independent with respect to the Company in accordance with the U.S. federal securities laws and the applicable rules and regulations of the Securities and Exchange Commission and the PCAOB.

We conducted our audit in accordance with the standards of the PCAOB. Those standards require that we plan and perform the audit to obtain reasonable assurance about whether effective internal control over financial reporting was maintained in all material respects.

Our audit included obtaining an understanding of internal control over financial reporting, assessing the risk that a material weakness exists, testing and evaluating the design and operating effectiveness of internal control based on the assessed risk, and performing such other procedures as we considered necessary in the circumstances. We believe that our audit provides a reasonable basis for our opinion.

# **Definition and Limitations of Internal Control Over Financial Reporting**

A company's internal control over financial reporting is a process designed to provide reasonable assurance regarding the reliability of financial reporting and the preparation of financial statements for external purposes in accordance with generally accepted accounting principles. A company's internal control over financial reporting includes those policies and procedures that (1) pertain to the maintenance of records that, in reasonable detail, accurately and fairly reflect the transactions and dispositions of the assets of the company; (2) provide reasonable assurance that transactions are recorded as necessary to permit preparation of financial statements in accordance with generally accepted accounting principles, and that receipts and expenditures of the company are being made only in accordance with authorizations of management and directors of the company; and (3) provide reasonable assurance regarding prevention or timely detection of unauthorized acquisition, use, or disposition of the company's assets that could have a material effect on the financial statements.

Because of its inherent limitations, internal control over financial reporting may not prevent or detect misstatements. Also, projections of any evaluation of effectiveness to future periods are subject to the risk that controls may become inadequate because of changes in conditions, or that the degree of compliance with the policies or procedures may deteriorate.

/s/ Ernst & Young, LLP

St. Louis, Missouri February 23, 2018

#### REPORT OF MANAGEMENT

The management of Arch Coal, Inc. (the "Company") is responsible for the preparation of the consolidated financial statements and related financial information in this annual report. The financial statements are prepared in accordance with accounting principles generally accepted in the United States and necessarily include some amounts that are based on management's informed estimates and judgments, with appropriate consideration given to materiality.

The Company maintains a system of internal accounting controls designed to provide reasonable assurance that financial records are reliable for purposes of preparing financial statements and that assets are properly accounted for and safeguarded. The concept of reasonable assurance is based on the recognition that the cost of a system of internal accounting controls should not exceed the value of the benefits derived. The Company has a professional staff of internal auditors who monitor compliance with and assess the effectiveness of the system of internal accounting controls.

The Audit Committee of the Board of Directors, comprised of independent directors, meets regularly with management, the internal auditors, and the independent auditors to discuss matters relating to financial reporting, internal accounting control, and the nature, extent and results of the audit effort. The independent auditors and internal auditors have full and free access to the Audit Committee, with and without management present.

# MANAGEMENT'S REPORT ON INTERNAL CONTROL OVER FINANCIAL REPORTING

The management of Arch Coal, Inc. (the "Company") is responsible for establishing and maintaining adequate internal control over financial reporting, as defined in Securities Exchange Act Rule 13a-15(f). Our internal control over financial reporting is a process designed under the supervision of our principal executive officer and principal financial officer to provide reasonable assurance regarding the reliability of financial reporting and the preparation of consolidated financial statements for external purposes in accordance with accounting principles generally accepted in the United States of America.

Because of its inherent limitations, internal control over financial reporting may not detect or prevent misstatements. Projections of any evaluation of the effectiveness to future periods are subject to the risk that controls may become inadequate because of changes in conditions, or that the degree of compliance with the policies or processes may deteriorate.

Under the supervision and with the participation of the Company's management, including its principal executive officer and principal financial officer, the Company conducted an evaluation of the effectiveness of its internal control over financial reporting as of December 31, 2017 based on the criteria set forth in *Internal Control-Integrated Framework (2013)* issued by the Committee of Sponsoring Organizations of the Treadway Commission. Based on its evaluation, management concluded that the Company's internal control over financial reporting is effective as of December 31, 2017.

The Company's independent registered public accounting firm, Ernst & Young LLP, has issued an audit opinion on the Company's internal control over financial reporting as of December 31, 2017.

# Arch Coal, Inc. and Subsidiaries Consolidated Statements of Operations (in thousands, except per share data)

(in incusumus, except	Successor Predecessor							
		Year Ended December 31, 2017		October 2 through December 31, 2016	thi	January 1 rough October 1, 2016		Year Ended December 31, 2015
Revenues	\$	2,324,623	\$	575,688	\$	1,398,709	\$	2,573,260
Costs, expenses and other operating								
Cost of sales (exclusive of items shown separately below)		1,843,093		470,644		1,264,464		2,172,753
Depreciation, depletion and amortization		122,464		32,604		191,581		379,345
Accretion on asset retirement obligations		30,209		7,634		24,321		33,680
Amortization of sales contracts, net		53,985		796		(728)		(8,811)
Change in fair value of coal derivatives and coal trading activities, net		7,222		396		2,856		(1,583)
Asset impairment and mine closure costs		_		_		129,267		2,628,303
Losses from disposed operations resulting from Patriot Coal bankruptcy		_		_				116,343
Selling, general and administrative expenses		86,821		22,836		59,343		98,783
Gain on sale of Lone Mountain Processing, Inc.		(21,297)		_				
Other operating (income) expense, net		(30,270)		(5,340)		(15,257)		19,510
		2,092,227		529,570		1,655,847	-	5,438,323
Income (loss) from operations	_	232,396		46,118		(257,138)		(2,865,063)
Interest expense, net								
Interest expense		(26,905)		(11,241)		(135,888)		(397,979)
Interest and investment income		2,649		487		2,653		4,430
	_	(24,256)		(10,754)		(133,235)		(393,549)
Income (loss) before nonoperating expenses		208,140		35,364		(390,373)		(3,258,612)
Nonoperating income (expense)								
Net loss resulting from early retirement of debt and debt restructuring		(2,547)		_		(2,213)		(27,910)
Reorganization income (loss), net		(2,398)		(759)		1,630,041		_
		(4,945)		(759)		1,627,828		(27,910)
Income (loss) before income taxes		203,195		34,605		1,237,455		(3,286,522)
Provision for (benefit from) income taxes		(35,255)		1,156		(4,626)	_	(373,380)
Net income (loss)	_	238,450		33,449		1,242,081		(2,913,142)
Earnings (loss) per common share								
Basic earnings (loss) per common share	\$	10.05	\$	1.34	\$	58.33	\$	(136.86)
Diluted earnings (loss) per common share	\$	9.84	\$	1.31	\$	58.28	\$	(136.86)
Weighted average shares outstanding								
Basic weighted average shares outstanding		23,725		25,002		21,293		21,285
Diluted weighted average shares outstanding		24,240		25,469		21,313		21,285

The accompanying notes are an integral part of the consolidated financial statements.

# Arch Coal, Inc. and Subsidiaries Consolidated Statements of Comprehensive Income (Loss) (in thousands)

	Succ	essor		Prede	ecesso	or
	Year Ended ember 31, 2017		ober 2 through ember 31, 2016	nuary 1 through ctober 1, 2016	Dec	Year Ended cember 31, 2015
Net income (loss)	\$ 238,450	\$	33,449	\$ 1,242,081	\$	(2,913,142)
Derivative instruments						
Comprehensive income (loss) before tax	647		_	(532)		(3,477)
Income tax benefit (provision)	_		_	80		1,252
	647			(452)		(2,225)
Pension, postretirement and other post-employment benefits						
Comprehensive income (loss) before tax	(4,347)		24,067	(1,848)		(5,592)
Income tax benefit (provision)	_		_	483		2,011
	(4,347)		24,067	(1,365)		(3,581)
Available-for-sale securities						
Comprehensive income (loss) before tax	(387)		387	2,968		1,185
Income tax benefit (provision)	_		_	(1,042)		(435)
	(387)		387	1,926		750
Trial allows and are the control of	(4.007)		24.454	100		(F.0FC)
Total other comprehensive income (loss)	 (4,087)		24,454	109		(5,056)
Total comprehensive income (loss)	\$ 234,363	\$	57,903	\$ 1,242,190	\$	(2,918,198)

The accompanying notes are an integral part of the consolidated financial statements.

# Arch Coal, Inc. and Subsidiaries Consolidated Balance Sheets (in thousands, except per share data)

	Dec	ember 31, 2017	December 31, 2016
Assets			
Current assets			
Cash and cash equivalents	\$	273,387 \$	305,372
Short term investments		155,846	88,072
Restricted cash			71,050
Trade accounts receivable		172,604	184,483
Other receivables		29,771	19,877
Inventories		128,960	113,462
Other current assets		70,426	96,306
Total current assets		830,994	878,622
Property, plant and equipment			
Coal lands and mineral rights		390,920	387,591
Plant and equipment		445,407	418,182
Deferred mine development		267,063	280,323
		1,103,390	1,086,096
Less accumulated depreciation, depletion and amortization		(147,442)	(32,493)
Property, plant and equipment, net	<u> </u>	955,948	1,053,603
Other assets			
Prepaid royalties		4,280	_
Deferred income taxes		22,520	_
Equity investments		106,107	96,074
Other noncurrent assets		59,783	108,298
Total other assets		192,690	204,372
Total assets	\$	1,979,632 \$	2,136,597
Liabilities and Stockholders' Equity			
Current liabilities			
Accounts payable	\$	134,137 \$	95,953
Accrued expenses and other current liabilities		184,161	205,240
Current maturities of debt		15,783	11,038
Total current liabilities		334,081	312,231
Long-term debt		310,134	351,841
Asset retirement obligations		308,855	337,227
Accrued pension benefits		14,036	38,884
Accrued postretirement benefits other than pension		102,369	101,445
Accrued workers' compensation		184,835	184,568
Other noncurrent liabilities		59,457	63,824
Total liabilities		1,313,767	1,390,020
Stockholders' equity		1,515,757	1,000,020
Common stock, \$0.01 par value, authorized 300,000 shares, issued 25,047 and 25,002			
shares at December 31, 2017 and 2016, respectively		250	250
Paid-in capital		700,125	688,424
Treasury stock, 3,977 shares at December 31, 2017, at cost		(302,109)	
Retained earnings		247,232	33,449
Accumulated other comprehensive income (loss)		20,367	24,454
Total stockholders' equity		665,865	746,577
	\$	1,979,632 \$	
Total liabilities and stockholders' equity	Ψ	1,9/9,032 \$	2,136,597

The accompanying notes are an integral part of the consolidated financial statements.

# Arch Coal, Inc. and Subsidiaries **Consolidated Statements of Cash Flows** (in thousands)

		Succ	essor	Pred	ecessor	
		ear Ended cember 31, 2017	October 2 through December 31, 2016	January 1 through October 1, 2016		Year Ended December 31, 2015
Operating activities						
Net income (loss)	\$	238,450	\$ 33,449	\$ 1,242,081	\$	(2,913,142)
Adjustments to reconcile net income (loss) to cash provided by (used in) operating activities:						
Depreciation, depletion and amortization		122,464	32,604	191,581		379,345
Accretion on asset retirement obligations		30,209	7,634	24,321		33,680
Amortization of sales contracts, net		53,985	796	(728)		(8,811)
Prepaid royalties expensed		2,905	2,587	4,791		8,109
Deferred income taxes		(21,965)	3	(419)		(367,210)
Employee stock-based compensation expense		10,437	1,032	2,096		5,760
Gains on disposals and divestitures		(24,327)	(485)	(6,628)		(2,270)
Asset impairment and noncash mine closure costs		_	_	119,194		2,613,345
Losses from disposed operations resulting from Patriot Coal bankruptcy		_	_	_		116,343
Amortization relating to financing activities		3,736	467	12,800		25,241
Net loss resulting from early retirement of debt and debt restructuring		2,547	_	2,213		27,910
Non-cash bankruptcy reorganization items			_	(1,775,910)		_
Changes in:				(=,: : =,= ==)		
Receivables		8,370	(22,196)	(42,786)		98,212
Inventories		(19,626)	24,870	34,440		(6,534)
Coal derivative assets and liabilities		6,040	1,662	5,678		973
Accounts payable, accrued expenses and other current liabilities		17,173	34,129	15,316		(15,532)
				-		, ,
Asset retirement obligations		(20,584)	(4,535)	, ,		(17,040)
Pension, postretirement and other postemployment benefits		(15,253)	(5,625)			4,800
Other		1,912	(22,200)	, ,		(27,546)
Cash provided by (used in) operating activities		396,473	84,192	(228,218)		(44,367)
Investing activities						
Capital expenditures		(59,205)	(15,214)	, ,		(119,024)
Minimum royalty payments		(5,296)	(63)	, ,		(5,871)
Proceeds from disposals and divestitures		12,920	572	(2,921)		2,191
Purchases of short term investments		(258,948)	_	(98,750)		(246,735)
Proceeds from sales of short term investments		190,064	23,000	185,859		290,205
Proceeds from sale of investments in equity investments and securities		_	_	1,147		2,259
Investments in and advances to affiliates, net		(10,173)	(823)	(3,441)		(11,502)
Withdrawals (deposits) of restricted cash		70,836	10,512	15,979		(91,864)
Cash provided by (used in) investing activities		(59,802)	17,984	15,134		(180,341)
Financing activities						
Proceeds from issuance of term loan due 2024		298,500	_	_		_
Payments to extinguish term loan due 2021		(325,684)	_	_		_
Payments on term loan		(2,250)	(816)	_		(19,500)
Net receipts (payments) on other debt		(694)	3,374	(11,986)		(11,332)
Debt financing costs		(10,149)	_	(23,011)		_
Dividends paid		(24,369)	_	_		_
Purchases of treasury stock		(301,512)	_	_		_
Expenses related to debt restructuring		(2,360)	_	(2,213)		(27,910)
Other		(138)	151	_		_
Cash provided by (used in) financing activities		(368,656)	2,709	(37,210)		(58,742)
Increase (decrease) in cash and cash equivalents		(31,985)	104,885	(250,294)		(283,450)
Cash and cash equivalents, beginning of period		305,372	200,487	450,781		734,231
Cash and cash equivalents, end of period	\$	273,387	\$ 305,372	\$ 200,487	\$	450,781
SUPPLEMENTAL CASH FLOW INFORMATION	Ė	-,		12,12		,
	\$	34,691	\$ 39,620	\$ 79,979	\$	283,337
Cash paid during the period for interest	_			1	_	
Cash refunded during the period for income taxes, net	\$	7,958	\$ 287	\$ 49	\$	4,138

# Arch Coal, Inc. and Subsidiaries Consolidated Statements of Stockholders' Equity (Deficit) Three Years Ended December 31, 2017

				Treasury	Re	tained Earnings	1	Accumulated Other	
		Common	Paid-In	Stock, at	(	(Accumulated		Comprehensive	
		Stock	Capital	Cost		Deficit)		Income (Loss)	Total
				(In thousands,	excep	ot per share data)			
Predecessor Company									
BALANCE AT JANUARY 1, 2015	\$	2,141	\$ 3,048,460	\$ (53,863)	\$	(1,331,825)	\$	3,241	\$ 1,668,154
Total comprehensive loss		_	_	_		(2,913,142)		(5,056)	(2,918,198)
Issuance of 64 shares of common stock under the stock incentive plan-restricted stock and restricted stock units, net of forfeitures		4	(9)	_		_		_	(5)
Employee stock-based compensation expense			5,760						5,760
BALANCE AT DECEMBER 31, 2015	\$	2,145	\$ 3,054,211	\$ (53,863)	\$	(4,244,967)	\$	(1,815)	\$ (1,244,289)
Total comprehensive income		_	_	_		1,242,081		109	1,242,190
Employee stock-based compensation expense		_	2,099	_		_		_	2,099
Elimination of predecessor equity		(2,145)	 (3,056,310)	 53,863		3,002,886		1,706	 
BALANCE AT OCTOBER 1, 2016	\$	_	\$ _	\$ _	\$	_	\$		\$ _
Successor Company									
Issuance of successor equity		250	687,233	_		_		_	687,483
Employee stock-based compensation		_	1,032	_		_		_	1,032
Warrants exercised		_	159	_		_		_	159
Total comprehensive income			 	 		33,449		24,454	 57,903
BALANCE AT DECEMBER 31, 2016	\$	250	\$ 688,424	\$ _	\$	33,449	\$	24,454	\$ 746,577
Dividends on common shares (\$0.35/share)	\$	_	\$ _	\$ _	\$	(24,667)	\$	_	\$ (24,667)
Employee stock-based compensation		_	10,437	_		_		_	10,437
Issuance of 17,233 shares of common stock under long-term incentive plans	1	_	1,244	_		_		_	1,244
Warrants exercised		_	20	_		_		_	20
Purchase of 3,977,215 shares of common stock under share repurchase program $$		_	_	(302,109)		_		_	(302,109)
Total comprehensive income (loss)						238,450	_	(4,087)	234,363
BALANCE AT DECEMBER 31, 2017	\$	250	\$ 700,125	\$ (302,109)	\$	247,232	\$	20,367	\$ 665,865

#### Arch Coal, Inc. and Subsidiaries Notes to Consolidated Financial Statements

#### 1. Basis of Presentation

The accompanying consolidated financial statements include the accounts of Arch Coal, Inc. and its subsidiaries and controlled entities (the "Company"). Unless the context indicates otherwise, the terms "Arch" and the "Company" are used interchangeably in this Annual Report on Form 10-K refer to both the Predecessor and Successor Company. The Company's primary business is the production of thermal and metallurgical coal from surface and underground mines located throughout the United States, for sale to utility, industrial and steel producers both in the United States and around the world. The Company currently operates mining complexes in West Virginia, Illinois, Wyoming and Colorado. All subsidiaries are wholly-owned. Intercompany transactions and accounts have been eliminated in consolidation.

#### **Chapter 11 Filing and Emergence from Bankruptcy**

On January 11, 2016 (the "Petition Date"), Arch and substantially all of its wholly owned domestic subsidiaries (the "Filing Subsidiaries" and, together with Arch, the "Debtors") filed voluntary petitions for reorganization (collectively, the "Bankruptcy Petitions") under Chapter 11 of Title 11 of the U.S. Code (the "Bankruptcy Code") in the United States Bankruptcy Court for the Eastern District of Missouri (the "Court"). The Debtor's Chapter 11 Cases (collectively, the "Chapter 11 Cases") were jointly administered under the caption *In re Arch Coal, Inc., et al.* Case No. 16-40120 (lead case). During the bankruptcy proceedings, each Debtor operated its business as a "debtor in possession" under the jurisdiction of the Court and in accordance with the applicable provisions of the Bankruptcy Code and the orders of the Court.

For periods subsequent to filing the Bankruptcy Petitions, the Company applied the Financial Accounting Standards Board ("FASB") Accounting Standards Codification ("ASC") 852, "Reorganizations", in preparing its consolidated financial statements. ASC 852 requires that financial statements distinguish transactions and events that are directly associated with the reorganization from the ongoing operations of the business. Accordingly, certain revenues, expenses, realized gains and losses and provisions for losses that are realized or incurred in the bankruptcy proceedings have been recorded in a reorganization line item on the Consolidated Statement of Operations. In addition, the pre-petition obligations that may be impacted by the bankruptcy reorganization process were classified on the balance sheet as liabilities subject to compromise.

On September 13, 2016, the Bankruptcy Court entered an order, Docket No. 1324, confirming the Debtors' Fourth Amended Joint Plan of Reorganization under Chapter 11 of the Bankruptcy Code dated as of September 11, 2016 (the "Plan"), which order was amended on September 15, 2016, Docket No. 1334.

On October 5, 2016, Arch Coal satisfied the closing conditions contemplated by the Plan, which became effective on that date (the "Effective Date").

On the Plan Effective Date, the Company applied fresh start accounting which required the Company to allocate its reorganization value to the fair value of assets and liabilities in conformity with the guidance for the acquisition method of accounting for business combinations. In addition to fresh start accounting, the Company's consolidated financial statements reflect all impacts of the transactions contemplated by the Plan. Under the provisions of fresh start accounting, a new entity has been created for financial reporting purposes. The Company selected an accounting convenience date of October 1, 2016 for purposes of applying fresh start accounting as the activity between the convenience date and the Effective Date does not result in a material difference in the results. References to "Successor" in the financial statements and accompanying footnotes are in reference to reporting dates on or after October 2, 2016; references to "Predecessor" in the financial statements and accompanying footnotes are in reference to reporting dates through October 1, 2016 which includes the impact of the Plan provisions and the application of fresh start accounting. As such, the Company's financial statements for the Successor will not be comparable in many respects to its financial statements for periods prior to the adoption of fresh start accounting and prior to the accounting for the effects of the Plan.

# 2. Accounting Policies

The accompanying consolidated financial statements have been prepared in accordance with accounting principles generally accepted in the United States for financial reporting and U.S. Securities and Exchange Commission regulations.

#### **Accounting Estimates**

The preparation of financial statements in conformity with accounting principles generally accepted in the United States requires management to make estimates and assumptions that affect the reported amounts of assets and liabilities and revenues and expenses in the accompanying consolidated financial statements and the disclosure of contingent assets and liabilities. Actual results could differ from those estimates.

#### Cash and Cash Equivalents

Cash and cash equivalents are stated at cost. Cash equivalents consist of highly-liquid investments with an original maturity of three months or less when purchased.

#### Restricted cash

Restricted cash represents cash collateral supporting letters of credit issued under the Company's accounts receivable securitization program.

#### Accounts Receivable

Accounts receivable are recorded at amounts that are expected to be collected, based on past collection history, the economic environment and specified risks identified in the receivables portfolio.

#### Inventories

Coal and supplies inventories are valued at the lower of average cost or market. Coal inventory costs include labor, supplies, equipment costs, transportation costs incurred prior to the transfer of title to customers and operating overhead. The costs of removing overburden, called stripping costs, incurred during the production phase of the mine are considered variable production costs and are included in the cost of the coal extracted during the period the stripping costs are incurred.

#### **Investments and Membership Interests in Joint Ventures**

Investments and membership interests in joint ventures are accounted for under the equity method of accounting if the Company has the ability to exercise significant influence, but not control, over the entity. The Company's share of the entity's income or loss is reflected in "Other operating expense (income), net" in the consolidated statements of operations. Information about investment activity is provided in Note 10 to the Consolidated Financial Statements, "Equity Method Investments and Membership Interests in Joint Ventures."

Investments in debt securities and marketable equity securities that do not qualify for equity method accounting are classified as available-for-sale and are recorded at their fair values. Unrealized gains and losses on these investments are recorded in other comprehensive income or loss. A decline in the value of an investment that is considered other-than-temporary would be recognized in operating expenses.

### **Sales Contracts**

Coal supply agreements (sales contracts) valued during fresh start accounting or acquired in a business combination are capitalized at their fair value and amortized over the tons of coal shipped during the term of the contract. The fair value of a sales contract is determined by discounting the cash flows attributable to the difference between the contract price and the prevailing forward prices for the tons under contract at the date of acquisition. See Note 11 to the Consolidated Financial Statements, "Sales Contracts" for further information related to the Company's sales contracts.

# **Exploration Costs**

Costs to acquire permits for exploration activities are capitalized. Drilling and other costs related to locating coal deposits and evaluating the economic viability of such deposits are expensed as incurred.

#### **Prepaid Royalties**

Leased mineral rights are often acquired through royalty payments. When royalty payments represent prepayments recoupable against royalties owed on future revenues from the underlying coal, they are recorded as a prepaid asset, with amounts expected to be recouped within one year classified as current. When coal from these leases is sold, the royalties owed are recouped against the prepayment and charged to cost of sales. An impairment charge is recognized for prepaid royalties that are not expected to be recouped.

# Property, Plant and Equipment

#### Plant and Equipment

Plant and equipment were recorded at fair value at emergence during fresh start accounting; subsequent purchases of property, plant and equipment have been recorded at cost. Interest costs incurred during the construction period for major asset additions are capitalized. The Company did not capitalize any interest costs during years ended December 31, 2017 and 2016, respectively. Expenditures that extend the useful lives of existing plant and equipment or increase the productivity of the asset are capitalized. The cost of maintenance and repairs that do not extend the useful life or increase the productivity of the asset is expensed as incurred.

Preparation plants and loadouts are depreciated using the units-of-production method over the estimated recoverable reserves, subject to a minimum level of depreciation. Other plant and equipment are depreciated principally using the straight-line method over the estimated useful lives of the assets, limited by the remaining life of the mine. The useful lives of mining equipment, including longwalls, draglines and shovels, range from 7 to 18 years. The useful lives of buildings and leasehold improvements generally range from 1 to 21 years.

# Deferred Mine Development

Costs of developing new mines or significantly expanding the capacity of existing mines are capitalized and amortized using the units-of-production method over the estimated recoverable reserves that are associated with the property being benefited. Costs may include construction permits and licenses; mine design; construction of access roads, shafts, slopes and main entries; and removing overburden to access reserves in a new pit. Additionally, deferred mine development includes the asset cost associated with asset retirement obligations. Coal sales revenue related to incidental production during the development phase will be recorded as coal sales revenue with an offset to cost of coal sales based on the estimated cost per ton sold for the mine when the asset is in place for its intended use.

#### Coal Lands and Mineral Rights

Rights to coal reserves may be acquired directly through governmental or private entities. A significant portion of the Company's coal reserves are controlled through leasing arrangements. Lease agreements are generally long-term in nature (original terms range from 10 to 50 years), and substantially all of the leases contain provisions that allow for automatic extension of the lease term providing certain requirements are met.

The net book value of the Company's coal interests was \$361.2 million and \$381.0 million at December 31, 2017 and 2016, respectively. Payments to acquire royalty lease agreements and lease bonus payments are capitalized as a cost of the underlying mineral reserves and depleted over the life of proven and probable reserves. Coal lease rights are depleted using the units-of-production method, and the rights are assumed to have no residual value.

The Company currently does not have any future lease bonus payments.

### Depreciation, depletion and amortization

The depreciation, depletion and amortization related to long-lived assets is reflected in the statement of operations as a separate line item. No depreciation, depletion or amortization is included in any other operating cost categories.

# *Impairment*

If facts and circumstances suggest that the carrying value of a long-lived asset or asset group may not be recoverable, the asset or asset group is reviewed for potential impairment. If this review indicates that the carrying amount of the asset will not be recoverable through projected undiscounted cash flows generated by the asset and its related asset group over its remaining life, then an impairment loss is recognized by reducing the carrying value of the asset to its fair value. The Company may, under certain circumstances, idle mining operations in response to market conditions or other factors. Because an idling is not a permanent closure, it is not considered an automatic indicator of impairment. See additional discussion in Note 6 to the Consolidated Financial Statements, "Impairment Charges and Mine Closure Costs."

# **Deferred Financing Costs**

The Company capitalizes costs incurred in connection with new borrowings, the establishment or enhancement of credit facilities and the issuance of debt securities. These costs are amortized as an adjustment to interest expense over the life of the borrowing or term of the credit facility using the interest method. Debt issuance costs related to a recognized liability are presented in the balance sheet as a direct reduction from the carrying amount of that liability whereas debt issuance costs related to a credit facility with no balance outstanding are shown as an asset. The unamortized balance of deferred financing costs shown as an asset was \$5.3 million at December 31, 2017, with \$2.3 million classified as current; the unamortized balance of deferred financing costs shown as an asset at December 31, 2016 was \$5.2 million with \$1.9 million classified as current. The current amounts are classified within "Other current assets" and the noncurrent amounts are classified within

"Other noncurrent assets." For information on the unamortized balance of deferred financing fees related to outstanding debt, see Note 14 to the Consolidated Financial Statements, "Debt and Financing Arrangements."

#### Revenue Recognition

Revenues include sales to customers of coal produced at Company operations and coal purchased from third parties. The Company recognizes revenue at the time risk of loss passes to the customer at contracted amounts. Transportation costs are included in cost of sales and amounts billed by the Company to its customers for transportation are included in revenues.

#### Other Operating Expense (Income), net

Other operating expense (income), net in the accompanying consolidated statements of operations reflects income and expense from sources other than physical coal sales, including: bookouts, or the practice of offsetting purchase and sale contracts for shipping convenience purposes; contract settlements; liquidated damage charges related to unused terminal and port capacity; royalties earned from properties leased to third parties; income from equity investments (Note 10, "Equity Method Investments and Membership Interests in Joint Ventures"); non-material gains and losses from divestitures and dispositions of assets; and realized gains and losses on derivatives that do not qualify for hedge accounting and are not held for trading purposes (Note 12, "Derivatives").

#### **Asset Retirement Obligations**

The Company's legal obligations associated with the retirement of long-lived assets are recognized at fair value at the time the obligations are incurred. Accretion expense is recognized through the expected settlement date of the obligation. Obligations are incurred at the time development of a mine commences for underground and surface mines or construction begins for support facilities, refuse areas and slurry ponds. The obligation's fair value is determined using a discounted cash flow technique and is based upon permit requirements and various estimates and assumptions that would be used by market participants, including estimates of disturbed acreage, reclamation costs and assumptions regarding equipment productivity. Upon initial recognition of a liability, a corresponding amount is capitalized as part of the carrying value of the related long-lived asset.

The Company reviews its asset retirement obligation at least annually and makes necessary adjustments for permit changes as granted by state authorities and for revisions of estimates of the amount and timing of costs. For ongoing operations, adjustments to the liability result in an adjustment to the corresponding asset. For idle operations, adjustments to the liability are recognized as income or expense in the period the adjustment is recorded. Any difference between the recorded obligation and the actual cost of reclamation is recorded in profit or loss in the period the obligation is settled. See additional discussion in Note 16, "Asset Retirement Obligations."

#### Loss Contingencies

The Company accrues for cost related to contingencies when a loss is probable and the amount is reasonably determinable. Disclosure of contingencies is included in the financial statements when it is at least reasonably possible that a material loss or an additional material loss in excess of amounts already accrued may be incurred. The amount accrued represents the Company's best estimate of the loss, or, if no best estimate within a range of outcomes exists, the minimum amount in the range.

#### **Derivative Instruments**

The Company generally utilizes derivative instruments to manage exposures to commodity prices and interest rate risk on long-term debt. Additionally, the Company may hold certain coal derivative instruments for trading purposes. Derivative financial instruments are recognized in the balance sheet at fair value. Certain coal contracts may meet the definition of a derivative instrument, but because they provide for the physical purchase or sale of coal in quantities expected to be used or sold by the Company over a reasonable period in the normal course of business, they are not recognized on the balance sheet.

Certain derivative instruments are designated as the hedge instrument in a hedging relationship. In a fair value hedge, the Company hedges the risk of changes in the fair value of a firm commitment, typically a fixed-price coal sales contract. Changes in both the hedged firm commitment and the fair value of a derivative used as a hedge instrument in a fair value hedge are recorded in earnings. In a cash flow hedge, the Company hedges the risk of changes in future cash flows related to the underlying item being hedged. Changes in the fair value of the derivative instrument used as a hedge instrument in a cash flow hedge are recorded in other comprehensive income or loss. Amounts in other comprehensive income or loss are reclassified to earnings when the hedged transaction affects earnings and are classified in a manner consistent with the transaction being hedged. The Company formally documents the relationships between hedging instruments and the respective hedged items, as well as its risk management objectives for hedge transactions.

The Company evaluates the effectiveness of its hedging relationships both at the hedge's inception and on an ongoing basis. Any ineffective portion of the change in fair value of a derivative instrument used as a hedge instrument in a fair value or cash flow hedge is recognized immediately in earnings. The ineffective portion is based on the extent to which exact offset is not achieved between the change in fair value of the hedge instrument and the cumulative change in expected future cash flows on the hedged transaction from inception of the hedge in a cash flow hedge or the change in the fair value. Ineffectiveness was insignificant for the periods disclosed within.

See Note 12, "Derivatives" for further disclosures related to the Company's derivative instruments.

#### Fair Value

Fair value is defined as the price that would be received to sell an asset or paid to transfer a liability in an orderly hypothetical transaction between market participants at a given measurement date. Valuation techniques used must maximize the use of observable inputs and minimize the use of unobservable inputs. See Note 17, "Fair Value Measurements" for further disclosures related to the Company's recurring fair value estimates.

# **Income Taxes**

Deferred income taxes are provided for temporary differences arising from differences between the financial statement and tax basis of assets and liabilities existing at each balance sheet date using enacted tax rates anticipated to be in effect when the related taxes are expected to be paid or recovered. A valuation allowance is established if it is more likely than not that a deferred tax asset will not be realized. Management reassesses the ability to realize its deferred tax assets annually in the fourth quarter or when circumstances indicate that the ability to realize deferred tax assets has changed. In determining the need for a valuation allowance, the Company considers projected realization of tax benefits based on expected levels of future taxable income, available tax planning strategies and the reversal of temporary differences.

Benefits from tax positions that are uncertain are not recognized unless the Company concludes that it is more likely than not that the position would be sustained in a dispute with taxing authorities, should the dispute be taken to the court of last resort. The Company would measure any such benefit at the largest amount of benefit that is greater than 50 percent likely of being realized upon settlement with taxing authorities.

See Note 15, "Taxes" for further disclosures about income taxes.

#### **Benefit Plans**

The Company has non-contributory defined benefit pension plans covering most of its salaried and hourly employees. On January 1, 2015 the Company's cash balance and excess pension plans were amended to freeze new service credits for any new or active employee. The Company also currently provides certain postretirement medical and life insurance coverage for eligible employees. The cost of providing these benefits is determined on an actuarial basis and accrued over the employee's period of active service.

The Company recognizes the overfunded or underfunded status of these plans as determined on an actuarial basis on the balance sheet and the changes in the funded status are recognized in other comprehensive income. The Company amortizes actuarial gains and losses over the remaining service attribution periods of the employees using the corridor method. See Note 21, "Employee Benefit Plans" for additional disclosures relating to these obligations.

#### **Stock-Based Compensation**

The compensation cost of all stock-based awards is determined based on the grant-date fair value of the award, and is recognized over the requisite service period. The grant-date fair value of option awards and restricted stock awards with a market condition is determined using a Monte Carlo simulation. Compensation cost for an award with performance conditions is accrued if it is probable that the conditions will be met. The Company accounts for forfeitures as they occur. See further discussion in Note 19, "Stock-Based Compensation and Other Incentive Plans."

# Recently Adopted Accounting Guidance

In March 2016, the FASB issued Accounting Standards Update No. 2016-09, Compensation - Stock Compensation (Topic 718) ("ASU 2016-09"). ASU 2016-09 identifies areas for simplification involving several aspects of accounting for share-based payment transactions, including the income tax consequences, classification of awards as either equity or liabilities, an option to recognize gross stock compensation expense with actual forfeitures recognized as they occur, as well as certain classifications on the statement of cash flows. The Company adopted all provisions of this new accounting standard in the first quarter of 2017 and changed its forfeiture policy to recognize the impact of forfeitures when they occur from estimating expected forfeitures in determining stock-based compensation expense. There was no material impact to the Company's financial statements.

### Recent Accounting Guidance Issued Not Yet Effective

In May 2014, the FASB issued ASU No. 2014-09, "Revenue from Contracts with Customers." ASU 2014-09 is a comprehensive revenue recognition standard that will supersede nearly all existing revenue recognition guidance under current U.S. GAAP and replace it with a principle based approach for determining revenue recognition. ASU 2014-09 requires that companies recognize revenue based on the value of transferred goods or services as they occur in the contract. The ASU also requires additional disclosure about the nature, amount, timing and uncertainty of revenue and cash flows arising from customer contracts, including significant judgments and changes in judgments and assets recognized from costs incurred to obtain or fulfill a contract. ASU 2014-09 is effective for interim and annual periods beginning after December 15, 2017. The Company's primary source of revenue is from the sale of coal through both short-term and long-term contracts with utilities, industrial customers and steel producers whereby revenue is currently recognized when risk of loss has passed to the customer. During the fourth quarter of 2017, the Company finalized its assessment related to the new standard by analyzing certain contracts representative of the majority of the Company's coal sales and determined that the timing of revenue recognition related to the Company's coal sales will remain consistent between the new standard and the current standard. The Company also reviewed other sources of revenue, and concluded the current basis of accounting for these items is in accordance with the new standard. The Company has concluded its adoption, using the modified retrospective method, will not have a material impact on its consolidated financial statements and there will be no cumulative adjustment to retained earnings. The Company also reviewed the disclosure requirements under the new standard and is compiling information needed for the expanded disclosures required during the first quarter of 2018.

In February 2016, the FASB issued ASU No. 2016-02, "Leases" which, for operating leases, requires a lessee to recognize a right-of-use asset and a lease liability, initially measured at the present value of the lease payments, in its balance sheet. The standard also requires a lessee to recognize a single lease cost, calculated so that the cost of the lease is allocated over the term of the lease, on a generally straight line basis. The ASU is effective for public companies for fiscal years beginning after December 15, 2018, including interim periods within those fiscal years; early adoption is permitted. The Company has both operating and capital leases. We expect the adoption of this standard to result in the recognition of right-of-use assets and lease liabilities not currently recorded on the Company's financial statements. The Company is currently in the process of accumulating all contractual lease arrangements in order to determine the impact on its financial statements.

In August 2016, the FASB issued ASU No. 2016-15, "Classification of Certain Cash Receipts and Cash Payments." The amendment requires the classification of certain cash receipts and cash payments in the statement of cash flows to reduce diversity in practice. The new guidance will be effective for fiscal years beginning after December 15, 2017 and the interim periods therein, with early adoption permitted. The amendments in the classification should be applied retrospectively to all periods presented, unless deemed impracticable, in which case, the prospective application is permitted. The Company plans to adopt the guidance in this standard during the first quarter of 2018.

In October 2016, the FASB issued ASU No. 2016-18, "Statement of Cash Flows-Restricted Cash." The amendment requires that a statement of cash flows explain the change during the period in the total of cash, cash equivalents, and amounts generally described as restricted cash or restricted cash equivalents. Therefore, amounts generally described as restricted cash and restricted cash equivalents should be included with cash and cash equivalents when reconciling the beginning period and end of period total amounts shown on the statement of cash flows. ASU 2016-18 is effective for fiscal years beginning after December 15, 2018, including interim periods within those fiscal years; early adoption is permitted. The Company plans to adopt the guidance in this standard during the first quarter of 2018.

In March 2017, the FASB issued ASU No. 2017-07, "Improving the Presentation of Net Periodic Pension Cost and Net Periodic Postretirement Benefit Cost." Under the new guidance, employers will present the service cost component of the net periodic benefit cost in the same income statement line item(s) as other employee compensation costs arising from services rendered during the period. Employers will present the other components separately from the line item(s) that includes the service cost and outside of any subtotal of operating income, if one is presented. Employers will have to disclose the line(s) used to present the other components of net periodic benefit cost, if the components are not presented separately in the income statement. Additionally, only the service cost component will be eligible for capitalization in assets. ASU 2017-07 is effective for fiscal years beginning after December 15, 2017, including interim periods within those fiscal year; early adoption is permitted. The Company plans to adopt the guidance in this standard during the first quarter of 2018.

In August 2017, the FASB issued ASU No. 2017-12, "Targeted Improvements to Accounting for Hedging Activities." The new guidance provides targeted improvements to the accounting for hedging activities to better align an entity's risk management activities and financial reporting for hedging relationships through changes to both the designation and measurement guidance for qualifying hedging relationships and the presentation of hedging results. ASU 2017-12 is effective for fiscal years beginning after December 15, 2018, including interim periods within those fiscal years; early adoption is permitted. The Company anticipates early adopting the standard in the first quarter of 2018, although we do not expect a significant impact to the Company's financial results.

#### 3. Emergence from Bankruptcy and Fresh Start Accounting

On January 11, 2016 (the "Petition Date"), Arch and substantially all of its wholly owned domestic subsidiaries (the "Filing Subsidiaries" and, together with Arch, the "Debtors") filed voluntary petitions for reorganization (collectively, the "Bankruptcy Petitions") under Chapter 11 of Title 11 of the U.S. Code (the "Bankruptcy Code") in the United States Bankruptcy Court for the Eastern District of Missouri (the "Court"). The Debtor's Chapter 11 Cases (collectively, the "Chapter 11 Cases") were jointly administered under the caption *In re Arch Coal, Inc., et al.* Case No. 16-40120 (lead case). During the bankruptcy proceedings, each Debtor operated its business as a "debtor in possession" under the jurisdiction of the Court and in accordance with the applicable provisions of the Bankruptcy Code and the orders of the Court.

For periods subsequent to filing the Bankruptcy Petitions, the Company applied the FASB Accounting Standards Codification ("ASC") 852, "Reorganizations", in preparing its consolidated financial statements. ASC 852 requires that financial statements distinguish transactions and events that are directly associated with the reorganization from the ongoing operations of the business. Accordingly, certain revenues, expenses, realized gains and losses and provisions for losses that are realized or incurred in the bankruptcy proceedings have been recorded in a reorganization line item on the Consolidated Statement of Operations. In addition, the pre-petition obligations that may be impacted by the bankruptcy reorganization process were classified on the balance sheet as liabilities subject to compromise.

On September 13, 2016, the Bankruptcy Court entered an order, Docket No. 1324, confirming the Debtors' Fourth Amended Joint Plan of Reorganization under Chapter 11 of the Bankruptcy Code dated as of September 11, 2016 (the "Plan"), which order was amended on September 15, 2016, Docket No. 1334.

On October 5, 2016, Arch Coal satisfied the closing conditions contemplated by the Plan, which became effective on that date (the "Effective Date").

On the Plan Effective Date, the Company applied fresh start accounting which required the Company to allocate its reorganization value to the fair value of assets and liabilities in conformity with the guidance for the acquisition method of accounting for business combinations. In addition to fresh start accounting, the Company's consolidated financial statements reflect all impacts of the transactions contemplated by the Plan. Under the provisions of fresh start accounting, a new entity has been created for financial reporting purposes. The Company selected an accounting convenience date of October 1, 2016 for purposes of applying fresh start accounting as the activity between the convenience date and the Effective Date does not result in a material difference in the results. References to "Successor" in the financial statements and accompanying footnotes are in reference to reporting dates on or after October 2, 2016; references to "Predecessor" in the financial statements and accompanying footnotes are in reference to reporting dates through October 1, 2016 which includes the impact of the Plan provisions and the application of fresh start accounting. As such, the Company's financial statements for the Successor will not be comparable in many respects to its financial statements for periods prior to the adoption of fresh start accounting and prior to the accounting for the effects of the Plan.

The following is a summary of certain provisions of the Plan, as confirmed by the Bankruptcy Court pursuant to the Confirmation Order, and is not intended to be a complete description of the Plan.

# **Treatment of Claims**

The Plan contemplates that:

- Holders of allowed administrative expense claims, priority claims (other than administrative expense claims and priority tax claims) and secured claims (other than claims arising under priority claims, the prepetition first lien credit facility and prepetition second lien notes) will be paid in full.
- Holders of allowed claims arising under the Debtors' prepetition first lien credit facility ("First Lien Credit Facility") will receive their pro rata distribution of (i) total cash payments equal to the greater of (A) \$144.8 million less the amount of the adequate protection payments and (B) \$30 million; (ii) \$326.5 million in principal amount of New First Lien Debt Facility; and (iii) 94% of the common stock of Reorganized Arch Coal (the "New Common Stock"), subject to dilution on account of (a) any Class A Common Stock (as defined below) issued upon exercise of the warrants (the "New Warrants") issued pursuant to the Plan to purchase up to 12% of the fully diluted Class A Common Stock as of the Effective Date and exercisable at any time for a period of 7 years from the Effective Date at a strike price calculated based on a total equity capitalization of \$1.425 billion (\$57 per share) and (b) the issuance of New Common

Stock in an amount of up to 10% of the New Common Stock, on a fully diluted basis, pursuant to a management incentive plan (the "Management Incentive Plan").

- Holders of allowed claims on account of prepetition second lien or unsecured notes (the "Prepetition Notes") will receive their pro rata distribution of (i) \$22.636 million in cash, (ii) at such holder's election, either (A) such holder's pro rata share of the New Warrants or (B) such holder's pro rata share of \$25 million in cash and (iii) 6% of the New Common Stock (subject to dilution on account of any exercise of the New Warrants and pursuant to the Management Incentive Plan).
- Holders of allowed general unsecured claims against Debtors (other than claims on account of the First Lien Credit Facility or Prepetition Notes) will receive their pro rata distribution of \$7.364 million cash, less fees and expenses incurred by any professionals retained by a claims oversight committee up to \$200,000.
- The Reorganized Debtors will waive and release any claims or causes of action that they have, had, or may have that are based on sections 502(d), 544, 545, 547, 548, 549, 550, 551, 553(b) and 724(a) of the Bankruptcy Code and analogous non-bankruptcy law for all purposes against (i) prepetition trade creditors and (ii) officers, directors, employees or representatives of the Debtors or the Reorganized Debtors and all agents and representatives of all of the foregoing. However, the Reorganized Debtors will retain the right to assert any said claims as defenses or counterclaims in any cause of action brought by any creditor.

# **Warrant Agreement**

On the Effective Date, the Company entered into a warrant agreement (the "Warrant Agreement") with American Stock Transfer & Trust Company, LLC as warrant agent and, pursuant to the terms of the Plan, issued warrants ("Warrants") to purchase up to an aggregate of 1,914,856 shares of Class A Common Stock, par value \$0.01 per share, of Arch Coal (the "Class A Common Stock") to holders of claims arising under the Cancelled Notes (as defined below). Each Warrant expires on October 5, 2023, and is initially exercisable for one share of Class A Common Stock at an initial exercise price of \$57.00 per share. The Warrants are exercisable by a holder paying the exercise price in cash or on a cashless basis, at the election of the holder. The Warrants contain anti-dilution adjustments for stock splits, reverse stock splits, stock dividends, dividends and distributions of cash, other securities or other property, spin-offs and tender and exchange offers by Arch Coal or its subsidiaries to purchase Class A Common Stock at above-market prices.

If, in connection with a merger, recapitalization, business combination, transfer to a third party of substantially all of Arch Coal's consolidated assets or other transaction that results in a change to the Class A Common Stock (each, a "Transaction"), (i) the Transaction is consummated prior to the fifth anniversary of the Effective Date and the Transaction consideration to holders of Class A Common Stock is 90% or more listed common stock or common stock of a company that provides publicly available financial reporting, and holds management calls regarding the same, no less than quarterly ("Reporting Stock") or (ii) regardless of the consideration, the Transaction is consummated on or after the fifth anniversary of the Effective Date, the Warrants will be assumed by the surviving company and will become exercisable for the consideration that the holders of Class A Common Stock receive in such Transaction; provided that if the consideration such holders receive consists solely of cash, then upon the consummation of such Transaction, Arch Coal will pay for each Warrant an amount of cash equal to the greater of (i) (x) the amount of cash payable with respect to the number of shares of Class A Common Stock underlying the Warrant minus (y) the exercise price per share then in effect multiplied by the number of shares of Class A Common Stock underlying the Warrant and (ii) \$0.

If a Transaction is consummated prior to the fifth anniversary of the Effective Date in which the Transaction consideration is less than 90% Reporting Stock, a portion of the Warrants corresponding to the portion of the Transaction consideration that is Reporting Stock will be assumed by the surviving company and will become exercisable for the Reporting Stock consideration that the holders of Class A Common Stock receive in such Transaction, and the portion of the Warrants corresponding to the portion of the Transaction consideration that is not Reporting Stock will, at the option of each holder, (i) be assumed by the surviving company and will become exercisable for the consideration that the holders of Class A Common Stock receive in such Transaction or (ii) be redeemed by Arch Coal for cash in an amount equal to the Black Scholes Payment (as defined in the Warrant Agreement).

# **Termination of Material Definitive Agreements**

On the Effective Date, by operation of the Plan, all outstanding obligations under the following notes issued by Arch Coal and guaranteed by certain subsidiary guarantors, (collectively, the "Cancelled Notes") were cancelled and the indentures governing such obligations were cancelled except as necessary to (a) enforce the rights, claims and interests of the applicable

trustee vis-a-vis any parties other than the Debtors, (b) allow each trustee to receive distributions under the Plan and to distribute them to the holders of the Cancelled Notes in accordance with the terms of the applicable indenture, (c) preserve any rights of the applicable trustee to compensation, reimbursement and indemnification under each of the applicable indentures solely as against any money or property distributable to holders of Cancelled Notes, (iv) permit each of the trustees to enforce any obligation owed to them under the Plan and (v) permit each of the trustees to appear in the Chapter 11 cases or in any proceeding in the Bankruptcy Court or any other court:

- 7.000% Senior Notes due 2019, issued pursuant to an indenture dated as of June 14, 2011, by and among Arch Coal, as issuer, UMB Bank National Association, as trustee, and the guarantors named therein, as amended, supplemented or revised thereafter;
- 7.250% Senior Notes due 2020, issued pursuant to an indenture dated as of August 9, 2010, by and among Arch Coal, as issuer, U.S. Bank National Association, as trustee, and the guarantors named therein, as amended, supplemented or revised thereafter;
- 7.250% Senior Notes due 2021, issued pursuant to an indenture dated as of June 14, 2011, by and among Arch Coal, as issuer, UMB Bank National Association, as trustee, and the guarantors named therein, as amended, supplemented or revised thereafter;
- 9.875% Senior Notes due 2019, issued pursuant to an indenture dated as of November 21, 2012, by and among Arch Coal, as issuer, UMB Bank National Association, as trustee, and the guarantors named therein, as amended, supplemented or revised thereafter; and
- 8.000% Second Lien notes due 2019, issued pursuant to an indenture dated as of December 17, 2013, by and among Arch Coal, as issuer,
   Wilmington Savings Fund Society, as trustee and collateral agent as successor to UMB Bank National Association, and the guarantors named therein, as amended, supplemented or revised thereafter.

On the Effective Date, by operation of the Plan, all outstanding obligations under the following credit agreement (the "Prepetition Credit Agreement") entered into by Arch Coal and guaranteed by certain of Arch Coal's subsidiaries and the related collateral, guaranty and other definitive agreements relating to the Prepetition Credit Agreement were cancelled and the Prepetition Credit Agreement was cancelled except as necessary to (i) enforce the rights, claims and interests of the Prepetition Agent (as defined below) and any predecessor thereof vis-a-vis the Lenders and any parties other than the Debtors, (ii) to allow the Prepetition Agent to receive distributions under the Plan and to distribute them to the lenders under the Prepetition Credit Agreement and (iii) preserve any rights of the Prepetition Agent and any predecessor thereof as against any money or property distributable to holders of claims arising out of the Prepetition Credit Agreement or any related transaction documents, including any priority in respect of payment and the right to exercise any charging lien:

• Amended and Restated Credit Agreement, dated as of June 14, 2011 (as amended by the First Amendment, dated as of May 16, 2012, the Second Amendment, dated as of November 20, 2012, the Third Amendment, dated as of November 21, 2012 and the Fourth Amendment, dated as of December 17, 2013), among Arch Coal, Inc., as borrower, the lenders from time to time party thereto, Wilmington Trust, National Association, in its capacities as term loan facility administrative agent (as successor to Bank of America, N.A. in such capacity) and collateral agent (as successor to PNC Bank, National Association in such capacity) (in such capacities, the "Prepetition Agent")

On the Effective Date, all outstanding obligations under the following credit agreement (the "DIP Credit Agreement") other than contingent and/or unliquidated obligations were paid in cash in full, all commitments under the DIP Credit Agreement and the related transaction documents referred to therein as the "Loan Documents" were terminated, all liens on property of the Debtors arising out of or related to the DIP Facility terminated and the Loan Documents were cancelled except with respect to (a) contingent and and/or unliquidated obligations under the Loan Documents which survive the Effective Date and continue to be governed by the Loan Documents and (b) the relationships among the DIP Agent (as defined below) and the lenders under the DIP Credit Agreement, as applicable, including but not limited to, those provisions relating to the rights of the DIP Agent and the lenders to expense reimbursement, indemnification and other similar amounts, certain reinstatement obligations set forth in the DIP Credit Agreement and any provisions that may survive termination or maturity of the credit facility governed by the DIP Credit Agreement in accordance with the terms thereof:

• Superpriority Secured Debtor-In-Possession Credit Agreement, dated as of January 21, 2016 (as amended by the Waiver and Consent and Amendment No. 1, dated as of March 4, 2016, Amendment No. 2, dated as of March 28, 2016, Amendment No. 3, dated as of April 26, 2016, Amendment No. 4, dated as of June 10, 2016, Amendment No. 5, dated as of June 23, 2016, Amendment No. 6, dated as of July 20, 2016, and Amendment No. 7, dated as of September

28, 2016) among Arch Coal, Inc., as borrower, certain subsidiaries of Arch Coal, Inc., as guarantors, the lenders from time to time party there and Wilmington Trust, National Association, in its capacity as administrative agent and as collateral agent (in such capacities, the "DIP Agent").

# **Equity Securities**

Under the Plan, 24,589,834 shares of Class A Common Stock and 410,166 shares of Class B Common Stock, par value \$.01 per share, ("Class B Common Stock" and together with Class A Common Stock, "Common Stock") were distributed to the secured lenders and to certain holders of general unsecured claims under the Plan on the Effective Date. In addition, on the Effective Date, Arch Coal issued Warrants to purchase up to an aggregate of 1,914,856 shares of Class A Common Stock. Arch Coal relied, based on the confirmation order it received from the Bankruptcy Court, on Section 1145(a)(1) of the U.S. Bankruptcy Code to exempt from the registration requirements of the Securities Act of 1933, as amended (i) the offer and sale of Common Stock to the secured lenders and to the general unsecured creditors, (ii) the offer and sale of the Warrants to the holders of claims arising under the Cancelled Notes and (iii) the offer and sale of the Class A Common Stock issuable upon exercise of the Warrants. Section 1145(a)(1) of the Bankruptcy Code exempts the offer and sale of securities under a plan of reorganization from registration under Section 5 of the Securities Act and state laws if three principal requirements are satisfied:

- the securities must be offered and sold under a plan of reorganization and must be securities of the debtor, of an affiliate participating in a joint plan of reorganization with the debtor or of a successor to the debtor under the plan of reorganization;
- the recipients of the securities must hold claims against or interests in the debtor; and
- the securities must be issued in exchange, or principally in exchange, for the recipient's claim against or interest in the debtor.

#### **Reorganization Value**

Fresh start accounting provides, among other things, for a determination of the value to be assigned to the equity of the emerging company as of a date selected for financial reporting purposes. In conjunction with the bankruptcy proceedings, a third party financial advisor provided an enterprise value of the Company of approximately \$650 million to \$950 million. The final equity value of \$687.5 million was based upon the approximate high end of the enterprise value established by the third party valuation plus excess cash of \$64 million less the fair value of debt related to the New First Lien Debt Facility of \$326.5 million. The high end of the enterprise value assumed a minimum cash balance at emergence of \$250 million.

The enterprise value of the Company was estimated using various valuation methods including: (i) comparable public company analysis, (ii) discounted cash flow analysis ("DCF") and (iii) sum-of-the-parts analysis. The comparable public company analysis is based on the enterprise value of selected publicly traded companies that have operating and financial characteristics comparable in certain respects to the Company, for example, operational requirements and risk and profitability characteristics. Selected companies are comprised of coal mining companies with primary operations in the United States. Under this methodology, certain financial multiples and ratios that measure financial performance and value are calculated for each selected company and then applied to the Company's financials to imply an enterprise value for the Company.

The DCF analysis is a forward-looking enterprise valuation methodology that estimates the value of an assets or business by calculating the present value of expected future cash flows by that asset or business. The basis of the DCF analysis was the Company's prepared projections which included a variety of estimates and assumptions, such as pricing and demand for coal. The Company's pricing was based on its view of the market taking into account third party forward pricing curves adjusted for the quality of products sold by the Company. While the Company considers such estimates and assumptions reasonable, they are inherently subject to significant business, economic and competitive uncertainties, many of which are beyond the Company's control and, therefore, may not be realized. Changes in these estimates and assumptions may have a significant effect on the determination of the Company's enterprise value. The assumptions used in the calculations for the DCF analysis included projected revenue, cost and cash flows for the years ending December 31, 2016 through each respective mine life and represented the Company's best estimates at the time the analysis was prepared. The DCF analysis was completed using discount rates at a range of estimated weighted average costs of capital ranging from 13.25% to 15.25%. The DCF analysis involves complex considerations and judgments concerning appropriate discount rates. Due to the unobservable inputs to the valuation, the fair value would be considered Level 3 in the fair value hierarchy.

The sum-of-the-parts analysis is a more detailed market multiples approach the values each part of a company's business separately based upon the enterprise values of selected publicly traded companies that have operating and financial characteristics comparable in certain respects to each part of the reorganized Company. Under this methodology, certain financial multiples and ratios that measure financial performance and value are calculated for each selected company and then applied to the relevant segment of the Company's financials to imply an enterprise value for the Company.

# **Accounting Impact of Emergence**

Upon emergence in accordance with ASC 852, the Company applied fresh start accounting to its consolidated financial statements as of October 1, 2016 because (i) the reorganization value of the assets of the emerging entity immediately before the date of confirmation was less than the total of all postpetition liabilities and allowed claims and (ii) the holders of the existing voting shares immediately before confirmation received less than 50 percent of the voting shares of the emerging entity. Upon adoption of fresh start accounting, the Company became a new entity for financial reporting purposes reflecting the Successor capital structure. As such, a new accounting basis in the identifiable assets and liabilities assumed was established with no retained earnings or accumulated other comprehensive income (loss) ("OCI").

The following balance sheet illustrates the impacts of the implementation of the Plan and the application of fresh start accounting, which results in the opening balance sheet of the Successor company.

As of October 1, 2016 (In thousands)	Pr	edecessor (a)	Effe	ct of Plan (b)		Fresh Start ljustments (c)		Successor
Assets								
Current assets								
Cash and cash equivalents	\$	400,205	\$	(199,718)	(d) \$	_	\$	200,48
Short term investments		111,451		_		_		111,45
Restricted cash		81,563		_		_		81,56
Trade accounts receivable		165,522		_		_		165,52
Other receivables		17,227		_		779	(j)	18,00
Inventories		159,410		_		(21,078)	(k)	138,33
Prepaid royalties		4,805		_		_		4,8
Deferred income taxes		_		_		_		-
Coal derivative assets		2,180		_		_		2,18
Other current assets		36,960		6,367		53,851	(l)	97,1
Total current assets	-	979,323		(193,351)		33,552		819,5
Property, plant and equipment, net		3,434,941		_		(2,363,829)	(m)	1,071,1
Other assets								
Prepaid royalties		20,997		_		(20,997)	(n)	
Equity investments		164,232		_		(61,606)	(0)	102,6
Other noncurrent assets		58,569		34,495	(e)	37,503	(p)	130,5
Total other assets		243,798		34,495	(-)	(45,100)	47	233,19
Total assets	\$	4,658,062	\$	(158,856)	\$	(2,375,377)	\$	2,123,8
Liabilities and Stockholders' Equity (Deficit)  Liabilities not subject to compromise								
Accounts payable	\$	74,595	\$	_	\$	(250)	<b>e</b>	74,3
Accrued expenses and other current liabilities	Φ	225,739	Ψ	(36,331)		26,644	(q) \$	216,0
Current maturities of debt		3,397		3,265	(f)	20,044	(r)	6,6
Total current liabilities	<u></u>	303,731		(33,066)	(g)	26,394		297,0
Long-term debt		30,037		323,235	( )	20,334		353,2
Asset retirement obligations		394,699		323,233	(g)	(60,570)		334,1
Accrued pension benefits		23,716				24,565	(s)	48,2
Accrued other postretirement benefits		87,123		_		24,836	(t)	111,9
Accrued workers' compensation		119,828		_			(t)	
-		119,020		_		74,520	(u)	194,3
Deferred income taxes		06 410		_		000		07.2
Other noncurrent liabilities	<u> </u>	96,410	<u> </u>	200.100		888	(v)	97,2
Total liabilities not subject to compromise		1,055,544		290,169		90,633		1,436,3
iabilities subject to compromise		5,278,612		(5,278,612)	(h)			
Total liabilities		6,334,156		(4,988,443)		90,633		1,436,3
		. ,		· / -/		,		,,-
tockholders' equity (deficit)				(F. 1				
Common stock, predecessor		2,145		(2,145)	(i)	_		
Common stock, successor		_		250	(b)	_		2
Paid-in capital, predecessor		3,056,307		(3,056,307)	(i)	_		
Paid-in capital, successor		<u> </u>		687,233	(b)	_		687,2
Treasury stock, at cost		(53,863)		53,863	(i)	_		
Accumulated earnings (deficit)		(4,678,977)		7,146,693	(i)	(2,467,716)		
Accumulated other comprehensive income (loss)		(1,706)		_		1,706		
Total stockholders' equity (deficit)		(1,676,094)		4,829,587		(2,466,010)		687,4
Total liabilities and stockholders' equity (deficit)	\$	4,658,062	\$	(158,856)	\$	(2,375,377)	\$	2,123,8

- (a) Represents the Predecessor consolidated balance sheet as of October 1, 2016.
- (b) Represents amounts recorded for the implementation of the Plan on the Effective Date. This includes the settlement of liabilities subject to compromise through a combination of cash payments, the issuance of new common stock and warrants and the issuance of new debt. The following is the calculation of the total pre-tax gain on the settlement of the liabilities subject to compromise:

	I	n thousands
Liabilities subject to compromise	\$	5,278,612
Less amounts issued to settle claims:		
Common stock (at par) Successor		(250)
Warrants Successor		(14,822)
Paid-in capital Successor		(672,411)
Issuance of Term Loan Successor		(326,500)
Cash payment to settle claims and professional fees		(122,525)
Total pre-tax gain on plan effects	\$	4,142,104

- (c) Represents the fresh start accounting adjustments required to record the assets and liabilities of the Company at fair value.
- (d) The following table reflects the use of cash at emergence:

	In t	housands
Payment to secured lenders	\$	43,496
Payments to unsecured creditors		42,399
Final adequate protection payment		36,331
Collateral requirements		31,665
Professional fees		31,630
Other		14,197
Total cash outflow at emergence	\$	199,718

- (e) Represents amounts paid for required collateral deposits.
- (f) Represents the final adequate protection payments made to the secured lenders.
- (g) Represents the fair value of the \$326.5 million new term loan of which \$3.3 million is shown within current maturities of debt.
- (h) Liabilities subject to compromise include unsecured or under-secured liabilities incurred prior to the Chapter 11 filing; and consists of the following:

Previously Reported Balance Sheet Line	I	n thousands
Debt	\$	5,026,806
Accrued expenses and other current liabilities		136,295
Accounts payable		106,297
Other noncurrent liabilities		9,214
Total liabilities subject to compromise	\$	5,278,612

(i) Reflects the impacts of the reorganization adjustments:

	In thousands
Total pre-tax gain on settlement of claims	\$ 4,142,104
Cancellation of predecessor common stock	2,145
Cancellation of predecessor paid-in capital	3,056,307
Cancellation of predecessor treasury stock	(53,863)
Net impact on accumulated earnings (deficit)	\$ 7,146,693

- (j) Represents adjustments to record other receivables at fair value which includes an \$0.8 million short-term receivable related to insurance coverage for self-insured workers' compensation obligations.
- (k) Represents the following fair value adjustments: a \$7.3 million increase related to coal inventory which was fair valued at estimated selling prices less the sum of selling costs, shipping costs and a reasonable profit allowance for the selling effort offset by a \$28.4 million reduction in critical spare parts inventory. During fresh start accounting, the Company changed its accounting policy with respect to critical spare parts with long lead times; previously these items were valued within inventory, but prospectively, these items will be capitalized within property, plant and equipment when purchased and depreciated over the life of the related equipment.
- (l) Represents the short-term portion of above market coal sales contracts of \$71.1 million offset by \$11.3 million in reductions related to prepaid balances. The fair value of sales contracts was estimated using a discounted cash flow model and will be amortized into earnings as the coal is shipped throughout the term of the associated contracts.
- (m) Represents a \$2.4 billion reduction in property, plant and equipment to estimated fair value as discussed below:

		Fresh Start	
	Predecessor	Adjustments	Successor
(in thousands)			
Net Coal Properties	\$ 2,358,779 \$	(1,971,314) \$	387,465
Net Plant & Equipment	812,888	(405,259)	407,629
Net Deferred Charges	263,274	12,744	276,018
	\$ 3,434,941 \$	(2,363,829) \$	1,071,112

The fair value of coal properties was established at \$387.5 million utilizing a discounted cash flow model and the market approach. The market approach was used to provide a starting value of the coal mineral reserves without consideration for economic obsolescence. The DCF model was based on assumptions market participants would use in the pricing of these assets as well as projections of revenues and expenditures that would be incurred to mine or maintain these coal reserves through the life of mine. The basis of the DCF analysis was the Company's prepared projections which included a variety of estimates and assumptions, such as pricing and demand for coal. The Company's pricing was based on its view of the market taking into account third party forward pricing curves adjusted for the quality of products sold by the Company.

The fair value of plant and equipment was set at \$407.6 million utilizing both market and cost approaches. The market approach was used to estimate the value of assets where detailed information for the asset was available and an active market was identified with a sufficient number of sales of comparable property that could be independently verified through reliable sources. The cost approach was utilized where there were limitations in the secondary equipment market to derive values from. The first step in the cost approach is the estimation of the cost required to replace the asset via construction or purchasing a new asset with similar utility adjusting for depreciation due to physical deterioration, functional obsolescence due to technology changes and economic obsolescence due to external factors such as regulatory changes. Useful lives were assigned to all assets based on remaining future economic benefit of each asset.

The fair value of deferred charges represents the corresponding asset related to the asset retirement obligation discussed in item (q) below.

- (n) Represents a fair value adjustment to a long-term prepaid royalty balance that the Company has concluded should not be assigned value based on market conditions and after considering economic obsolescence.
- (o) Represents a fair value adjustment to the Company's equity investments in Knight Hawk Holdings, LLC, a coal producer in the Illinois Basin; and Dominion Terminal Associates which operates a ground storage-to-vessel coal trans-loading facility in Newport News, Virginia. Equity investments were fair valued in a manner similar to the Company's wholly-owned subsidiaries using a discounted cash flow model and comparable company approach. The discount rate selected was 14% and due to the unobservable nature of the inputs, the fair values are considered Level 3 in the fair value hierarchy.
- (p) Represents the long-term portion of above market coal sales contracts of \$26.0 million and \$18.6 million related to a long-term insurance receivable related to insurance coverage for self-insured workers' compensation obligations partially offset by \$13.2 million in reductions related to prepaid balances. The fair value of sales contracts was estimated using a discounted cash flow model and will be amortized into earnings as the coal is shipped throughout the term of the associated contracts.
- (q) Represents a fair value adjustment to miscellaneous accounts payable.
- (r) Represents fair value adjustments for the following: a \$27.8 million increase related to the short-term portion of below market sales contracts offset by fair value adjustments to establish the current portion of pension, postretirement and workers' compensation liabilities. The fair value of sales contracts was estimated using a discounted cash flow model and will be amortized into earnings as the coal is shipped throughout the term of the associated contracts.
- (s) Represents the fair value adjustment related to the Company's asset retirement obligations which was calculated using discounted cash flow models based on current mine plans using the guidance provided within Accounting Standard Codification 410-20, "Asset Retirement Obligations." The discount rates ranged from 7.06% to 9.08%.
- (t) Pension and postretirement benefits were fair valued based on plan assets and employee benefit obligations at October 1, 2016. The benefit obligations were computed using the applicable October 1, 2016 discount rates. In conjunction with fresh start accounting, the Company updated its mortality rate table assumptions and corridor assumption.
- (u) Represents fair value adjustments for workers' compensation benefits, including occupational disease benefits, that were actuarially determined using the guidance provided within Accounting Standard Codification 712, "Non-retirement Post-employment Benefits." Upon emergence, the Company's accounting policy is to actuarially calculate this liability. Prior to emergence, the Company had accounted for its liability based on outstanding reserves calculated per third party administrators.
- (v) Represents the following fair value adjustments: \$3.9 million increase related to the long-term portion of below market sales contracts partially offset by \$3.1 million reduction in miscellaneous noncurrent liabilities. The fair value of sales contracts was estimated using a discounted cash flow model and will be amortized into earnings as the coal is shipped throughout the term of the associated contracts.

### Reorganization Items, Net

In accordance with ASC 852, the statement of operations shall portray the results of operations of the reporting entity while it is in Chapter 11. Revenues, expenses (including professional fees), realized gains and losses, and provisions for losses resulting from reorganization and restructuring of the business shall be reported separately as reorganization items.

The Company's reorganization items, net for the respective periods are as follows:

		Succ	essor		Predecessor				
	Year Decemb	October 2 thro December 31, 2			uary 1 through ctober 1, 2016		ar Ended iber 31, 2015		
(In thousands)									
Gain on settlement of claims (per above)	\$	_	\$	_	\$	4,142,104	\$	_	
Fresh start adjustments, net (per above)		_		_		(2,466,010)		_	
Professional fees		(2,398)	(7	759)		(46,053)		_	
	\$	(2,398)	\$ (7	759)	\$	1,630,041	\$	_	

Professional fees directly related to the reorganization include fees associated with advisors to the Company, certain secured creditors and the Creditors' Committee. During the Successor period ended December 31, 2017, the Company continued to incur costs related to professional fees that are directly attributable to the reorganization.

### **Contractual Interest Expense During Bankruptcy**

Upon the filing of bankruptcy, the Company discontinued recording interest expense on unsecured debt that was classified as a liability subject to compromise. Actual interest expense recorded on the Predecessor debt subsequent to the Petition Date was \$135.9 million for the period January 1 through October 1, 2016; contractual interest during this time was \$300.9 million.

## 4. Accumulated Other Comprehensive Income (Loss)

The following items are included in accumulated other comprehensive income (loss):

		I	Pension,				
		Post	tretirement				Accumulated
	and Other Post-						Other
	Derivative	Em	ployment	Α	wailable-for-		Comprehensive
<u>-</u>	Instruments	I	Benefits	Sale Securities			Income (Loss)
	(In thousands)						
Predecessor Company							
January 1, 2016	325	\$	(721)	\$	(1,419)	\$	(1,815)
Unrealized gains (losses)	(138)		_		701		563
Amounts reclassified from accumulated other comprehensive income							
(loss)	(316)		(1,363)		1,225		(454)
Fresh start accounting adjustment	129		2,084		(507)		1,706
October 1, 2016	_		_		_		
Successor Company							
Unrealized gains (losses)	_		24,067		387		24,454
Amounts reclassified from accumulated other comprehensive income							
(loss)							_
December 31, 2016	\$ —	\$	24,067	\$	387	\$	24,454
Unrealized gains (losses)	497		(3,589)		_		(3,092)
Amounts reclassified from accumulated other comprehensive income							
(loss)	150		(758)		(387)		(995)
December 31, 2017	\$ 647	\$	19,720	\$		\$	20,367

The unrealized gain in the successor period ended December 31, 2016 is the result of changes in the discount rates used to calculate our pension, postretirement health and occupational disease obligations.

The following amounts were reclassified out of accumulated other comprehensive income (loss) during the respective periods:

Details about accumulated other comprehensive income components	Successor				P	redecessor	Line Item in the Consolidated Statement of Operations
	Dece	r Ended mber 31, 2017		October 2 through ecember 31, 2016		January 1 ough October 1, 2016	
(in thousands)							
Derivative instruments							
Coal hedges	\$	_	\$	_	\$	397	Revenues
Interest rate hedges		(150)				_	Interest expense
		_		_		(81)	Provision for (benefit from) income taxes
	\$	(150)	\$	_	\$	316	Net of tax
Pension, postretirement and other post- employment benefits							
Amortization of prior service credits <sup>1</sup>	\$	_	\$	_	\$	7,854	
Amortization of net actuarial gains (losses) <sup>1</sup>		_		_		(6,010)	
Curtailments		(773)		_		_	
Settlements		1,531		_		_	
		758		_		1,844	Total before tax
		_		_		(481)	Provision for (benefit from) income taxes
	\$	758	\$	_	\$	1,363	Net of tax
Available-for-sale securities <sup>2</sup>	\$	387	\$	_	\$	(2,263)	Interest and investment income
				_		1,038	Provision for (benefit from) income taxes
	\$	387	\$		\$	(1,225)	Net of tax
$^{\mbox{\tiny 1}}$ Production-related benefits and workers' compensation	ation cost	s are include	d in c	osts to produc	e coal	l	

<sup>&</sup>lt;sup>2</sup> The gains and losses on sales of available-for-sale-securities are determined on a specific identification basis.

#### 5. Divestitures

On September 14, 2017, the Company closed on its' definitive agreement to sell Lone Mountain Processing LLC, an operating mine complex within the Company's metallurgical coal segment, and two idled mining companies, Cumberland River Coal LLC and Powell Mountain Energy LLC to Revelation Energy LLC. The Company received \$8.3 million of proceeds offset by \$1.4 million in disbursements related to landholder consent fees and professional fees; and recorded a gain of \$21.3 million which is reflected as a separate line, "Gain on sale of Lone Mountain Processing, Inc.," within the Consolidated Statement of Operations. The gain included a \$4.7 million curtailment gain related to black lung liabilities accrued for active employees at these operations.

### 6. Impairment Charges and Mine Closure Costs

The following table summarizes the amounts reflected on the line "Asset impairment and mine closure costs" in the consolidated statements of operations:

	Succ	essor		Predecessor					
Description	d December 2017		ctober 2 through cember 31, 2016	Janu Oct	Year Ended December 31, 2015				
(In thousands)									
Coal lands and mineral rights	\$ _	\$	_	\$	74,144	\$	2,210,488		
Plant and equipment	_		_		_		199,107		
Deferred development	_		_		_		159,474		
Prepaid royalties	_		_		3,406		41,990		
Equity investments	_		_		40,920		21,325		
Inventories	_		_		_		66		
Other	_		_		10,797		(4,147)		
Total	\$ 	\$	_	\$	129,267	\$	2,628,303		

### January 1 Through October 1, 2016 Impairment Charges

During the period January 1 through October 1, 2016, the Company recorded the following to "Asset impairment and mine closure costs" in the Consolidated Statements of Operations: \$74.1 million recorded in the first quarter related to the impairment of coal reserves and surface land in Kentucky that are being leased to a mining company that idled its mining operations; \$3.4 million recorded in the first quarter related to the impairment on the portion of an advance royalty balance on a reserve base mined at the Company's Mountain Laurel operation that will not be recouped; \$2.9 million recorded in the first quarter related to an other-than-temporary-impairment charge on an available-for-sale security; a \$38.0 million impairment recorded in the second quarter related to the Company's equity investment in a brownfield bulk commodity terminal on the Columbia River in Longview, Washington as the Company relinquished its ownership rights in exchange for future throughput rights; \$7.2 million of severance expense related to headcount reductions during the first half of the year; a \$3.6 million curtailment charge related to the Company's pension, postretirement health and black lung actuarial liabilities due to headcount reductions in the first half of the year.

### 2015 Impairment Charges

In 2015, as a result of the continued deterioration in thermal and metallurgical coal markets and projections for a muted pricing recovery, certain of the Company's mine complexes have incurred and are expected to continue to incur operating losses. The Company determined that the further weakening of the pricing environment in the last half of the year and the projected operating losses represented indicators of impairment with respect to certain of its long-lived assets or assets groups. Using current pricing expectations which reflected marketplace participant assumptions, life of mine cash flows were used to determine if the undiscounted cash flows exceeded the current asset values for certain operating complexes in the Company's Appalachia segment. For multiple operating complexes, the undiscounted cash flows did not exceed the carrying value of the long-lived assets. Discounted cash flows were utilized to reduce the carrying value of those assets to fair value. The discount rate used reflected the then current financial difficulties present in the commodities sector in general and coal mining specifically; the perceived risk of financing coal mining in light of industry defaults; and the lack of an active market for buying or selling coal mining assets. Additionally, the Company determined that the then current market conditions represented an indicator of impairment for certain undeveloped coal properties that were acquired in times of significantly

higher coal prices. The then current prices and the significant capital outlay that would have been required to develop these reserves indicated that the carrying value was not recoverable. As a result the Company recorded a \$2.6 billion asset impairment charge in the last two quarters of 2015 of which \$2.1 billion was recorded during the third quarter and the remaining \$0.5 billion was recorded in the fourth quarter. Of the total charge. \$2.2 billion was recorded to the Company's Appalachia segment, with the remaining \$0.4 billion recorded to the Company's Other operating segment. There is no fair value remaining related to the impaired assets.

During the second quarter of 2015, the Company recorded \$19.1 million to "Asset impairment and mine closure costs" in the Consolidated Statements of Operations. An impairment charge of \$12.2 million related to the portion of an advance royalty balance on a reserve base mined at the Company's Mountain Laurel, Spruce and Briar Branch operations that was determined would not be recouped based on estimates of sales volume and pricing through the March 2017 recoupment period. Additionally, the Company recorded a \$5.6 million impairment charge related to the closure of a higher-cost mining complex serving the metallurgical coal markets.

### 7. Losses from disposed operations resulting from Patriot Coal bankruptcy

On December 31, 2005, Arch entered into a purchase and sale agreement with Magnum to sell certain operations. On July 23, 2008, Patriot acquired Magnum. On May 12, 2015, Patriot and certain of its wholly owned subsidiaries ("Debtors"), including Magnum, filed voluntary petitions for reorganization under Chapter 11 of the U.S. Code in the U.S. Bankruptcy Court for the Eastern District of Virginia. Subsequently, on October 28, 2015, Patriot's Plan of Reorganization was approved, including an authorization to reject their collective bargaining agreements and modify certain union-related retiree benefits. As a result of the Plan of Reorganization, the Company became statutorily responsible for retiree medical benefits pursuant to Section 9711 of the Coal Industry Retiree Health Benefit Act of 1992 for certain retirees of Magnum who retired prior to October 1, 1994. In addition, the Company had provided surety bonds to Patriot related to permits that were sold to an affiliate of Virginia Conservation Legacy Fund, Inc. ("VCLF"). The Company recognized \$116.3 million in losses in 2015 related to the previously disposed operations as a result of the Patriot Coal bankruptcy.

On November 22, 2016, Arch entered into a"Collateral Use Agreement" which caused the replacement, substitution and discharge of reclamation surety bonds related to the former Magnum properties placed by Arch in exchange for a collateral release of \$20 million held by the bonding company to VCLF.

### 8. Inventories

Inventories consist of the following:

	Decen	ıber 31, 2017	Dece	mber 31, 2016
(In thousands)				
Coal	\$	54,692	\$	37,268
Repair parts and supplies		74,268		76,194
	\$	128,960	\$	113,462

The repair parts and supplies are stated net of an allowance for slow-moving and obsolete inventories of \$0.3 million at December 31, 2017 and \$0.0 million at December 31, 2016.

### 9. Investments in Available-for-Sale Securities

The Company has invested primarily in highly liquid investment-grade corporate bonds. These investments are held in the custody of a major financial institution. These securities, along with the Company's investments in marketable equity securities, are classified as available-for-sale securities and, accordingly, the unrealized gains and losses are recorded through other comprehensive income.

The Company's investments in available-for-sale marketable securities are as follows:

	 December 31, 2017											
		Balance Sheet										
		Gross			Gross				Classific	ation	ation	
		Unrealized		Unrealized			Fair	Short-Term		O	ther	
	 Cost Basis	Gains			Losses		Value	Iı	ovestments	A	ssets	
					(In thou	sand	s)					
Available-for-sale:												
U.S. government and agency securities	\$ 64,151	\$	22	\$	(73)	\$	64,100	\$	64,100	\$	_	
Corporate notes and bonds	92,038				(292)		91,746		91,746		_	
Total Investments	\$ 156,189	\$	22	\$	(365)	\$	155,846	\$	155,846	\$		

		December 31, 2016											
										Balance	Shee	t	
				Gross		Gross				Classific	ation	<u> </u>	
				nrealized	τ	J <b>nrealized</b>		Fair	Short-Term			Other	
	Cost Basis			Gains	Losses		Value		Investments		Assets		
						(In thou	ısand	s)					
Available-for-sale:													
Corporate notes and bonds	\$	88,161	\$	_	\$	(89)	\$	88,072	\$	88,072	\$	_	
Equity securities		1,749		388		_		2,137		_		2,137	
Total Investments	\$	89,910	\$	388	\$	(89)	\$	90,209	\$	88,072	\$	2,137	

The aggregate fair value of investments with unrealized losses that had been owned for less than a year was \$132.0 million and \$47.6 million at December 31, 2017 and 2016, respectively. The aggregate fair value of investments with unrealized losses that have been owned for over a year was \$0.0 million and \$40.4 million at December 31, 2017 and 2016, respectively.

The debt securities outstanding at December 31, 2017 have maturity dates ranging from the first quarter of 2018 through the second quarter of 2019. The Company classifies its investments as current based on the nature of the investments and their availability to provide cash for use in current operations, if needed.

### 10. Equity Method Investments and Membership Interests in Joint Ventures

The Company accounts for its investments and membership interests in joint ventures under the equity method of accounting if the Company has the ability to exercise significant influence, but not control, over the entity. Equity method investments are reviewed for impairment whenever events or changes in circumstances indicate that the carrying amount of the investments may not be recoverable.

Below are the equity method investments reflected in the consolidated balance sheets:

(In thousands)		Knight Hawk DTA		ľ	Millennium Tongue River		Other		Total		
Predecessor Company											
January 1, 2015	\$	158,477	\$	13,738	\$	40,223	\$	20,740	\$ 2,664	\$	235,842
Advances to (distributions from) affiliates, net		(29,862)		3,207		7,052		913	330		(18,360)
Equity in comprehensive income (loss)		22,977		(3,706)		(9,686)		(328)	(1,278)		7,979
Impairment of equity investment		_		_		_		(21,325)	_		(21,325)
Sale of equity investment						<u> </u>			 (2,259)		(2,259)
December 31, 2015		151,592		13,239		37,589		_	(543)		201,877
Advances to (distributions from) affiliates, net		(8,374)		1,474		1,966		_	_		(4,934)
Equity in comprehensive income (loss)		9,033		(2,095)		(1,530)		_	(94)		5,314
Impairment of equity investment		_		_		(38,025)		_	_		(38,025)
Fresh start accounting adjustment		(58,251)		(4,018)					662		(61,607)
October 1, 2016		94,000		8,600					25		102,625
Successor Company											
Advances to (distributions from) affiliates, net		(9,076)		822		_		_	_		(8,254)
Equity in comprehensive income (loss)		2,569		(841)		_		_	(25)		1,703
December 31, 2016	\$	87,493	\$	8,581	\$		\$		\$ 	\$	96,074
Investments in affiliates		_		7,158		_		_	_		7,158
Advances to (distributions from) affiliates, net		(8,736)		3,014		_		_	_		(5,722)
Equity in comprehensive income (loss)		11,409		(2,812)		_		_	_		8,597
										_	
December 31, 2017	\$	90,166	\$	15,941	\$		\$		\$ 	\$	106,107

The Company holds a 49% equity interest in Knight Hawk Holdings, LLC ("Knight Hawk"), a coal producer in the Illinois Basin.

The Company holds a general partnership interest in Dominion Terminal Associates ("DTA"), which is accounted for under the equity method. In March 2017, the Company paid \$7.2 million through an auction process held by one of the existing owners, increasing its ownership in DTA from 21.875% to 35%. DTA operates a ground storage-to-vessel coal transloading facility in Newport News, Virginia for use by the partners. Under the terms of a throughput and handling agreement with DTA, each partner is charged its share of cash operating and debt-service costs in exchange for the right to use the facility's loading capacity and is required to make periodic cash advances to DTA to fund such costs.

The Company previously held a 38% ownership interest in Millennium Bulk Terminals-Longview, LLC ("Millennium"), the owner of a brownfield bulk commodity terminal on the Columbia River near Longview, Washington. Millennium continues to work on obtaining the required approvals and necessary permits to complete dredging and other upgrades to ship coal, alumina and cementitious material from the terminal. During the second quarter of 2016, the Company recorded an impairment charge of \$38.0 million representing the entire value of its equity investment as the Company relinquished its ownership rights in exchange for future throughput rights through the facility when completed.

The Company previously held a 35% membership interest in the Tongue River Holding Company, LLC ("Tongue River") joint venture. Tongue River was formed to develop and construct a railway line near Miles City, Montana and the Otter Creek reserves formerly controlled by the Company. The Company had the right, upon the receipt of permits and approval for construction or under other prescribed circumstances, to require the other investors to purchase all of the Company's units in the venture at an amount equal to the capital contributions made by the Company at that time, less any distributions received. During the third quarter of 2015, the Company recorded an impairment charge of \$21.3 million representing the entire value of the Company's investment in the project; the impairment charge is included on the line "Asset impairment and mine closure costs."

The Company is not required to make any future contingent payments related to development financing for any of its equity investees.

### 11. Sales Contracts

The sales contracts reflected in the consolidated balance sheets are as follows:

		December 31, 2017						December 31, 2016					
		Assets		Liabilities	Net Total		Assets		Liabilities		Net Total		
		(In the	usan	ds)				(In the	usano	is)			
Original fair value	\$	97,196	\$	31,742			\$	97,196	\$	31,742			
Accumulated amortization		(84,760)		(29,979)				(25,625)		(24,829)			
Total	\$	12,436	\$	1,763	\$	10,673	\$	71,571	\$	6,913	\$	64,658	
Balance Sheet classification:	_												
Other current	\$	12,432	\$	934			\$	59,702	\$	5,114			
Other noncurrent	\$	4	\$	829			\$	11,869	\$	1,799			

The Company anticipates the majority of the remaining net book value of sales contracts to be amortized in 2018 based upon expected shipments.

#### 12. Derivatives

### Interest rate risk management

The Company has entered into some interest rate swaps to reduce the variability of cash outflows associated with interest payments on its variable rate term loan. These swaps have been designated as cash flow hedges. For additional information on these arrangements, see Note 14, "Debt and Financing Arrangements" in the Consolidated Financial Statements.

### Diesel fuel price risk management

The Company is exposed to price risk with respect to diesel fuel purchased for use in its operations. The Company anticipates purchasing approximately 42 to 46 million gallons of diesel fuel for use in its operations during 2018. To protect the Company's cash flows from increases in the price of diesel fuel for its operations, the Company uses forward physical diesel purchase contracts and purchased heating oil call options. At December 31, 2017, the Company had heating oil call options for approximately 26.2 million gallons at an average strike price of \$1.84.

### Coal risk management positions

The Company may sell or purchase forward contracts, swaps and options in the over-the-counter coal market in order to manage its exposure to coal prices. The Company has exposure to the risk of fluctuating coal prices related to forecasted sales or purchases of coal or to the risk of changes in the fair value of a fixed price physical sales contract. Certain derivative contracts may be designated as hedges of these risks.

At December 31, 2017, the Company held derivatives for risk management purposes that are expected to settle in the following years:

(Tons in thousands)	2018	2019	Total
Coal sales	1,706	159	1,865
Coal purchases	747	_	747

The Company may also enter into natural gas options to protect the Company from decreases in natural gas prices, which could impact thermal coal demand. These options are not designated as hedges. Additionally, the Company may enter into nominal quantities of foreign currency options protecting for decreases in the Australian to United States dollar exchange rate, which could impact metallurgical coal demand. These options are not designated as hedges.

### Coal trading positions

The Company may sell or purchase forward contracts, swaps and options in the over-the-counter coal market for trading purposes. The Company is exposed to the risk of changes in coal prices on the value of its coal trading portfolio. The unrecognized losses of \$1.2 million in the trading portfolio are expected to be realized in 2018.

### Tabular derivatives disclosures

The Company has master netting agreements with all of its counterparties which allow for the settlement of contracts in an asset position with contracts in a liability position in the event of default or termination. Such netting arrangements reduce the Company's credit exposure related to these counterparties. For classification purposes, the Company records the net fair value of all the positions with a given counterparty as a net asset or liability in the consolidated balance sheets. The amounts shown in the table below represent the fair value position of individual contracts, and not the net position presented in the accompanying consolidated balance sheets.

The fair value and location of derivatives reflected in the accompanying consolidated balance sheets are as follows:

		Decembe	2017		December 31, 2016					
Fair Value of Derivatives		Asset		Liability					Liability	
(In thousands)	D	erivative		Derivative			Derivative Derivative			
Derivatives Designated as Hedging Instruments										
Coal	\$	942	\$	(2,146)		\$	_	\$	(15)	
Derivatives Not Designated as Hedging Instruments										
Heating oil diesel purchases		5,354		_			4,646		_	
Coal held for trading purposes, exchange traded swaps and futures		44,088		(45,221)			68,948		(68,740)	
Coal risk management		5,139		(9,892)			475		(580)	
Natural gas		27		_			86		(13)	
Total		54,608		(55,113)			74,155		(69,333)	
Total derivatives		55,550		(57,259)			74,155		(69,348)	
Effect of counterparty netting		(50,042)		50,042			(69,247)		69,247	
Net derivatives as classified in the balance sheets	\$	5,508	\$	(7,217)	\$ (1,709)	\$	4,908	\$	(101)	\$ 4,807

		Decer	December 31, 2017		mber 31, 2016
Net derivatives as reflected on the balance sheets					
Heating oil	Other current assets	\$	5,354	\$	4,646
Coal	Other current assets		154		262
	Accrued expenses and other current liabilities		(7,217)		(101)
		\$	(1,709)	\$	4,807

The Company had a current asset for the right to reclaim cash collateral of \$16.2 million and \$2.8 million at December 31, 2017 and 2016, respectively. These amounts are not included with the derivatives presented in the table above and are included in "other current assets" in the accompanying consolidated balance sheets.

The effects of derivatives on measures of financial performance are as follows:

# Derivatives used in Cash Flow Hedging Relationships (in thousands) For the noted periods,

Gain (Loss) Recognized in Other Comprehensive Income (Effective Portion)

		(Elective Foltion)						
		Suco	essor	Predecessor				
		Year Ended December 31, 2017	October 2 through December 31, 2016	January 1 through October 1, 2016	Year Ended December 31, 2015			
Coal sales	(1)	\$ (2,127)	\$ —	\$ (672)	12,816			
Coal purchases	(2)	942	_	536	(6,718)			
		\$ (1,185)	\$ —	\$ (136)	\$ 6,098			

Gains (Losses) Reclassified from Other Comprehensive Income into Income (Effective Portion)

	Suc	cessor	Predecessor			
	Year Ended December 31, 2017	October 2 through December 31, 2016	January 1 through October 1, 2016	Year Ended December 31, 2015		
Coal sales	\$ —	\$ —	\$ 1,634	\$ 18,635		
Coal purchases	_	_	(1,237)	(9,060)		
	\$ —	\$ —	\$ 397	\$ 9,575		

No ineffectiveness or amounts excluded from effectiveness testing relating to the Company's cash flow hedging relationships were recognized in the results of operations in the respective periods.

## Derivatives Not Designated as Hedging Instruments (in thousands) For the noted periods,

		Gain (Loss) Recognized					
		Succ	essor	Prede	ecessor		
		Year Ended December 31, 2017	October 2 through December 31, 2016	January 1 through October 1, 2016	Year Ended December 31, 2015		
Coal — unrealized	(3)	\$ (4,648)	\$ (408)	\$ (1,662)	\$ (3,883)		
Coal — realized	(4)	\$ —	\$ 116	\$ (476)	\$ 3,236		
Heating oil — diesel purchases	(4)	\$ (1,057)	\$ 827	\$ 826	\$ (8,294)		
Natural gas		\$ (774)	\$ (91)	\$ (463)	\$ 878		
Foreign currency		\$ —	\$ (9)	\$ (451)	\$ (867)		

### **Location in statement of operations:**

- (1) Revenues
- **(2)** Cost of sales
- (3) Change in fair value of coal derivatives and coal trading activities, net
- (4) Other operating income, net

The Company recognized net unrealized and realized losses of \$2.0 million for the year ended December 31, 2017; an immaterial amount for the period October 2 through December 31, 2016; net unrealized and realized losses of \$0.9 million for the period January 1 through October 1, 2016; and net unrealized and realized gains of \$5.7 million during the year ended December 31, 2015, respectively, related to its trading portfolio, which are included in the caption "Change in fair value of coal derivatives and coal trading activities, net" in the accompanying consolidated statements of operations, and are not included in the previous tables reflecting the effects of derivatives on measures of financial performance.

Based on fair values at December 31, 2017, amounts on derivative contracts designated as hedge instruments in cash flow hedges expected to be reclassified from other comprehensive income into earnings during the next twelve months are losses of \$1.2 million.

### 13. Accrued Expenses and Other Current Liabilities

Accrued expenses and other current liabilities consist of the following:

	De	December 31, 2017		ecember 31, 2016
(In thousands)				
Payroll and employee benefits	\$	53,149	\$	58,468
Taxes other than income taxes		77,017		92,733
Interest		246		8,032
Sales contracts		934		5,114
Workers' compensation		18,782		15,184
Asset retirement obligations		19,840		19,515
Other		14,193		6,194
	\$	184,161	\$	205,240

### 14. Debt and Financing Arrangements

	<b>December 31, 2017</b>		Dece	ember 31, 2016
(In thousands)				
Term loan due 2024 (\$297.8 million face value)	\$	296,435	\$	_
Term loan due 2021 (\$325.7 million face value)	\$	_	\$	325,684
Other		36,514		37,195
Debt issuance costs		(7,032)		_
		325,917		362,879
Less current maturities of debt		15,783		11,038
Long-term debt	\$	310,134	\$	351,841

### **Term Loan Facility**

On March 7, 2017, the Company entered into a new senior secured term loan credit agreement in an aggregate principal amount of \$300 million (the "New Term Loan Debt Facility") with Credit Suisse AG, Cayman Islands Branch, as administrative agent and collateral agent (in such capacities, the "Agent"), and the other financial institutions from time to time party thereto (collectively, the "Lenders"). The New Term Loan Debt Facility was issued at 99.50% of the face amount and will mature on March 7, 2024.

On September 25, 2017, the Company entered into the First Amendment (the "Amendment") to its Credit Agreement, dated as of March 7, 2017, among Arch Coal as borrower, the lenders from time to time party thereto, and Credit Suisse AG, Cayman Islands Branch, as administrative agent and collateral agent.

The Amendment reduces the interest rate on the \$300 million term loan facility to, at the option of Arch Coal, either (i) the London interbank offered rate ("LIBOR") plus an applicable margin of 3.25%, subject to a 1.00% LIBOR floor, or (ii) a base rate plus an applicable margin of 2.25%. The Amendment also resets the 1.00% call premium to apply to repricing events that occur on or prior to March 26, 2018.

Borrowings under the New Term Loan Debt Facility bear interest at a per annum rate equal to, at the Company's option, either (i) a London interbank offered rate plus an applicable margin of 4%, subject to a 1% LIBOR floor (the "LIBOR Rate"), or (ii) a base rate plus an applicable margin of 3%. The term loans provided under the New Term Loan Debt Facility (the "Term Loans") are subject to quarterly principal amortization payments in an amount equal to \$750.000.

The New Term Loan Debt Facility is guaranteed by all existing and future wholly owned domestic subsidiaries of the Company (collectively, the "Subsidiary Guarantors" and, together with Arch Coal, the "Loan Parties"), subject to customary exceptions, and is secured by first priority security interests on substantially all assets of the Loan Parties, including 100% of the voting equity interests of directly owned domestic subsidiaries and 65% of the voting equity interests of directly owned foreign subsidiaries, subject to customary exceptions.

The Company has the right to prepay Term Loans at any time and from time to time in whole or in part without premium or penalty, upon written notice, except that any prepayment of Term Loans that bear interest at the LIBOR Rate other than at the end of the applicable interest periods therefor shall be made with reimbursement for any funding losses and redeployment costs of the Lenders resulting therefrom.

The New Term Loan Debt Facility is subject to certain usual and customary mandatory prepayment events, including 100% of net cash proceeds of (i) debt issuances (other than debt permitted to be incurred under the terms of the New Term Loan Debt Facility) and (ii) non-ordinary course asset sales or dispositions, subject to customary thresholds, exceptions and reinvestment rights.

The New Term Loan Debt Facility contains customary affirmative covenants and representations.

The New Term Loan Debt Facility also contains customary negative covenants, which, among other things, and subject to certain exceptions, include restrictions on (i) indebtedness, (ii) liens, (iii) liquidations, mergers, consolidations and acquisitions, (iv) disposition of assets or subsidiaries, (v) affiliate transactions, (vi) creation or ownership of certain subsidiaries, partnerships and joint ventures, (vii) continuation of or change in business, (viii) restricted payments, (ix) prepayment of subordinated and junior lien indebtedness, (x) restrictions in agreements on dividends, intercompany loans and granting liens on the collateral, (xi) loans and investments, (xii) sale and leaseback transactions, (xiii) changes in organizational documents and fiscal year and (xiv) transactions with respect to bonding subsidiaries. The New Term Loan Debt Facility does not contain any financial maintenance covenant.

The New Term Loan Debt Facility contains customary events of default, subject to customary thresholds and exceptions, including, among other things, (i) nonpayment of principal and nonpayment of interest and fees, (ii) a material inaccuracy of a representation or warranty at the time made, (iii) a failure to comply with any covenant, subject to customary grace periods in the case of certain affirmative covenants, (iv) cross-events of default to indebtedness of at least \$50 million, (v) cross-events of default to surety, reclamation or similar bonds securing obligations with an aggregate face amount of at least \$50 million, (vi) uninsured judgments in excess of \$50 million, (vii) any loan document shall cease to be a legal, valid and binding agreement, (viii) uninsured losses or proceedings against assets with a value in excess of \$50 million, (ix) certain ERISA events, (x) a change of control or (xi) bankruptcy or insolvency proceedings relating to the Company or any material subsidiary of the Company.

On the effective date of the New Term Loan Debt Facility, all outstanding obligations under the Company's previously existing term loan credit agreement, dated as of October 5, 2016, among the Company, as borrower, the lender party thereto and Wilmington Trust, National Association, as administrative agent and collateral agent (the "Previous First Lien Debt Facility"), other than indemnification and other contingent obligations, were paid in cash in full and the related transaction documents were terminated (other than with respect to certain provisions that customarily survive termination); there was no gain or loss recognized on the extinguishment of the previously existing term loan credit agreement. All liens on property of the Company and the guarantors thereunder arising out of or related to the Previous First Lien Debt Facility were terminated.

### **Accounts Receivable Securitization Facility**

On April 27, 2017, the Company extended and amended its existing trade accounts receivable securitization facility provided to Arch Receivable Company, LLC, a special-purpose entity that is a wholly owned subsidiary of the Company ("Arch Receivable") (the "Extended Securitization Facility"), which supports the issuance of letters of credit and requests for cash advances. The amendment to the Extended Securitization Facility decreases the borrowing capacity from \$200 million to \$160 million and extends the maturity date to the date that is three years after the Securitization Facility Closing Date. Pursuant to the Extended Securitization Facility, Arch Receivable also agreed to a revised schedule of fees payable to the administrator and the providers of the Extended Securitization Facility.

The Extended Securitization Facility will terminate at the earliest of (i) three years from the Securitization Facility Closing Date, (ii) if the Liquidity (defined in the Extended Securitization Facility and consistent with the definition in the New Inventory Facility) is less than \$175 million for a period of 60 consecutive days, the date that is the 364th day after the first day of such 60 consecutive day period and (iii) the occurrence of certain predefined events substantially consistent with the existing transaction documents. Under the Extended Securitization Facility, Arch Receivable, the Company and certain of its subsidiaries party to the Extended Securitization Facility have granted to the administrator of the Extended Securitization Facility a first priority security interest in eligible trade accounts receivable generated by such parties from the sale of coal and all proceeds thereof. As of December 31, 2017, letters of credit totaling \$85.0 million were outstanding under the facility with no additional availability for borrowings.

### **Inventory-Based Revolving Credit Facility**

On April 27, 2017, the Company and certain subsidiaries of Arch Coal entered into a new senior secured inventory-based revolving credit facility in an aggregate principal amount of \$40 million (the "New Inventory Facility") with Regions Bank ("Regions") as administrative agent and collateral agent (in such capacities, the "Agent"), as lender and swingline lender (in such capacities, the "Lender") and as letter of credit issuer. Availability under the New Inventory Facility is subject to a borrowing base consisting of (i) 85% of the net orderly liquidation value of eligible coal inventory, (ii) the lesser of (x) 85% of the net orderly liquidation value of eligible parts and supplies inventory and (y) 35% of the amount determined pursuant to clause (i), and (iii) 100% of Arch Coal's Eligible Cash (defined in the New Inventory Facility), subject to reduction for reserves imposed by Regions.

The commitments under the New Inventory Facility will terminate on the date that is the earliest to occur of (i) the third anniversary of the Inventory Facility Closing Date, (ii) the date, if any, that is 364 days following the first day that Liquidity (defined in the New Inventory Facility and consistent with the definition in the Extended Securitization Facility (as defined below)) is less than \$250 million for a period of 60 consecutive days and (iii) the date, if any, that is 60 days following the maturity, termination or repayment in full of the Extended Securitization Facility.

Revolving loan borrowings under the New Inventory Facility bear interest at a per annum rate equal to, at the option of the Company, either at the base rate or the London interbank offered rate plus, in each case, a margin ranging from 2.25% to 2.50% (in the case of LIBOR loans) and 1.25% to 1.50% (in the case of base rate loans) determined using a Liquidity-based grid. Letters of credit under the New Inventory Facility are subject to a fee in an amount equal to the applicable margin for LIBOR loans, plus customary fronting and issuance fees.

All existing and future direct and indirect domestic subsidiaries of the Company, subject to customary exceptions, will either constitute co-borrowers under or guarantors of the New Inventory Facility (collectively with the Company, the "Loan Parties"). The New Inventory Facility is secured by first priority security interests in the ABL Priority Collateral (defined in the New Inventory Facility) of the Loan Parties and second priority security interests in substantially all other assets of the Loan Parties, subject to customary exceptions (including an exception for the collateral that secures the Extended Securitization Facility).

The Company has the right to prepay borrowings under the New Inventory Facility at any time and from time to time in whole or in part without premium or penalty, upon written notice, except that any prepayment of such borrowings that bear interest at the LIBOR rate other than at the end of the applicable interest periods therefore shall be made with reimbursement for any funding losses and redeployment costs of the Lender resulting therefrom.

The New Inventory Facility is subject to certain usual and customary mandatory prepayment events, including non-ordinary course asset sales or dispositions, subject to customary thresholds, exceptions (including exceptions for required prepayments under the Company's term loan facility) and reinvestment rights.

The New Inventory Facility contains certain customary affirmative and negative covenants; events of default, subject to customary thresholds and exceptions; and representations, including certain cash management and reporting requirements that are customary for asset-based credit facilities. The New Inventory Facility also includes a requirement to maintain Liquidity equal to or exceeding \$175 million at all times. As of December 31, 2017, letters of credit totaling \$29.0 million were outstanding under the facility with \$1.1 million additional availability for borrowings.

### **Interest Rate Swaps**

During the second quarter of 2017, the Company entered into a series of interest rate swaps to fix a portion of the LIBOR interest payments due under the term loan. The interest rate swaps qualify for cash flow hedge accounting treatment and as such, the change in the fair value of the interest rate swaps are recorded on the Company's Consolidated Balance Sheet as an asset or liability with the effective portion of the gains or losses reported as a component of accumulated other comprehensive income and the ineffective portion reported in earnings. As interest payments are made on the term loan, amounts in accumulated other comprehensive income will be reclassified into earnings through interest expense to reflect a net interest on the term loan equal to the effective yield of the fixed rate of the swap plus 3.25% which is the spread on the revised LIBOR term loan. In the event that an interest rate swap is terminated prior to maturity, gains or losses in accumulated other comprehensive income will remain deferred and reclassified into earnings in the periods which the hedged forecasted transaction affects earnings.

Below is a summary of the Company's outstanding interest rate swap agreements designated as hedges as of December 31, 2017:

Notional Amount (in				
millions)	Effective Date	Fixed Rate	<b>Receive Rate</b>	<b>Expiration Date</b>
\$250.0	June 30, 2017	1.372%	1-month LIBOR	June 29, 2018
\$250.0	June 29, 2018	1.662%	1-month LIBOR	June 28, 2019
\$200.0	June 28, 2019	1.952%	1-month LIBOR	June 30, 2020
\$150.0	June 30, 2020	2.182%	1-month LIBOR	June 30, 2021

The fair value of the interest rate swaps at December 31, 2017 is an asset of \$1.8 million which is recorded within Other noncurrent assets with the offset to accumulated other comprehensive income on the Company's Consolidated Balance Sheet. The Company realized \$0.1 million of losses during the year ended December 31, 2017 related to settlements of the interest rate swaps which was recorded to interest expense on the Company's Consolidated Statement of Operations. The interest rate swaps are classified as level 2 within the fair value hierarchy.

### **Debt Maturities**

The contractual maturities of debt as of December 31, 2017 are as follows:

Year		(In thousands)
	2018	\$ 16,809
	2019	11,119
	2020	11,442
	2021	8,853
	2022	3,130
Thereafter		282,911
		\$ 334,264

### Financing Costs

The Company paid financing costs of \$10.1 million during the year ended December 31, 2017; zero during the period October 2 through December 31, 2016; \$23.0 million during the period January 1 through October 1, 2016; and zero during the year ended December 31, 2015, respectively, in conjunction with its financing activities.

The Company incurred \$2.5 million and \$2.2 million of legal fees and financial advisory fees associated with debt restructuring activities during the period ended December 31, 2017 and January 1 through October 1, 2016, respectively. Additionally, the Company incurred \$24.2 million of legal fees and financial advisory fees associated with debt restructuring activities during 2015. During the year ended December 31, 2015 the Company wrote off \$3.7 million of deferred financing costs related to the termination of the revolver facility. All amounts have been reflected in the line, "Net loss resulting from early retirement and refinancing of debt" in the Consolidated Statement of Operations.

### 15. Taxes

In 2016, under the Plan of bankruptcy reorganization, the Company's pre-petition equity, bank related debt and certain other obligations were cancelled and extinguished. Absent an exception, a debtor recognizes cancellation of debt income (CODI) upon discharge of its outstanding indebtedness for an amount of consideration that is less than its adjusted issue price. In accordance with Internal Revenue Code (IRC) Section 108, the Company excluded the amount of discharged indebtedness from taxable income since the IRC provides that a debtor in a bankruptcy case may exclude CODI from income but must reduce certain tax attributes by the amount of CODI realized as a result of the consummation of a plan of reorganization. The amount of CODI realized by a taxpayer is the adjusted issue price of any indebtedness discharged less than the sum of (i) the amount of cash paid, (ii) the issue price of any new indebtedness issued, and (iii) the fair market value of any other consideration, including equity, issued.

CODI from the discharge of indebtedness was \$3,414 million. As a result of the CODI and in accordance with IRC rules, the Company reduced its gross federal net operating loss (NOL) carryovers \$3,185 million and its alternative minimum tax (AMT) credits \$76 million. The Company was able to retain \$957.1 million of gross federal NOLs, \$25.6 million of AMT credit and \$64.5 million of capital loss carryforwards following the bankruptcy.

Due to changes in ownership that occurred in connection with the Company's emergence from bankruptcy, there was a change in ownership for purposes of IRC Section 382. Section 382 provides a combined annual limitation with respect to the ability of a corporation to use its NOLs, AMT credits and capital loss carryforwards generated before the ownership change against future taxable income. The Company's annual limit under IRC section 382 is estimated to be \$29.8 million. The Company had a net unrealized built-in gain, based on comparing the fair value and carryover tax basis in assets, at the time of the ownership change, therefore, certain built-in gains recognized within five years after the ownership change will increase the annual IRC section 382 limit for the five year recognition period beginning October 1, 2016 through September 30, 2021. There is uncertainty surrounding which assets with built-in gain will be realized within the five year period following the Company's emergence from bankruptcy and allow the Company to realize the incremental net operating losses and credit in excess of the base 382 limitation. The Company is reflecting a deferred tax asset for the full amount of the net operating losses and credit carryforwards. If at some point in time it becomes evident that some portion of the deferred tax assets will not be realizable, the deferred tax asset, and offsetting valuation allowance will be reduced.

The Company is subject to U.S. federal income tax as well as income tax in multiple state jurisdictions. The tax years 2002 through 2017 remain open to examination for U.S. federal income tax matters and 2002 through 2017 remain open to examination for various state income tax matters.

Significant components of the provision for (benefit from) income taxes are as follows:

	Successor				Prede			ecessor	
	Year Ended December 31, 2017		October 2 through December 31, 2016		January 1 through October 1, 2016			Year Ended ecember 31, 2015	
(In thousands)									
Current:									
Federal	\$	835	\$	_	\$	_	\$	_	
State		31		(252)		7		3	
Total current		866		(252)		7		3	
Deferred:									
Federal		(36,162)		1,352		(4,720)		(329,393)	
State		41		56		87		(43,990)	
Total deferred		(36,121)		1,408		(4,633)		(373,383)	
	\$	(35,255)	\$	1,156	\$	(4,626)	\$	(373,380)	

A reconciliation of the statutory federal income tax provision (benefit) at the statutory rate to the actual provision for (benefit from) income taxes follows:

	Successor				Predecessor			
			January 1 through October 1, 2016			Year Ended December 31, 2015		
(In thousands)								
Income tax provision (benefit) at statutory rate	\$	71,118	\$	12,112	\$	433,109	\$	(1,150,283)
Percentage depletion allowance		(31,255)		(4,292)		(3,681)		(19,035)
State taxes, net of effect of federal taxes		7,002		633		(46,122)		(76,445)
Reversal of cancellation of indebtedness income		_		_		(1,493,162)		_
Worthless stock deduction		_		_		(80,077)		_
Change in valuation allowance		(410,983)		(7,655)		1,185,326		865,146
Impact of Tax Cuts and Jobs Act of 2017		332,345		_		_		_
Other, net		(3,482)		358		(19)		7,237
	\$	(35,255)	\$	1,156	\$	(4,626)	\$	(373,380)

Significant components of the Company's deferred tax assets and liabilities that result from carryforwards and temporary differences between the financial statement basis and tax basis of assets and liabilities are summarized as follows:

		December 31, 2017		ecember 31, 2016
(In thousands)				
Deferred tax assets:				
Tax loss carryforwards	\$	271,405	\$	376,293
Tax credit carryforwards		29,736		22,798
Investment in tax partnerships & corporations		308,653		604,914
Other		28,321		39,251
Gross deferred tax assets	_	638,115		1,043,256
Valuation allowance		(610,571)		(1,021,553)
Total deferred tax assets	_	27,544		21,703
Deferred tax liabilities:				
Plant and equipment		3,674		7,332
Other		1,351		14,258
Total deferred tax liabilities	_	5,025		21,590
Net deferred tax asset		22,519		113

The Company has gross federal net operating loss carryforwards for regular income tax purposes of \$980.2 million at December 31, 2017 that will expire between 2022 and 2037. The Company has an alternative minimum tax credit carryforward of \$23.9 million at December 31, 2017, which has no expiration date and can be used to offset future regular tax in excess of the alternative minimum tax. The future annual usage of NOLs and AMT credit will be limited under IRC section 382.

As part of its efforts to create operational efficiency leading up to and through the bankruptcy process, the Company has consolidated its mining operations and land management into a partnership structure to match its legal form with the Company's streamlined operations during 2016. As such, deferred taxes related to those operations are now reported based upon the book and tax outside basis difference in the partnership interests as provided in ASC 740-30-25-7, which results in a different basis of presentation than used in 2015 under the Company's prior legal structure.

Valuation allowances were established in prior years for federal and state net operating losses and tax credits that were not offset by the reversal of other net taxable temporary differences before the expiration of the attribute.

At December 31, 2015, additional losses were realized relating primarily to financial conditions and asset impairment charges. As a result, the expected reversal of taxable temporary differences were not sufficient to support the future realization of the deferred tax assets and an additional \$865.1 million valuation allowance was recorded. Net deferred tax assets of \$1,135 million were completely offset by a valuation allowance.

At December 31, 2016, additional tax losses were realized primarily as a result of the non-recognition of CODI under section 108 of the IRC by the Predecessor entity. As a result, the expected reversal of taxable temporary differences were not sufficient to support the future realization of the deferred tax assets and an additional \$1,185 million valuation allowance was recorded to the provision. Offsetting this increase was a net reduction in the valuation allowance of \$1,289 million which did not impact the provision. This reduction was primarily the result of a decrease in NOLs and AMT credits due to the IRC section 108 offset rules. Net deferred tax assets of \$1,022 million were completely offset by a valuation allowance.

On December 22, 2017 the Tax Cut and Jobs Act of 2017 ("the Act") was signed into law making significant changes to the Internal Revenue Code. Changes include, but are not limited to, a corporate tax rate decrease from 35% to 21% effective for tax years beginning after December 31, 2017, the elimination of the corporate alternative minimum tax regime effective for tax years beginning after December 31, 2017, implementation of a process whereby corporations with unused alternative minimum tax credits will be refunded during 2018-2022, the transition of U.S. international taxation from a worldwide tax system to a territorial system, a one-time transition tax on the mandatory deemed repatriation of cumulative foreign earnings as of December 31, 2017, further limitation on the deductibility of certain executive compensation, allowance for immediate capital expensing of certain qualified property, and limitations on the amount of interest expense deductible beginning in 2018.

The Company has not completed its analysis for the income tax effects of the Act but has provided its best estimate of the impact of the Act in its year-end income tax provision in accordance with the guidance and interpretations available as of the date of this filing for the items noted below. The Company anticipates finalizing the analysis for the estimate by December 31, 2018, within the one year measurement period under SAB 118, for the following items:

- Remeasurement of deferred taxes: deferred tax assets and liabilities attributable to the U.S. were remeasured from 35% to the reduced tax rate of 21%. The provisional amount related to the remeasurement of certain deferred tax assets and liabilities based on the rates at which they are expected to reverse in the future was \$330.9 million of income tax expense, with an offsetting valuation allowance adjustment. Finalization of the remeasurement of deferred taxes will occur upon finalization of 2017 taxable income and attribute carryback claims.
- One-time transition tax on the mandatory deemed repatriation of cumulative foreign earnings: The provisional amount of income tax expense related to the mandatory deemed repatriation of foreign earnings was \$1.5 million based on cumulative foreign earnings of \$4.2 million. The deemed repatriation tax is completely offset with net operating loss carryforwards, with an offsetting valuation allowance adjustment and will not result in a cash tax liability. Finalization of 2017 earnings and profits calculations and receipt of further guidance in the form of Notices or Regulations may change the provisional calculation.
- Elimination of the corporate AMT regime: Existing AMT credits as of December 31, 2017 will be refunded over the next four years. The refund may be subject to a sequestration reduction rate of approximately 6.6%. The Company has provisionally determined that it will receive a refund of existing AMT credits of approximately \$22.4 million after an estimated sequestration reduction of \$1.5 million. The valuation allowance previously recorded against these credits has been released and a tax benefit of \$22.4 million was recorded. The Company's accounting policy regarding the balance sheet presentation of the AMT credits is to record the balance as a deferred tax asset until a return is filed claiming a refund of a portion of the credit, at which time the amount will be presented as a tax receivable.

Finalization of the AMT credit balance will occur upon finalization of 2017 taxable income and attribute carryback claims as well as the receipt of further guidance in the form of Notices or Regulations.

• Elimination of executive compensation exemptions: The Act made changes to the \$1 million limit on deductible compensation paid to certain "covered" employees. The Act eliminated exemptions for qualified performance based compensation and compensation paid after termination and expanded the number of employees to which the limit applies. The Company recorded a provisional amount of \$0.2 million of tax expense, with an offsetting valuation allowance adjustment. The Act contains transitional rules, the implementation of which is uncertain at this time. The Company is still analyzing related aspects of the Act including the impact of the transitional rules. The provisional amount detailed above may change when further guidance is released that addresses these rules.

Other provisions in the Act that may impact the company in future years include limitations on interest expense deductions and the global intangible low-taxed income "GILTI" rules covering foreign income earned in low-tax countries. There was no impact recorded for these changes in the 2017 provision. Additional work is necessary to do a more detailed review of the Act, but is anticipated to be completed by December 31, 2018.

At December 31, 2017 additional tax losses were realized primarily as a result of the reversal of deductible temporary differences and percentage depletion. A \$35.7 million benefit was recorded from the release of valuation allowance offsetting alternative minimum tax credits that have become refundable by the Act, as well as carryback claims filed in the fourth quarter related to specific liability losses that resulted in claims for refund of previously paid alternative minimum taxes. At December 31, 2017 a \$610.5 million valuation allowance fully offsets all net deferred tax assets, other than alternative minimum tax credits.

A reconciliation of the beginning and ending amounts of gross unrecognized tax benefits follows:

		(In thousands)
Balance at	January 1, 2015 \$	34,709
Additions based on tax positions related to the current year		4,168
Balance at	December 31, 2015	38,877
Additions based on tax positions related to the current year		2,979
Additions for tax positions of prior years		2,709
Reductions as a result of lapses in the statute of limitations		(37,110)
Balance at	December 31, 2016	7,455
Additions for tax positions of prior years		_
Additions for tax positions related to the current year		3,928
Reductions as a result of bankruptcy		
Balance at	December 31, 2017 \$	11,383

If recognized, the entire amount of the gross unrecognized tax benefits at December 31, 2017 would affect the effective tax rate.

As a result of the bankruptcy, federal and state governments are precluded from assessing additional tax in audits of tax periods ending prior to bankruptcy. As a result, the Company has released \$37.1 million of gross unrecognized tax benefits for years 2015 and prior. These gross unrecognized tax benefits are fully offset by a corresponding release in valuation allowance.

The Company recognizes interest and penalties related to unrecognized tax benefits in income tax expense. The Company had accrued interest and penalties of \$0.6 million and \$0.5 million at December 31, 2017 and 2016, respectively. In the next 12 months, \$3.3 million gross unrecognized tax benefits are expected to be reduced due to the expiration of the statute of limitations.

### 16. Asset Retirement Obligations

The Company's asset retirement obligations arise from the Federal Surface Mining Control and Reclamation Act of 1977 and similar state statutes, which require that mine property be restored in accordance with specified standards and an approved reclamation plan. The required reclamation activities to be performed are outlined in the Company's mining permits. These activities include reclaiming the pit and support acreage at surface mines, sealing portals at underground mines, reclaiming refuse areas and slurry ponds and water treatment.

The following table describes the changes to the Company's asset retirement obligation liability:

	Suco	Predecessor			
	Year Ended December 31, 2017		October 2 through , December 31, 2016		January 1 through ober 1, 2016
(In thousands)					
Balance at beginning of period (including current portion)	\$ 356,742	\$	354,326	\$	410,454
Accretion expense	30,209		7,634		24,321
Obligations of divested operations	(12,569)		_		(14,702)
Adjustments to the liability from changes in estimates	(23,215)		_		3,003
Liabilities settled	(22,472)		(5,218)		(11,087)
Fresh start accounting adjustment	_		_		(57,663)
Balance at period end	\$ 328,695	\$	356,742	\$	354,326
Current portion included in accrued expenses	(19,840)		(19,515)		(17,290)
Noncurrent liability	\$ 308,855	\$	337,227	\$	337,036

As of December 31, 2017, the Company had \$531.7 million in surety bonds outstanding and \$7.4 million in letters of credit to secure reclamation bonding obligations. Additionally, the Company has posted \$2.6 million in cash as collateral related to reclamation surety bonds; this amount is recorded within "Noncurrent assets" on the Consolidated Balance Sheet.

Derivatives

Derivatives

Liabilities:

Total assets

#### 17. Fair Value Measurements

The hierarchy of fair value measurements assigns a level to fair value measurements based on the inputs used in the respective valuation techniques. The levels of the hierarchy, as defined below, give the highest priority to unadjusted quoted prices in active markets for identical assets or liabilities and the lowest priority to unobservable inputs.

- · Level 1 is defined as observable inputs such as quoted prices in active markets for identical assets. Level 1 assets include available-for-sale equity securities, U.S. Treasury securities, and coal swaps and futures that are submitted for clearing on the New York Mercantile Exchange.
- · Level 2 is defined as observable inputs other than Level 1 prices. These include quoted prices for similar assets or liabilities in an active market, quoted prices for identical assets and liabilities in markets that are not active, or other inputs that are observable or can be corroborated by observable market data for substantially the full term of the assets or liabilities. The Company's level 2 assets and liabilities include U.S. government agency securities, coal commodity contracts and interest rate swaps with fair values derived from quoted prices in over-the-counter markets or from prices received from direct broker quotes.
- · Level 3 is defined as unobservable inputs in which little or no market data exists, therefore requiring an entity to develop its own assumptions. These include the Company's commodity option contracts (coal and heating oil) valued using modeling techniques, such as Black-Scholes, that require the use of inputs, particularly volatility, that are rarely observable. Changes in the unobservable inputs would not have had a significant impact on the reported Level 3 fair values at December 31, 2017 and 2016.

The table below sets forth, by level, the Company's financial assets and liabilities that are recorded at fair value in the accompanying consolidated balance sheet:

		Fair Value at December 31, 2017						
		Total Level 1		Level 2			Level 3	
			(In thousands)					
Assets:								
Investments in marketable securities	\$	155,846	\$	64,100	\$	91,746	\$	_
Derivatives		7,339				1,985		5,354
Total assets	\$	163,185	\$	64,100	\$	93,731	\$	5,354
Liabilities:								
Derivatives	\$	7,217	\$	7,263	\$	26	\$	(72)
			Fai	r Value at Dec	ambar	21 2016		
	Total Level 1 Level 2				evel 2	Le	vel 3	
	(In thousands)							
Assets:								
Investments in marketable securities	\$	90,209	5	2,137 \$		88,072 \$		—

The Company's contracts with its counterparties allow for the settlement of contracts in an asset position with contracts in a liability position in the event of default or termination. For classification purposes, the Company records the net fair value of all the positions with these counterparties as a net asset or liability. Each level in the table above displays the underlying contracts according to their classification in the accompanying consolidated balance sheet, based on this counterparty netting.

\$

\$

4,908

95,117

101

\$

\$

262

(8)

\$

\$

2,399

4,646

4,646

109

\$

\$

88,072

The following table summarizes the change in the fair values of financial instruments categorized as level 3.

	Succ		]	Predecessor	
	Year Ended December 31, 2017		tober 2 through cember 31, 2016		uary 1 through ctober 1, 2016
(In thousands)					
Balance, beginning of period	\$ 4,537	\$	3,842	\$	2,432
Realized and unrealized (gains) losses recognized in earnings, net	(2,305)		926		(1,686)
Included in other comprehensive income	_		_		_
Purchases	4,910		1,225		5,021
Issuances	(535)		(34)		(488)
Settlements	(1,181)		(1,422)		(1,437)
Ending balance	\$ 5,426	\$	4,537	\$	3,842

Net unrealized gains of \$2.3 million were recognized during the year ended December 31, 2017 related to level 3 financial instruments held on December 31, 2017.

Cash and Cash Equivalents

At December 31, 2017 and 2016, the carrying amounts of cash and cash equivalents approximate their fair value.

Fair Value of Long-Term Debt

At December 31, 2017 and 2016, the fair value of the Company's debt, including amounts classified as current, was \$336.1 million and \$362.9 million, respectively. Fair values are based upon observed prices in an active market, when available, or from valuation models using market information, which fall into Level 2 in the fair value hierarchy.

### 18. Capital Stock

### Dividends

The Company declared and paid cash dividends per share during the periods presented below:

2017:	Dividends per share	Amount (in thousands)
1st quarter	\$ — \$	_
2nd quarter	0.35	8,563
3rd quarter	0.35	8,200
4th quarter	0.35	7,606
Total cash dividends declared and paid	\$ 1.05 \$	24,369

Future dividend declarations will be subject to ongoing Board review and authorization will be based on a number of factors, including business and market conditions, the Company's future financial performance and other capital priorities.

### **Share Repurchase Program**

During April 2017, the Board of Directors of Arch Coal, Inc. authorized a new share repurchase program for up to \$300 million of its common stock. In October 2017, the Company's Board of Directors approved an incremental \$200 million increase to the share repurchase program bringing the total authorization to \$500 million. Below is a table showing the share repurchase activity in 2017:

		Average Repurchase	e Price	
2017:	<b>Number of Shares</b>	per Share		Amount (in thousands)
1st quarter	_	\$	— \$	_
2nd quarter	710,701	\$	71.82	51,043
3rd quarter	2,208,133	\$	75.49	166,685
4th quarter	1,058,381	\$	79.73	84,381
Total shares repurchased	3,977,215	\$	75.96 \$	302,109

The timing of any future share repurchases, and the ultimate number of shares purchased, will depend on a number of factors, including business and market conditions, the Company's future financial performance and other capital priorities. The shares will be acquired in the open market or through private transactions in accordance with the Securities and Exchange Commission requirements. The share repurchase program has no termination date, but may be amended, suspended or discontinued at any time and does not commit the Company to repurchase shares of its common stock. The actual number and value of the shares to be purchased will depend on the performance of the Company's stock price and other market conditions.

### **Outstanding Warrants**

During 2017, holders of warrants had exercised 65,499 of the warrants, leaving 1,846,158 warrants outstanding at December 31, 2017.

As provided in ASC 825-20, "Financial Instruments," the warrants are considered equity because they can only be physically settled in Company shares, can be settled in unregistered shares, the Company has adequate authorized shares to settle the outstanding warrants and each warrant is fixed in terms of settlement to one share of Company stock subject only to remote contingency adjustment factors designed to assure the relative value in terms of shares remains fixed.

### 19. Stock-Based Compensation and Other Incentive Plans

Under the Company's 2016 Omnibus Incentive Plan (the "Incentive Plan"), 3.0 million shares of the Company's common stock were reserved for awards to officers and other selected key management employees of the Company. The Incentive Plan provides the Board of Directors with the flexibility to grant stock options, stock appreciation rights, restricted stock awards, restricted stock units, performance stock or units, phantom stock awards and rights to acquire stock through purchase under a stock purchase program ("Awards"). Awards the Board of Directors elects to pay out in cash do not impact the shares authorized in the Incentive Plan. Shares available for award under the plan were 2.4 million at December 31, 2017.

### Restricted Stock Unit Awards

The Company may issue restricted stock and restricted stock units, which require no payment from the employee. Restricted stock cliff-vests at various dates and restricted stock units either vest ratably over or vest at the end of the award's stated vesting period. Compensation expense is based on the fair value on the grant date and is recorded ratably over the vesting period utilizing the straight-line recognition method. The employee receives cash compensation equal to the amount of dividends that would have been paid on the underlying shares.

During 2017, the Company granted both time based awards and performance based awards. The time based awards vest over either a one or three year period and the performance based awards vest over a three year period. The time based awards' grant date fair value was determined based on the stock price at the date of grant. The performance awards grant date fair value was determined using a Black-Scholes Monte Carlo simulation. A volatility of 50% and 60% were selected for each of the performance-based awards based on comparator companies, and the three-year risk free rate was derived from yields on U.S. Government bonds. Information regarding the restricted stock units activity and weighted average grant-date fair value follows:

Time Bas	sed A	wards	Performance	Based Awards		
Restricted Stock Units			Restricted Stock Units	Weighted Average Grant-Date Fair Value		
159	\$	78.60	225	\$ 67.34		
92		81.91	86	101.38		
(2)	)	78.60	_	_		
(9)	)	78.60	_	_		
240	\$	79.87	311	\$ 76.75		
	Restricted Stock Units  159 92 (2)	Restricted Stock Units We Grant Gran	Units         Value           159 \$ 78.60           92 81.91           (2) 78.60           (9) 78.60	Restricted Stock Units         Weighted Average Grant-Date Fair Value         Restricted Stock Units           159         \$ 78.60         225           92         81.91         86           (2)         78.60         —           (9)         78.60         —		

The Company recognized expense related to restricted stock units of \$10.4 million for the year ended December 31, 2017 and \$1.0 million for the period October 2, 2016 through December 31, 2016. As of December 31, 2017, there was \$32.4 million of unrecognized share-based compensation expense which is expected to be recognized over a weighted-average period of approximately three years.

### **Long-Term Incentive Compensation**

The Company has a long-term incentive program that allows for the award of performance units. The total number of units earned by a participant is based on financial and operational performance measures, and may be paid out in cash or in shares of the Company's common stock. The Company recognizes compensation expense over the three year term of the grant. The liabilities are remeasured quarterly. The Company recognized expense of \$0.7 million for the year ended December 31, 2017, \$1.6 million for the period October 2 through December 31, 2016, \$7.2 million for the period January 1 through October 1, 2016 and \$7.9 million for the year ended December 31, 2015, respectively. The expense is included primarily in "Selling, general and administrative expenses" in the accompanying consolidated statements of operations.

Amounts accrued and unpaid for all grants under the plan totaled \$8.7 million and \$13.9 million as of December 31, 2017 and 2016, respectively.

### 20. Workers' Compensation Expense

The Company is liable under the Federal Mine Safety and Health Act of 1969, as subsequently amended, to provide for pneumoconiosis (occupational disease) benefits to eligible employees, former employees and dependents. The Company currently provides for federal claims principally through a self-insurance program. The Company is also liable under various state workers' compensation statutes for occupational disease benefits. The occupational disease benefit obligation represents the present value of the of the actuarially computed present and future liabilities for such benefits over the employees' applicable years of service.

In addition, the Company is liable for workers' compensation benefits for traumatic injuries which are calculated using actuarially-based loss rates, loss development factors and discounted based on a risk free rate of 2.43%. Traumatic workers' compensation claims are insured with varying retentions/deductibles, or through state-sponsored workers' compensation programs.

Workers' compensation expense consists of the following components:

	Successor				Predecessor						
		Year Ended December 31, 2017		October 2 through December 31, 2016		through December 31, t		January 1 through October 1, 2016		Year Ended ecember 31, 2015	
(In thousands)											
Self-insured occupational disease benefits:											
Service cost	\$	6,320	\$	1,583	\$	3,465	\$	4,282			
Interest cost		4,651		1,126		3,184		3,944			
Net amortization		_		_		4,325		6,973			
Total occupational disease	\$	10,971	\$	2,709	\$	10,974	\$	15,199			
Traumatic injury claims and assessments		3,208		3,162		6,628		16,781			
Total workers' compensation expense	\$	14,179	\$	5,871	\$	17,602	\$	31,980			

The table below reconciles changes in the occupational disease liability for the respective period.

		Sı	P	redecessor									
(In thousands)	_	Year Ended October 2 through December 31, 2017 December 31, 2016											ary 1 through ober 1, 2016
Beginning of period	\$	111,159	\$	119,710	\$	90,836							
Service cost		6,320		1,583		3,465							
Interest cost		4,651		1,126		3,184							
Curtailments		(5,433)		_		4,156							
Actuarial (gain) loss		12,242		(9,675)		_							
Benefit and administrative payments		(6,513)		(1,585)		(3,728)							
Fresh start accounting adjustment		_		_		21,797							
	\$	122,426	\$	111,159	\$	119,710							

The following table provides the assumptions used to determine the projected occupational disease obligation:

	Succes	ssor	Predecessor
	Year Ended December 31, 2017	October 2 through December 31, 2016	January 1 through October 1, 2016
(Percentages)			
Occupational Disease Benefit			
Discount rate	3.66	4.31	3.80
Cost escalation rate	N/A	N/A	N/A

Summarized below is information about the amounts recognized in the accompanying consolidated balance sheets for workers' compensation benefits:

	ear Ended ember 31, 2017	Year Ended cember 31, 2016
(In thousands)		
Occupational disease costs	\$ 122,426	\$ 111,159
Traumatic and other workers' compensation claims	81,191	88,593
Total obligations	 203,617	199,752
Less amount included in accrued expenses	18,782	15,184
Noncurrent obligations	\$ 184,835	\$ 184,568

As of December 31, 2017, the Company had \$123.0 million in surety bonds and letters of credit outstanding to secure workers' compensation obligations.

The Company's recorded liabilities include \$20.3 million of obligations that are reimbursable under various insurance policies purchased by the company. These insurance receivables are recorded in the balance sheet line items "Other receivables" and "Other noncurrent assets" for \$3.3 million and \$17.0 million, respectively.

### 21. Employee Benefit Plans

### Defined Benefit Pension and Other Postretirement Benefit Plans

The Company provides funded and unfunded non-contributory defined benefit pension plans covering certain of its salaried and hourly employees. Benefits are generally based on the employee's age and compensation. The Company funds the plans in an amount not less than the minimum statutory funding requirements or more than the maximum amount that can be deducted for U.S. federal income tax purposes.

The Company also currently provides certain postretirement medical and life insurance coverage for eligible employees. Generally, covered employees who terminate employment after meeting eligibility requirements are eligible for postretirement coverage for themselves and their dependents. The Company offers a subsidy to eligible retirees based on age and years of service at retirement and contain other cost-sharing features such as deductibles and coinsurance. The Company's current funding policy is to fund the cost of all postretirement benefits as they are paid.

On January 1, 2015, the Company's cash balance and excess plans were amended to freeze new service credits for any new or active employee.

Obligations and Funded Status.

Summaries of the changes in the benefit obligations, plan assets and funded status of the plans are as follows:

	Pension Benefits							Othe	r Pos	tretirement Be	nefit	s
		Succ	essor		1	Predecessor		Succ	essor	•	P	redecessor
		Year Ended ecember 31, 2017		October 2 through ecember 31, 2016		January 1 through October 1, 2016	Year Ended December 31, 2017			October 2 through ecember 31, 2016	January 1 through October 1, 2016	
(In thousands)												
CHANGE IN BENEFIT OBLIGATIONS												
Benefit obligations at beginning of period	\$	313,629	\$	341,427	\$	301,292	\$	111,867	\$		\$	103,460
Service cost		_		_		_		671		180		393
Interest cost		11,169		2,768		9,338		4,150		978		3,223
Divestitures (see Note 5 to the Consolidated Financial Statements)		(29,097)		_		_		_		_		_
Settlements		(1,532)		(135)		_				_		_
Curtailments		_		_		454		(520)		_		714
Benefits paid		(38,197)		(11,009)		(8,699)		(8,152)		(1,962)		(8,273)
Other-primarily actuarial (gain) loss		14,126		(19,422)		_		2,503		(7,640)		_
Fresh start accounting adjustments		_		_		39,042		_		_	\$	20,794
Benefit obligations at end of period	\$	270,098	\$	313,629	\$	341,427	\$	110,519	\$	111,867	\$	120,311
CHANGE IN PLAN ASSETS												
Value of plan assets at beginning of period	\$	274,225	\$	292,726	\$	273,499	\$	_	\$	_	\$	_
Actual return on plan assets		39,689		(7,899)		27,811				_		_
Employer contributions		429		407		115		8,152		1,962		8,273
Benefits paid		(38,197)		(11,009)		(8,699)		(8,152)		(1,962)		(8,273)
Divestitures	\$	(20,504)	\$	_	\$	_	\$	_	\$	_	\$	_
Value of plan assets at end of period	\$	255,642	\$	274,225	\$	292,726	\$		\$	_	\$	_
Accrued benefit cost	\$	(14,456)	\$	(39,404)	\$	(48,701)	\$	(110,519)	\$	(111,867)	\$	(120,311)
ITEMS NOT YET RECOGNIZED AS A COMPONENT OF NET PERIODIC BENEFIT COST	,											
Prior service credit (cost)	\$	_	\$	_	\$	_	\$	_	\$	_	\$	_
Accumulated gain		16,178		6,751		_		5,137		7,640		_
	\$	16,178	\$	6,751	\$	_	\$	5,137	\$	7,640	\$	_
BALANCE SHEET AMOUNTS												
Current liability	\$	(420)	\$	(520)	\$	(420)	\$	(8,150)	\$	(10,422)	\$	(8,352)
Noncurrent liability		(14,036)		(38,884)		(48,281)		(102,369)		(101,445)		(111,959)
	\$	(14,456)	\$	(39,404)	\$	(48,701)	\$	(110,519)	\$	(111,867)	\$	(120,311)
	_	,		,								

### Pension Benefits

The accumulated benefit obligation for all pension plans was \$270.1 million and \$313.6 million at December 31, 2017 and 2016, respectively.

Due to the Company adopting the corridor method of amortizing actuarial gains (losses) during fresh start accounting, it is anticipated there will be no amortization recorded into net periodic benefit cost during 2018.

### Other Postretirement Benefits

Due to the Company adopting the corridor method of amortizing actuarial gains (losses) during fresh start accounting, it is anticipated there will be no amortization recorded into net periodic benefit cost during 2018.

Components of Net Periodic Benefit Cost. The following table details the components of pension and postretirement benefit costs (credits):

				Pension	Bene	efits			Other Postretirement Benefits											
		Succ	essor			Prede	ecesso	r		Succ	essor	•		Prede	cesso	r				
	Dec	Year Ended December 31, 2017						Year Ended December 31, 2015		ar Ended ember 31, 2017	1	October 2 through December 31, 2016		fanuary 1 through October 1, 2016		ar Ended ember 31, 2015				
(In thousands)																				
Service cost	\$	_	\$	_	\$	_	\$	9	\$	671	\$	180	\$	393	\$	866				
Interest cost		11,169		2,768		9,338		14,604		4,150		978		3,223		1,904				
Curtailments		_		_		454		_		(520)		_		(970)		_				
Settlements		(1,532)		(135)		_		2,656		_		_		_		_				
Expected return on plan assets		(16,498)		(4,770)		(13,623)		(20,367)		_		_		_		_				
Amortization of prior service credits		_		_		_		_		_		_		(7,854)		(8,335)				
Amortization of other actuarial losses (gains)		_		_		3,973		8,850		_		_		(849)		(2,109)				
Net benefit cost (credit)	\$	(6,861)	\$	(2,137)	\$	142	\$	5,752	\$	4,301	\$	1,158	\$	(6,057)	\$	(7,674)				

The differences generated from changes in assumed discount rates and returns on plan assets are amortized into earnings over the remaining service attribution periods of the employees using the corridor method.

Assumptions. The following table provides the weighted average assumptions used to determine the actuarial present value of projected benefit obligations for the respective periods.

	Succes	ssor	Predecessor						
	Year Ended December 31, 2017	October 2 through December 31, 2016	January 1 through October 1, 2016						
(Percentages)									
<b>Pension Benefits</b>									
Discount rate	3.49/3.27	3.95	3.39						
Rate of compensation increase	N/A	N/A	N/A						
Other Postretirement Benefits									
Discount rate	3.49	3.93	3.37						
Rate of compensation increase	N/A	N/A	N/A						

The following table provides the weighted average assumptions used to determine net periodic benefit cost for the respective periods.

	Successo	or		Predecessor
	Year Ended December 31, 2017	October 2 through December 31, 2016	January 1 through October 1, 2016	Year Ended December 31, 2015
(Percentages)				
Pension Benefits				
Discount rate	3.77	3.39/3.95	4.59/3.80	4.15/4.61/4.41/4.60
Rate of compensation increase	N/A	N/A	N/A	N/A
Expected return on plan assets	6.20	6.85	6.85	7.00
Other Postretirement Benefits				
Discount rate	3.85	3.37	4.57/3.80	3.91
Rate of compensation increase	N/A	N/A	N/A	N/A
Expected return on plan assets	N/A	N/A	N/A	N/A

The discount rates used in 2017, 2016 and 2015 were reevaluated during the year for settlements and curtailments. The obligations are remeasured at an updated discount rate that impacts the benefit cost recognized subsequent to the remeasurement.

The Company establishes the expected long-term rate of return at the beginning of each fiscal year based upon historical returns and projected returns on the underlying mix of invested assets. The Company utilizes modern portfolio theory modeling techniques in the development of its return assumptions. This technique projects rates of return that can be generated through various asset allocations that lie within the risk tolerance set forth by members of the Company's pension committee (the "Pension Committee"). The risk assessment provides a link between a pension plan's risk capacity, management's willingness to accept investment risk and the asset allocation process, which ultimately leads to the return generated by the invested assets.

The health care cost trend rate assumed for 2018 is 6.2% and is expected to reach an ultimate trend rate of 4.5% by 2038. A one-percentage-point increase in the health care cost trend rate would increase the postretirement benefit obligation at December 31, 2017 by \$11.6 million and the net periodic postretirement benefit cost for the year ended December 31, 2017 by \$0.4 million.

### Plan Assets

The Pension Committee is responsible for overseeing the investment of pension plan assets. The Pension Committee is responsible for determining and monitoring appropriate asset allocations and for selecting or replacing investment managers, trustees and custodians. The pension plan's current investment targets are 39% equity and 61% fixed income securities. The Pension Committee reviews the actual asset allocation in light of these targets on a periodic basis and rebalances among investments as necessary. The Pension Committee evaluates the performance of investment managers as compared to the performance of specified benchmarks and peers and monitors the investment managers to ensure adherence to their stated investment style and to the plan's investment guidelines.

The Company's pension plan assets at December 31, 2017 and 2016, respectively, are categorized below according to the fair value hierarchy as defined in Note 17, "Fair Value Measurements":

	 To	tal			Level 1			Level 2				Level 3			3
	2017		2016		2017		2016		2017		2016		2017		2016
							(In thous	sands	s)						
Equity Securities:(A)															
U.S. small-cap	\$ 5,064	\$	13,520	\$	5,064	\$	13,520	\$	_	\$	_	\$	_	\$	_
U.S. mid-cap	22,640		29,687		6,017		9,422		16,623		20,265		_		_
U.S. large-cap	43,232		70,226		21,416		34,107		21,816		36,119		_		_
Non-U.S.	10,115		18,937		_		_		10,115		18,937		_		_
Fixed income securities:															_
U.S. government securities <sup>(B)</sup>	66,922		26,519		60,286		19,973		6,636		6,546		_		_
Non-U.S. government securities(C)	4,050		1,567		_		_		4,050		1,567		_		_
U.S. government asset and mortgage backed securities <sup>(D)</sup>	2,440		1,074		_		_		2,440		1,074		_		_
Corporate fixed income <sup>(E)</sup>	54,679		58,191		_		_		54,679		58,191		_		_
State and local government securities <sup>(F)</sup>	3,829		6,406		_		_		3,829		6,406		_		_
Other investments <sup>(1)</sup>	27,057		26,151		_		_		8,457		6,910		18,600		19,241
Total	\$ 240,028	\$	252,278	\$	92,783	\$	77,022	\$	128,645	\$	156,015	\$	18,600	\$	19,241
Other fixed income <sup>(G)</sup>	16,646		35,519	_											
Short-term investments <sup>(H)</sup>	8,573		8,598												
Other liabilities <sup>(J)</sup>	(9,605)		(22,170)												
	\$ 255,642	\$	274,225												

<sup>(</sup>A) Equity securities includes investments in 1) common stock, 2) preferred stock and 3) mutual funds. Investments in common and preferred stocks are valued using quoted market prices multiplied by the number of shares owned. Investments in mutual funds are valued at the net asset value per share multiplied by the number of shares held as of the measurement date and are traded on listed exchanges.

- (B) U.S. government securities includes agency and treasury debt. These investments are valued using dealer quotes in an active market.
- (C) Non-U.S. government securities includes debt securities issued by foreign governments and are valued utilizing a price spread basis valuation technique with observable sources from investment dealers and research vendors.
- (D) U.S. government asset and mortgage backed securities includes government-backed mortgage funds which are valued utilizing an income approach that includes various valuation techniques and sources such as discounted cash flows models, benchmark yields and securities, reported trades, issuer trades and/or other applicable data.
- (E) Corporate fixed income is primarily comprised of corporate bonds and certain corporate asset-backed securities that are denominated in the U.S. dollar and are investment-grade securities. These investments are valued using dealer quotes.
- (F) State and local government securities include different U.S. state and local municipal bonds and asset backed securities, these investments are valued utilizing a market approach that includes various valuation techniques and sources such as value generation models, broker quotes, benchmark yields and securities, reported trades, issuer trades and/or other applicable data.
- (G) Other fixed income investments are actively managed fixed income vehicles that are valued at the net asset value per share multiplied by the number of shares held as of the measurement date.
- (H) Short-term investments include governmental agency funds, government repurchase agreements, commingled funds, and pooled funds and mutual funds. Governmental agency funds are valued utilizing an option adjusted spread valuation technique and sources such as interest rate generation processes, benchmark yields and broker quotes. Investments in governmental repurchase agreements, commingled funds and pooled funds and mutual funds are valued at the net asset value per share multiplied by the number of shares held as of the measurement date.

(I) Other investments include cash, forward contracts, derivative instruments, credit default swaps, interest rate swaps and mutual funds. Investments in interest rate swaps are valued utilizing a market approach that includes various valuation techniques and sources such as value generation models, broker quotes in active and non-active markets, benchmark yields and securities, reported trades, issuer trades and/or other applicable data. Forward contracts and derivative instruments are valued at their exchange listed price or broker quote in an active market. The mutual funds are valued at the net asset value per share multiplied by the number of shares held as of the measurement date and are traded on listed exchanges.

(J)Net payable amount due for pending securities purchased and sold due to broker/dealer.

Cash Flows. The Company expects to make contributions of \$0.4 million to the pension plans in 2018, which is impacted by the Moving Ahead for Progress in the 21st Century Act (MAP-21). MAP-21 does not reduce the Company's obligations under the plan, but redistributes the timing of required payments by providing near term funding relief for sponsors under the Pension Protection Act.

The following represents expected future benefit payments from the plan, which reflect expected future service, as appropriate:

			Other
	Pension	Pos	stretirement
	 Benefits		Benefits
	(In the	ousands)	
2018	\$ 17,614	\$	12,381
2019	17,834		12,549
2020	18,174		12,990
2021	18,635		13,239
2022	19,235		13,423
Next 5 years	83,071		62,854
	\$ 174,563	\$	127,436

### Other Plans

The Company sponsors savings plans which were established to assist eligible employees in providing for their future retirement needs. The Company's expense, representing its contributions to the plans, was \$18.0 million for the year ended December 31, 2017; \$3.5 million for the period October 2 through December 31, 2016; \$13.8 million for the period January 1 through October 1, 2016; and \$20.5 million for the year ended December 31, 2015, respectively.

### 22. Earnings (Loss) Per Common Share

The Company computes basic net income per share using the weighted average number of common shares outstanding during the period. Diluted net income per share is computed using the weighted average number of common shares and the effect of potentially dilutive securities outstanding during the period. Potentially dilutive securities may consist of warrants, restricted stock units or other contingently issuable shares. The dilutive effect of outstanding warrants, restricted stock units and other contingently issuable shares is reflected in diluted earnings per share by application of the treasury stock method.

The following table provides the basis for basic and diluted EPS by reconciling the numerators and denominators of the computations:

	Succe	essor	Prede	cessor
	Year Ended December 31, 2017	October 2 through December 31, 2016	January 1 through October 1, 2016	Year Ended December 31, 2015
(In Thousands)				
Weighted average shares outstanding:				
Basic weighted average shares outstanding	23,725	25,002	21,293	21,285
Effect of dilutive securities	515	467	20	_
Diluted weighted average shares outstanding	24,240	25,469	21,313	21,285

### 23. Leases

The Company leases equipment, land and various other properties under non-cancelable long-term leases, expiring at various dates. Certain leases contain options that would allow the Company to extend the lease or purchase the leased asset at the end of the base lease term.

In addition, the Company enters into various non-cancelable royalty lease agreements under which future minimum payments are due.

Minimum payments due in future years under these agreements in effect at December 31, 2017 are as follows:

	C	perating			
		Leases	R	oyalties	
		(In the	ousands	<b>s</b> )	
2018	\$	5,936	\$	3,582	
2019		4,655		5,926	
2020		2,260		6,953	
2021		1,985		7,216	
2022		2,024		7,003	
Thereafter		8,292		34,371	
	\$	25,152	\$	65,051	

The Company has no obligations for future minimum payments under capital leases for equipment at December 31, 2017 and 2016.

Rental expense, including amounts related to these operating leases and other shorter-term arrangements, amounted to \$19.2 million in 2017, \$5.0 million for the period October 2 through December 31, 2016, \$19.4 million for the period January 1 through October 1, 2016 and \$28.4 million in 2015.

Royalties are paid to lessors either as a fixed price per ton or as a percentage of the gross selling price of the mined coal. Royalties under the majority of the Company's significant leases are paid on the percentage of gross selling price basis. Royalty expense, including production royalties, was \$167.4 million in 2017, \$45.3 million for the period October 2 through December 31, 2016, \$116.4 million for the period January 1 through October 1, 2016 and \$227.7 million in 2015.

As of December 31, 2017, certain of the Company's lease obligations were secured by outstanding surety bonds totaling \$31.2 million.

#### 24. Risk Concentrations

### Credit Risk and Major Customers

The Company has a formal written credit policy that establishes procedures to determine creditworthiness and credit limits for trade customers and counterparties in the over-the-counter coal market. Generally, credit is extended based on an evaluation of the customer's financial condition. Collateral is not generally required, unless credit cannot be established. Credit losses are provided for in the financial statements and historically have been minimal.

The Company markets its steam coal principally to domestic and foreign electric utilities and its metallurgical coal to domestic and foreign steel producers. As of December 31, 2017 and 2016, accounts receivable from electric utilities of \$72.9 million and \$96.0 million, respectively, represented 42% and 52% of total trade receivables at each date. As of December 31, 2017 and 2016, accounts receivable from sales of metallurgical-quality coal of \$99.4 million and \$88.0 million, respectively, represented 58% and 48% of total trade receivables at each date.

The Company uses shipping destination as the basis for attributing revenue to individual countries. Because title may transfer on brokered transactions at a point that does not reflect the end usage point, they are reflected as exports, and attributed to an end delivery point if that knowledge is known to the Company. The Company's foreign revenues by geographical

location are as follows:

	Succ	essor		Predecessor					
	ar Ended ıber 31, 2017		ober 2 through ember 31, 2016		ary 1 through tober 1, 2016	Year Ended December 31, 2015			
(In thousands)									
Europe	\$ 388,926	\$	61,408	\$	113,888	\$	170,314		
Asia	264,503		55,634		68,536		96,523		
North America	88,145		43,831		56,594		40,315		
Central and South America	30,982		13,224		41,861		55,323		
Africa	14,901		_		_		_		
Brokered Sales	6,137		_		_		32,848		
Total	\$ 793,594	\$	174,097	\$	280,879	\$	395,323		

The Company is committed under long-term contracts to supply steam coal that meets certain quality requirements at specified prices. These prices are generally adjusted based on market indices. Quantities sold under some of these contracts may vary from year to year within certain limits at the option of the customer based on their requirements. The Company sold approximately 98.2 million tons of coal in 2017. Approximately 66% of this tonnage (representing approximately 55% of the Company's revenues) was sold under long-term contracts (contracts having a term of greater than one year). Long-term contracts range in remaining life from one to four years.

### Third-party sources of coal

The Company purchases coal from third parties that it sells to customers. Factors beyond the Company's control could affect the availability of coal purchased by the Company. Disruptions in the quantities of coal purchased by the Company could impair its ability to fill customer orders or require it to purchase coal from other sources at prevailing market prices in order to satisfy those orders.

### **Transportation**

The Company depends upon barge, rail, truck and belt transportation systems to deliver coal to its customers. Disruption of these transportation services due to weather-related problems, mechanical difficulties, strikes, lockouts, bottlenecks, and other events could temporarily impair the Company's ability to supply coal to its customers In the past, disruptions in rail service have resulted in missed shipments and production interruptions.

### 25. Commitments and Contingencies

The Company accrues for cost related to contingencies when a loss is probable and the amount is reasonably determinable. Disclosure of contingencies is included in the financial statements when it is at least reasonably possible that a material loss or an additional material loss in excess of amounts already accrued may be incurred.

The Company is a party to numerous claims and lawsuits with respect to various matters. As of December 31, 2017 and 2016, the Company had accrued \$0.2 million and \$2.2 million, respectively, for all legal matters, including \$0.2 million and \$2.2 million, respectively, classified as current. The ultimate resolution of any such legal matter could result in outcomes which may be materially different from amounts the Company has accrued for such matters.

The Company has unconditional purchase obligations relating to purchases of coal, materials and supplies and capital commitments, other than reserve acquisitions, and is also a party to transportation capacity commitments. The future commitments under these agreements total \$97.2 million in 2018, and is immaterial thereafter. The Company recognized expense relating to transportation capacity agreements of \$1.6 million during the period January 1 through October 1, 2016; and \$52.9 million during the year ended December 31, 2015, respectively.

# **Table of Contents**

#### 26. Subsequent Events

On February 13, 2018, the Company's board of directors announced an increase in the Company's quarterly dividend to \$0.40 per common share from \$0.35 per common share. The next quarterly cash dividend payment of \$0.40 per common share is scheduled to be paid on March 15, 2018 to stockholders of record at the close of business on March 5, 2018.

# 27. Segment Information

The Company's reportable business segments are based on two distinct lines of business, metallurgical coal and thermal coal, and may include a number of mine complexes. The Company manages its coal sales by market, not by individual mining complex. Geology, coal transportation routes to customers, and regulatory environments also have a significant impact on the Company's marketing and operations management. Mining operations are evaluated based on Adjusted EBITDAR, per-ton cash operating costs (defined as including all mining costs except depreciation, depletion, amortization, accretion on asset retirement obligations, and pass-through transportation expenses), and on other non-financial measures, such as safety and environmental performance. Adjusted EBITDAR is not a measure of financial performance in accordance with generally accepted accounting principles, and items excluded from Adjusted EBITDAR are significant in understanding and assessing our financial condition. Therefore, Adjusted EBITDAR should not be considered in isolation, nor as an alternative to net income, income from operations, cash flows from operations or as a measure of our profitability, liquidity or performance under generally accepted accounting principles. The Company uses Adjusted EBITDAR to measure the operating performance of its segments and allocate resources to the segments. Furthermore, analogous measures are used by industry analysts and investors to evaluate the Company's operating performance. Investors should be aware that the Company's presentation of Adjusted EBITDAR may not be comparable to similarly titled measures used by other companies. The Company reports its results of operations primarily through the following reportable segments: Powder River Basin (PRB) segment containing the Company's primary thermal operations in Wyoming; the Metallurgical (MET) segment, containing the Company's metallurgical operations in Colorado, Illinois, and West Virginia, Periods presented in this note have been recast for comparability.

On September 14, 2017, the Company closed on its' definitive agreement to sell Lone Mountain Processing LLC, an operating mine complex within the Company's metallurgical coal segment. Through this transaction the Company divested all active operations in the states of Kentucky and Virginia. For further information on the divestiture, please see Note 5 to the Consolidated Financial Statements, "Divestitures."

Operating segment results for the year ended December 31, 2017, the Successor period October 2 through December 31, 2016 and the Predecessor periods January 1 through October 1, 2016 and the year ended December 31, 2015 are presented below. The Company measures its segments based on "adjusted earnings before interest, taxes, depreciation, depletion, amortization, accretion on asset retirements obligations, and reorganization items, net (Adjusted EBITDAR)." Adjusted EBITDAR does not reflect mine closure or impairment costs, since those are not reflected in the operating income reviewed by management. See Note 6, "Impairment Charges and Mine Closure Costs" for discussion of these costs. The Corporate, Other and Eliminations grouping includes these charges, as well as the change in fair value of coal derivatives and coal trading activities, net; corporate overhead; land management activities; other support functions; and the elimination of intercompany transactions.

(In thousands)			PRB MET		MET	Other Thermal			Corporate, Other and Eliminations	Consolidated	
Successor Year Ended	December 31, 2017										
Revenues		\$	1,024,197	\$	887,839	\$	396,504	\$	16,083	\$2,324,623	
Adjusted EBITI	DAR		158,882		243,616		102,006		(86,747)	417,757	
Depreciation, de	epletion and amortization		36,349		70,896		13,588		1,631	122,464	
Accretion on as	set retirement obligation		20,160		2,000		2,161		5,888	30,209	
Total Assets			390,665		548,476		134,397		906,094	1,979,632	
Capital expendi	tures		6,212		32,678		11,901		8,414	59,205	
Successor Period	October 2 through December 1 31, 2016										
Revenues		\$	275,703	\$	200,377	\$	97,382	\$	2,226	\$575,688	
Adjusted EBITI	DAR		55,765		30,819		31,159		(23,246)	94,497	
Depreciation, de	epletion and amortization		9,949		18,287		3,911		457	32,604	
Accretion on as	set retirement obligation		5,049		528		540		1,517	7,634	
Total assets	Total assets		446,775		576,793		129,602		983,427	2,136,597	
Capital expendi	tures		934		13,329		684		267	15,214	
Predecessor Period	January 1 through October 1, 2016										
Revenues		\$	726,747	\$	437,069	\$	213,052	\$	21,841	\$1,398,709	
Adjusted EBITI	DAR		113,185		11,851		31,448		(69,181)	87,303	
Depreciation, de	epletion and amortization		100,151		55,311		32,310		3,809	191,581	
Accretion on as	set retirement obligation		16,940		1,765		1,988		3,628	24,321	
Total assets			456,711		619,154		131,173		916,791	2,123,829	
Capital expendi	tures		612		17,296		3,895		60,631	82,434	
Predecessor Year Ended	r December 31, 2015										
Revenues		\$	1,448,440	\$	637,941	\$	428,809	\$	58,070	\$ 2,573,260	
Adjusted EBITI	DAR		281,039		70,450		42,734		(110,426)	283,797	
Depreciation, de	epletion and amortization		176,257		133,463		47,786		21,839	379,345	
Accretion on as	set retirement obligation		22,156		2,267		2,658		6,599	33,680	
Total assets			1,648,916		772,439		366,610		2,253,916	5,041,881	
Capital expendi	tures		21,228		24,787		11,277		61,732	119,024	

# Table of Contents

A reconciliation of segment Adjusted EBITDAR to consolidated income (loss) from continuing operations before income taxes follows:

	Successor					Predecessor			
(In thousands)		Year Ended ember 31, 2017	October 2 through December 31, 2016		January 1 through October 1, 2016		De	Year Ended cember 31, 2015	
Income (loss) before income taxes	\$	203,195	\$	34,605	\$	1,237,455	\$	(3,286,522)	
Interest expense, net		24,256		10,754		133,235		393,549	
Depreciation, depletion and amortization		122,464		32,604		191,581		379,345	
Accretion on asset retirement obligations		30,209		7,634		24,321		33,680	
Amortization of sales contracts, net		53,985		796		(728)		(8,811)	
Asset impairment and mine closure costs		_		_		129,267		2,628,303	
Losses from disposed operations resulting from Patriot Coal bankruptcy		_		_		_		116,343	
Gain on sale of Lone Mountain Processing, Inc.		(21,297)		_		_		_	
Net loss resulting from early retirement of debt and debt restructuring		2,547		_		2,213		27,910	
Reorganization items, net		2,398		759		(1,630,041)		_	
Fresh start coal inventory fair value adjustment		_		7,345		_		_	
Adjusted EBITDAR	\$	417,757	\$	94,497	\$	87,303	\$	283,797	

# 28. Quarterly Selected Financial Data (unaudited)

Year Ended December 31, 2017	 March 31	 June 30	:	September 30	December 31		
(In thousands, except per share data)							
Revenues	\$ 600,975	\$ 549,866	\$	613,538		560,244	
Gross profit	\$ 85,747	\$ 62,577	\$	65,100		62,937	
Income from operations	\$ 66,264	\$ 42,692	\$	72,489	\$	50,951	
Reorganization items, net	\$ (2,828)	\$ (21)	\$	(43)	\$	494	
Net income	\$ 51,668	\$ 37,160	\$	68,351	\$	81,271	
Diluted income per common share	\$ 2.03	\$ 1.48	\$	2.83	\$	3.64	

			Successor						
Year Ended December 31, 2016		March 31	 June 30	September 30			October 1		ober 2 through ember 31, 2016
		(a) (b)	(a) (b)		(b)	(b)			
(In thousands, except per share data)									
Revenues	\$	428,106	\$ 420,298	\$	550,305	\$	_	\$	575,688
Gross profit (loss)	\$	(53,325)	\$ (56,469)	\$	31,042	\$	_	\$	64,458
Asset impairment and mine closure costs	\$	85,520	\$ 43,701	\$	46	\$	_	\$	_
Income (loss) from operations	\$	(158,412)	\$ (110,521)	\$	11,795	\$		\$	46,118
Reorganization items, net	\$	(3,875)	\$ (21,271)	\$	(20,904)	\$	1,676,091	\$	(759)
Net income (loss)	\$	(206,702)	\$ (175,887)	\$	(51,421)	\$	1,676,091	\$	33,449
Diluted income (loss) per common share	\$	(9.71)	\$ (8.26)	\$	(2.41)	\$	78.66	\$	1.31

<sup>(</sup>a) Challenging coal markets resulted in impairment charges relating to leased mineral reserves, prepaid mining royalties, investments in equity method subsidiaries and severance expense in 2016. See further discussion in Note 6, "Impairment Charges and Mine Closure Costs " and Note 10, "Equity Method Investments and Membership Interests in Joint Ventures."

<sup>(</sup>b) The Company filed for bankruptcy on January 11, 2016 and subsequently emerged on October 5, 2016. See further discussion in Note 3, "Emergence from Bankruptcy and Fresh Start Accounting."

# Arch Coal, Inc. and Subsidiaries Valuation and Qualifying Accounts

Additions

	 Balance at Beginning of Year	(Reductions) Charged to Costs and Expenses	Charged to Other Accounts		Deductions (a)	Balance at End of Year
			(In thousands	)		
Year Ended December 31, 2017						
Reserves deducted from asset accounts:						
Accounts receivable and other receivables	\$ _					\$ _
Current assets — supplies and inventory	_	365	(17)	(b)	87	261
Deferred income taxes	1,021,553	(410,982)				610,571
Successor						
October 2 through December 31, 2016						
Reserves deducted from asset accounts:						
Accounts receivable and other receivables	\$ _	\$ _	\$ _	\$	_	\$ _
Current assets — supplies and inventory	_	_	_		_	_
Deferred income taxes	1,033,982	(12,429)	_		_	1,021,553
Predecessor						
January 1 through October 1, 2016						
Reserves deducted from asset accounts:						
Accounts receivable and other receivables	\$ 7,842	\$ _	\$ _	\$	7,842	\$ _
Current assets — supplies and inventory	5,991	844	(5,060)	(c)	1,775	_
Deferred income taxes	1,135,399	(101,417)			_	1,033,982
Year ended December 31, 2015						
Reserves deducted from asset accounts:						
Accounts receivable and other receivables	\$ 159	\$ 7,683	\$ _	\$	_	\$ 7,842
Current assets — supplies and inventory	6,625	431	_		1,065	5,991
Deferred income taxes	270,251	865,148	_		_	1,135,399
<ul><li>(a) Reserves utilized, unless otherwise indicated.</li><li>(b) Disposition of subsidiaries</li><li>(c) Fresh start accounting adjustment</li></ul>						

F- 63

#### Subsidiaries of the Company

The following is a complete list of the direct and indirect subsidiaries of Arch Coal, Inc., a Delaware corporation, including their respective states of incorporation or organization, as of February 22, 2018:

100%

```
Arch of Australia PTY LTD (Australia)
                                                100%
              Arch Coal Australia PTY LTD (Australia)
                                                          100%
                      Arch Coal Australia Holdings PTY LTD (Australia) 100%
                                      100%
Arch Coal Europe Limited (Europe)
Arch Coal Operations LLC (Delaware)
                                        42.2%
       Coal-Mac LLC (Kentucky)
                                     100%
       Catenary Coal Holdings LLC (Delaware)
                                                  100%
       ICG East Kentucky, LLC (Delaware)
                                              100%
       ICG Eastern, LLC (Delaware)
                                        100%
       ICG Illinois, LLC (Delaware)
                                       100%
                                             100%
       ICG Tygart Valley, LLC (Delaware)
                                                               100%
               Shelby Run Mining Company, LLC (Delaware)
       Hunter Ridge LLC (Delaware)
               Bronco Mining Company LLC (West Virginia)
                                                              100%
              Hawthorne Coal Company LLC (West Virginia)
                                                                100%
              Hunter Ridge Coal LLC (Delaware)
              Juliana Mining Company LLC (West Virginia)
                                                              100%
              King Knob Coal Co. LLC (West Virginia)
                                                          100%
              Marine Coal Sales LLC (Delaware)
                                                    100%
              Melrose Coal Company LLC (West Virginia)
                                                             100%
              Patriot Mining Company LLC (West Virginia)
                                                              100%
              Upshur Property LLC (Delaware)
                                                   100%
               Vindex Energy LLC (West Virginia)
                                                     100%
               White Wolf Energy LLC (Virginia)
                                                    100%
               Wolf Run Mining Company LLC (West Virginia)
                                                                100%
                      The Sycamore Group, LLC (West Virginia)
                                                                   50%
       Mingo Logan Coal LLC (Delaware)
                                             100%
       Simba Group LLC (Delaware)
                                        100%
Arch Coal Sales Company, Inc. (Delaware)
                                            100%
       Arch Energy Resources, LLC (Delaware)
                                                  100%
Arch Land LLC (Delaware)
                                57.6%
       Ark Land LLC (Delaware)
                                     100%
               Western Energy Resources LLC (Delaware)
                                                            100%
              Ark Land KH LLC (Delaware)
                                                100%
                                                100%
              Ark Land LT LLC (Delaware)
              Ark Land WR LLC (Delaware)
                                                 100%
       Alleghenv Land LLC (Delaware)
                                           100%
       Arch Coal West, LLC (Delaware)
                                           100%
       Arch Reclamation Services LLC (Delaware)
                                                    100%
       CoalQuest Development LLC (Delaware)
                                                  100%
       Energy Development LLC (Iowa)
                                           100%
       ICG Eastern Land, LLC (Delaware)
                                             100%
       ICG Natural Resources, LLC (Delaware)
                                                  100%
```

Arch Coal Asia-Pacific PTE. LTD. (Singapore)

Mountain Gem Land LLC (West Virginia) 100% Mountain Mining LLC (Delaware) 100%

Mountaineer Land LLC (Delaware) 100%
Otter Creek Coal, LLC (Delaware) 100%

Arch Receivable Company, LLC (Delaware) 100%

Arch Western Acquisition Corporation (Delaware)
Arch Western Acquisition, LLC (Delaware)
Arch Western Resources, LLC (Delaware)

99.5%

Arch of Wyoming, LLC (Delaware) 100%

Arch Western Bituminous Group, LLC (Delaware)
Mountain Coal Company, L.L.C. (Delaware)
Thunder Basin Coal Company, L.L.C. (Delaware)
100%
Triton Coal Company, LLC (Delaware)
100%

ACI Terminal, LLC (Delaware) 100%

Ashland Terminal, Inc. (Delaware) 100%

International Energy Group, LLC (Delaware) 100%

ICG, LLC (Delaware) 100%

Arch Coal Group, LLC (Delaware) 100%

Arch Coal Operations LLC (Delaware) 56.8%

Arch Land LLC (Delaware) 1.4% ICG Beckley, LLC (Delaware) 100%

Arch Land LLC (Delaware) 41%

Hunter Ridge Holdings, Inc. (Delaware) 100%

Arch Coal Operations LLC (Delaware) 1%

Meadow Coal Holdings, LLC (Delaware) 100%

Prairie Holdings, Inc. (Delaware) 100%

Prairie Coal Company, LLC (Delaware) 100%

# Consent of Independent Registered Public Accounting Firm

We consent to the incorporation by reference in the Registration Statement (Form S-8 No. 333-214373) pertaining to the Arch Coal, Inc. Omnibus Incentive Plan of our reports dated February 23, 2018, with respect to the consolidated financial statements and schedule of Arch Coal, Inc. and subsidiaries, and the effectiveness of internal control over financial reporting of Arch Coal, Inc., included in this Annual Report (Form 10-K) for the year ended December 31, 2017.

/s/ Ernst & Young, LLP

St. Louis, Missouri February 23, 2018

# CONSENT OF WEIR INTERNATIONAL, INC.

We hereby consent to the reference to Weir International, Inc. in the Annual Report on Form 10-K of Arch Coal, Inc. for the year ended December 31, 2017.

We further wish to advise that Weir International, Inc. was not employed on a contingent basis and that at the time of preparation of our report, as well as at present, neither Weir International, Inc. nor any of its employees had, or now has, a substantial interest in Arch Coal, Inc. or any of its affiliates or subsidiaries.

Respectfully submitted,

By: /s/ Dennis N. Kostic

Name: Dennis N. Kostic
Title: President & CEO
Date: February 20, 2018

# **Power Of Attorney**

KNOW ALL PERSONS BY THESE PRESENTS: That each of the undersigned directors and/or officers of Arch Coal, Inc., a Delaware corporation ("Arch Coal"), hereby constitutes and appoints John W. Eaves, John T. Drexler and Robert G. Jones, and each of them, his or her true and lawful attorneys-infact and agents, with full power to act without the other, to sign Arch Coal's Annual Report on Form 10-K for the year ended December 31, 2017, to be filed with the Securities and Exchange Commission under the provisions of the Securities Exchange Act of 1934, as amended; to file such report and the exhibits thereto and any and all other documents in connection therewith, including without limitation, amendments thereto, with the Securities and Exchange Commission; and to do and perform any and all other acts and things requisite and necessary to be done in connection with the foregoing as fully as he or she might or could do in person, hereby ratifying and confirming all that said attorneys-in-fact and agents, or any of them, may lawfully do or cause to be done by virtue hereof.

DATED: February 23, 2018

/s/ James N. Chapman	
James N. Chapman	Chairman
/s/ Patrick J. Bartels, Jr.	
Patrick J. Bartels, Jr.	Director
/s/ John W. Eaves	
John W. Eaves	Director
/s/ Sherman Edmiston, III	_
Sherman Edmiston, III	Director
/s/ Patrick A. Kriegshauser	_
Patrick A. Kriegshauser	Director
/s/ Richard A. Navarre	
Richard A. Navarre	Director
/s/ Scott D. Vogel	_
Scott D. Vogel	Director

#### Certification

- I, John W. Eaves, certify that:
- 1. I have reviewed this annual report on Form 10-K of Arch Coal, Inc.;
- 2. Based on my knowledge, this report does not contain any untrue statement of a material fact or omit to state a material fact necessary to make the statements made, in light of the circumstances under which such statements were made, not misleading with respect to the period covered by this report;
- 3. Based on my knowledge, the financial statements, and other financial information included in this report, fairly present in all material respects the financial condition, results of operations and cash flows of the registrant as of, and for, the periods presented in this report;
- 4. The registrant's other certifying officer(s) and I are responsible for establishing and maintaining disclosure controls and procedures (as defined in Exchange Act Rules 13a-15(e) and 15d-15(e)) and internal control over financial reporting (as defined in Exchange Act Rules 13a-15(f) and 15d-15(f)) for the registrant and have:
  - (a) Designed such disclosure controls and procedures, or caused such disclosure controls and procedures to be designed under our supervision, to ensure that material information relating to the registrant, including its consolidated subsidiaries, is made known to us by others within those entities, particularly during the period in which this report is being prepared;
  - (b) Designed such internal control over financial reporting, or caused such internal control over financial reporting to be designed under our supervision, to provide reasonable assurance regarding the reliability of financial reporting and the preparation of financial statements for external purposes in accordance with generally accepted accounting principles;
  - (c) Evaluated the effectiveness of the registrant's disclosure controls and procedures and presented in this report our conclusions about the effectiveness of the disclosure controls and procedures, as of the end of the period covered by this report based on such evaluation; and
  - (d) Disclosed in this report any change in the registrant's internal control over financial reporting that occurred during the registrant's most recent fiscal quarter (the registrant's fourth fiscal quarter in the case of an annual report) that has materially affected, or is reasonably likely to materially affect, the registrant's internal control over financial reporting; and
- 5. The registrant's other certifying officer(s) and I have disclosed, based on our most recent evaluation of internal control over financial reporting, to the registrant's auditors and the audit committee of the registrant's board of directors (or persons performing the equivalent functions):
  - (e) All significant deficiencies and material weaknesses in the design or operation of internal control over financial reporting which are reasonably likely to adversely affect the registrant's ability to record, process, summarize and report financial information; and
  - (f) Any fraud, whether or not material, that involves management or other employees who have a significant role in the registrant's internal control over financial reporting.

/s/ John W. Eaves

John W. Eaves Chief Executive Officer, Director February 23, 2018

#### Certification

- I, John T. Drexler, certify that:
- 1. I have reviewed this annual report on Form 10-K of Arch Coal, Inc.;
- 2. Based on my knowledge, this report does not contain any untrue statement of a material fact or omit to state a material fact necessary to make the statements made, in light of the circumstances under which such statements were made, not misleading with respect to the period covered by this report;
- 3. Based on my knowledge, the financial statements, and other financial information included in this report, fairly present in all material respects the financial condition, results of operations and cash flows of the registrant as of, and for, the periods presented in this report;
- 4. The registrant's other certifying officer(s) and I are responsible for establishing and maintaining disclosure controls and procedures (as defined in Exchange Act Rules 13a-15(e) and 15d-15(e)) and internal control over financial reporting (as defined in Exchange Act Rules 13a-15(f) and 15d-15(f)) for the registrant and have:
  - (a) Designed such disclosure controls and procedures, or caused such disclosure controls and procedures to be designed under our supervision, to ensure that material information relating to the registrant, including its consolidated subsidiaries, is made known to us by others within those entities, particularly during the period in which this report is being prepared;
  - (b) Designed such internal control over financial reporting, or caused such internal control over financial reporting to be designed under our supervision, to provide reasonable assurance regarding the reliability of financial reporting and the preparation of financial statements for external purposes in accordance with generally accepted accounting principles;
  - (c) Evaluated the effectiveness of the registrant's disclosure controls and procedures and presented in this report our conclusions about the effectiveness of the disclosure controls and procedures, as of the end of the period covered by this report based on such evaluation; and
  - (d) Disclosed in this report any change in the registrant's internal control over financial reporting that occurred during the registrant's most recent fiscal quarter (the registrant's fourth fiscal quarter in the case of an annual report) that has materially affected, or is reasonably likely to materially affect, the registrant's internal control over financial reporting; and
- 5. The registrant's other certifying officer(s) and I have disclosed, based on our most recent evaluation of internal control over financial reporting, to the registrant's auditors and the audit committee of the registrant's board of directors (or persons performing the equivalent functions):
  - (a) All significant deficiencies and material weaknesses in the design or operation of internal control over financial reporting which are reasonably likely to adversely affect the registrant's ability to record, process, summarize and report financial information; and
  - (b) Any fraud, whether or not material, that involves management or other employees who have a significant role in the registrant's internal control over financial reporting.

/s/ John T. Drexler

John T. Drexler Senior Vice President and Chief Financial Officer February 23, 2018

# Certification of Chief Executive Officer of Arch Coal, Inc. Pursuant to 18.U.S.C. Section 1350, as Adopted Pursuant to Section 906 of the Sarbanes-Oxley Act of 2002

I, John W. Eaves, Chief Executive Officer of Arch Coal, Inc., certify, pursuant to 18 U.S.C. Section 1350, as adopted pursuant to Section 906 of the Sarbanes-Oxley Act of 2002, that:

- (1) the Annual Report on Form 10-K for the year ended December 31, 2017 (the "Periodic Report") which this statement accompanies fully complies with the requirements of Section 13(a) or 15(d) of the Securities Exchange Act of 1934 (15 U.S.C. 78m or 78o(d)); and
  - (2) information contained in the Periodic Report fairly presents, in all material respects, the financial condition and results of operations of Arch Coal, Inc.

/s/ John W. Eaves

John W. Eaves Chief Executive Officer, Director February 23, 2018

# Certification of Chief Financial Officer of Arch Coal, Inc. Pursuant to 18.U.S.C. Section 1350, as Adopted Pursuant to Section 906 of the Sarbanes-Oxley Act of 2002

- I, John T. Drexler, Senior Vice President and Chief Financial Officer of Arch Coal, Inc., certify, pursuant to 18 U.S.C. Section 1350, as adopted pursuant to Section 906 of the Sarbanes-Oxley Act of 2002, that:
- (1) the Annual Report on Form 10-K for the year ended December 31, 2017 (the "Periodic Report") which this statement accompanies fully complies with the requirements of Section 13(a) or 15(d) of the Securities Exchange Act of 1934 (15 U.S.C. 78m or 78o(d)); and
  - (2) information contained in the Periodic Report fairly presents, in all material respects, the financial condition and results of operations of Arch Coal, Inc.

/s/ John T. Drexler

John T. Drexler Senior Vice President and Chief Financial Officer February 23, 2018

# Mine Safety and Health Administration Safety Data

We believe that Arch Coal, Inc. ("Arch Coal") is one of the safest coal mining companies in the world. Safety is a core value at Arch Coal and at our subsidiary operations. We have in place a comprehensive safety program that includes extensive health & safety training for all employees, site inspections, emergency response preparedness, crisis communications training, incident investigation, regulatory compliance training and process auditing, as well as an open dialogue between all levels of employees. The goals of our processes are to eliminate exposure to hazards in the workplace, ensure that we comply with all mine safety regulations, and support regulatory and industry efforts to improve the health and safety of our employees along with the industry as a whole.

The operation of our mines is subject to regulation by the Federal Mine Safety and Health Administration (MSHA) under the Federal Mine Safety and Health Act of 1977 (Mine Act). MSHA inspects our mines on a regular basis and issues various citations, orders and violations when it believes a violation has occurred under the Mine Act. We present information below regarding certain mining safety and health violations, orders and citations, issued by MSHA and related assessments and legal actions and mine-related fatalities with respect to our coal mining operations. In evaluating the above information regarding mine safety and health, investors should take into account factors such as: (i) the number of citations and orders will vary depending on the size of a coal mine, (ii) the number of citations issued will vary from inspector to inspector and mine to mine, and (iii) citations and orders can be contested and appealed, and in that process are often reduced in severity and amount, and are sometimes dismissed or vacated.

The table below sets forth for the twelve months ended December 31, 2017 for each active MSHA identification number of Arch Coal and its subsidiaries, the total number of: (i) violations of mandatory health or safety standards that could significantly and substantially contribute to the cause and effect of a coal or other mine safety or health hazard under section 104 of the Mine Act for which the operator received a citation from MSHA; (ii) orders issued under section 104(b) of the Mine Act; (iii) citations and orders for unwarrantable failure of the mine operator to comply with mandatory health or safety standards under section 104(d) of the Mine Act; (iv) flagrant violations under section 110(b)(2) of the Mine Act; (v) imminent danger orders issued under section 107(a) of the Mine Act; (vi) proposed assessments from MHSA (regardless of whether Arch Coal has challenged or appealed the assessment); (vii) mining-related fatalities; (viii) notices from MSHA of a pattern of violations of mandatory health or safety standards that are of such nature as could have significantly and substantially contributed to the cause and effect of coal or other mine health or safety hazards under section 104(e) of the Mine Act; (ix) notices from MSHA regarding the potential to have a pattern of violations as referenced in (viii) above; and (x) pending legal actions before the Federal Mine Safety and Health Review Commission (as of December 31, 2017) involving such coal or other mine, as well as the aggregate number of legal actions instituted and the aggregate number of legal actions resolved during the reporting period.

Mine or Operating Name / MSHA Identification Number	Section 104 S&S Citations (#)	Section 104(b) Orders (#)	Section 104(d) Citations and Orders (#)	Section 110(b)(2) Violations (#)	Section 107(a) Orders (#)	Total Dollar Value of MSHA Assessments Proposed (in thousands) (\$)	Total Number of Mining Related Fatalities (#)	Received Notice of Pattern of Violations Under Section 104(e) (Yes/No)	Received Notice of Potential to Have Pattern of Violations Under Section 104(e) (Yes/No)	Legal Actions Initiated During Period (#)	Legal Actions Resolved During Period (#)	Legal Actions Pending as of Last Day of Period(1) (#)
					Active Oper	<u>rations</u>	1		1			
Vindex Wolf Den Run / 18-00790	_	_	_	_	_	0.1	_	No	No	_	_	_
Beckley Pocahontas Mine / 46-05252	96	_	5	_	_	407.1	_	No	No	13	5	0
Beckley Pocahontas Plant / 46-09216	4	_	_	_	_	1.2	_	No	No	_	_	_
Coal Mac Holden #22 Prep Plant / 46-05909	_	_	_	_	_	0.1	_	No	No	_	_	_
Coal Mac Ragland Loadout / 46-08563	_	_	_	_	_	0.1	_	No	No	_	_	_
Coal Mac Holden #22 Surface / 46-08984	2	_	_	_	_	2.9	_	No	No	_	_	_
Sentinel Mine / 46-04168	30	_	2	_	_	46.7	_	No	No	_	1	_
Sentinel Prep Plant / 46-08777	1	_	_	_	_	0.8	_	No	No	_	_	_
Mingo Logan Mountaineer II / 46-09029	65	1	_	_	_	218.0	_	No	No	12	11	5
Mingo Logan Cardinal Prep Plant / 46-09046	1	_	_	_	_	1.5	_	No	No	_	_	_
Mingo Logan Daniel Hollow / 46-09047	_			ı	_	_	_	No	No		_	_
Leer #1 Mine / 46-09192	63		_		_	167.4	_	No	No	7	9	4
Arch of Wyoming Elk Mountain / 48-01694	_		_	l	_	_	_	No	No		_	_
Black Thunder / 48-00977	2		_		_	6.7	_	No	No		_	_
Coal Creek / 48-01215	3		_		_	5.3	_	No	No		1	_
West Elk Mine / 05-03672	13		_		_	71.5	_	No	No		_	_
Viper Mine / 11-02664	20	_	_		_	36.7	_	No	No	_	_	_
Leer #1 Prep Plant / 46-09191	_		_		_	1.3	_	No	No		_	_
Wolf Run Mining – Sawmill Run Prep Plant / 46-05544	_	_	_		_	_	_	No	No		_	_
Vindex Dobbin Ridge Prep Plant / 04607837	1		_		_	0.3	_	No	No		_	_

(1) See table below for additional details regarding Legal Actions Pending as of December 31, 2017

Mine or Operating Name/MSHA Identification Number	Contests of Citations, Orders (as of December 31, 2017)	Contests of Proposed Penalties (as of December 31, 2017)	Complaints for Compensation (as of December 31, 2017)	Complaints of Discharge, Discrimination or Interference (as of December 31, 2017)		Appeals of Judges' Decisions or Orders (as of December 31, 2017)
Beckley Pocahontas Mine / 46-05252	3	7	_	_		_
Mingo Logan Mountaineer II / 46-09029	_	5	_	_	_	_
Leer #1 / 46-09192	_	4	_	_	_	_